



ISSN: 0270-5060 (Print) 2156-6941 (Online) Journal homepage: https://www.tandfonline.com/loi/tjfe20

Vulnerability and behavioral responses of South Chinese anuran tadpoles to native dragonfly (*Pantala flavescens*) naiads and introduced western mosquitofish (*Gambusia affinis*)

Xiao-Li Fan & Zhi-Hua Lin

To cite this article: Xiao-Li Fan & Zhi-Hua Lin (2017) Vulnerability and behavioral responses of South Chinese anuran tadpoles to native dragonfly (*Pantala flavescens*) naiads and introduced western mosquitofish (*Gambusia affinis*), Journal of Freshwater Ecology, 32:1, 529-539, DOI: 10.1080/02705060.2017.1354785

To link to this article: <u>https://doi.org/10.1080/02705060.2017.1354785</u>

© 2017 The Author(s). Published by Informa UK Limited, trading as Taylor & Francis Group

4	1	0	-
		Т	1
		Т	

6

Published online: 31 Jul 2017.

C	
L	
L	67
_	_

Submit your article to this journal 🕑

Article views: 484



🖸 View related articles 🗹



View Crossmark data 🗹



OPEN ACCESS
Check for updates

Vulnerability and behavioral responses of South Chinese anuran tadpoles to native dragonfly (*Pantala flavescens*) naiads and introduced western mosquitofish (*Gambusia affinis*)

Xiao-Li Fan and Zhi-Hua Lin

Department of Ecology and Biological Resources, College of Ecology, Lishui University, Zhejiang, P. R. China

ABSTRACT

Anti-predator behavior is an important fitness component in most animals. Alien predator species are a serious threat to amphibian populations. We studied the vulnerability and behavioral defenses of tadpoles of six Chinese anurans in response to the introduced, active foraging predator Gambusia affinis (western mosquitofish) and compared them with the responses to the native ambush predator Pantala flavescens (dragonfly and naiad stage) in laboratory experiments. The tadpoles were Bufo gargarizans, Duttaphrynus (formerly Bufo) melanostictus, Rana zhenhaiensis, Fejervarya multistriata, Microhyla onata, and Hoplobatrachus chinensis from Lishui, Zhejiang, South China. Our data showed that both native P. flavescens and introduced G. affinis could prey on the six tadpole species to different degrees and that the two toad tadpoles (B. gargarizans and D. melanostictus) were significantly less vulnerable to predation than the frog ones. The reduced vulnerability of toad tadpoles to predation may be attributed to their unpalatability and their continuous swimming ability, traits that are adaptive in more permanent habitats. Compared with the ambush predator P. flavescens, tadpoles reduced their activity level and used spatial avoidance measures when encountering G. affinis. Overall, our results suggest that some of the tadpoles in the study area are likely to recognize and respond to the predation threats of G. affinis.

ARTICLE HISTORY

Received 25 April 2017 Accepted 10 July 2017

KEYWORDS

Anuran; tadpole; predation risk; activity level; spatial avoidance

Introduction

Animals face varying degrees of predation risk in their natural habitats and predation is an important selective force acting on the behavior of prey species; therefore, behavior plays a decisive role in shaping the outcome of predator–prey interactions (Lima 1998; Ferrari et al. 2010; Nunes et al. 2013). Previous studies demonstrate that amphibian larvae have evolved a variety of behavioral defenses against predators, including reduction in activity level (Laurila et al. 1997; Smith et al. 2009, 2011; Carlson and Langkilde 2014), increased aggregation behavior (Sih et al. 2010; Casillas-Barragán et al. 2016), changes in diel activity patterns (Casillas-Barragán et al. 2016), and shifts in microhabitat use to minimize predation risk (Semlitsch and Gavasso 1992; Nicieza 2000; Pearl et al. 2003; Smith and Awan 2009). A decrease in activity level is one of the most common and effective behavioral anti-predator responses (Ferrari et al. 2010; Zhang et al. 2015). Smith et al. (2010) found that there was variation in behavioral responses (activity level) of *Rana clamitans* tadpoles from different sibships to a non-native predator *Gambusia affinis*. Spatial avoidance of predators also acts as an anti-predator defense mechanism by reducing the encounter rate with predators (Laurila et al. 1997; Nicieza 2000). However, the benefits in survival gained from these behavioral shifts often come at a cost to other components of fitness, which can reduce resource acquisition and alter growth, development, and life-history patterns (McCollum and Van Buskirk 1996). Therefore, there should be strong selection on prey to recognize dangerous predators, accurately determine predation risk, adjust anti-predator responses accordingly, and balance levels of defense and predation risk (McCoy 2007).

Alien predators are a threat to biodiversity worldwide (Webb and Joss 1997; Hamer et al. 2002; Gurevitch and Padilla 2004; Reynolds 2009; Hussain and Pandit 2012; Shulse et al. 2013). Amphibians are especially vulnerable to the introduction of new predators because they often have complex life cycles with aquatic eggs and larvae (Kats and Ferrer 2003; Vonesh 2005; Segev et al. 2009; Smith et al. 2013), which are consumed in large amounts by aquatic alien predators (G. affinis, Goodsell and Kats 1999; Gambusia holbrooki, Stanback 2010; Pomacea canaliculata, Karraker and Dudgeon 2014; P. clarkii, Polo-Cavia and Gomez-Mestre 2014). The western mosquitofish G. affinis (Poeciliidae), one of the 100 worst invasive species listed by the World Conservation Union, is native to the fresh waters of the eastern and southern United States (Lowe et al. 2000). Its widespread introduction can be attributed to its purported effectiveness in consuming larval mosquitoes (Pyke 2008). Previous studies have shown that G. affinis readily preys on amphibian eggs and larvae, both within (Walls et al. 2002; Baber and Babbitt 2003; Zeiber et al. 2008) and outside of its native range (Goodsell and Kats 1999; Komak and Crossland 2000; Segev et al. 2009; Shulse and Semlitsch 2014; Fan et al. 2016). G. affinis was introduced to China for mosquito control in 1927, and it now occurs throughout the southern water bodies of the Yangtze River (Li and Jie 2002). The introduction of G. affinis to China caused a serious threat to the diversity and population dynamics of amphibians, but unfortunately, empirical studies to examine the impacts of the mosquitofish on diversity of native anuran species in China have been scarce.

Naiads of the dragonfly *Pantala flavescens* (Fabricius) have been recognized as voracious native predators of anuran larvae and are widely abundant in lentic water bodies (Caldwell et al. 1980; Touchon and Wojdak 2014). The two predators have qualitatively different foraging styles. *P. flavescens* naiads are typical ambush predator invertebrates, resting at the bottom of the body of water or perching on the grass nearby, and directly ambushing the head and abdomen of prey with their piercing-sucking mouthpart after slowly approaching prey through the water column (Touchon and Wojdak 2014). Mosquitofish are usually actively swimming and foraging predators (Komak and Crossland 2000; Touchon and Wojdak 2014). Because of limited gape, mosquitofish often maim individual tadpoles by biting the tail fin; therefore, this species is considered a sublethal predator, but it can kill prey through multiple injuries (Walls et al. 2002; Shulse and Semlitsch 2014; Touchon and Wojdak 2014).

Lishui University (28°27'N, 119°53'E) is in Zhejiang, South China. There is an abundance of permanent ponds and temporary water bodies providing favorable breeding sites for a large number of amphibians, including toads *Bufo gargarizans* and *Duttaphrynus* (formerly *Bufo*) *melanostictus*, and frogs *Rana zhenhaiensis*, *Fejervarya multistriata*, *Microhyla onata*, and *Hoplobatrachus chinensis* (Fei et al. 2009). Tadpoles of these anurans are at a risk of predation from both native *P. flavescens* and alien *G. affinis*. Unfortunately, the ability of these tadpoles to detect and respond to the two predators is largely unknown; this information is important for understanding the extent to which native amphibian larvae are able to cope with this alien predator. Therefore, in this study, we performed a series of laboratory experiments to assess vulnerability, activity level, and spatial predator avoidance of six species of tadpoles under direct predation risk by free-ranging alien mosquitofish *G. affinis* and native dragonfly *P. flavescens* naiads. This study provides the simultaneous assessment of anti-predator behavior of six anuran larvae species in response to the native dragonfly *P. flavescens* naiads and the introduced mosquitofish *G. affinis*. Table 1. The time of collection, morphological characteristics, and experimental temperature of six tadpole species including *Bufo* gargarizans, *Duttaphrynus melanostictus*, *Rana zhenhaiensis*, *Microhyla ornate*, *Fejervaya multistriata*, and *Hoplobatrahus chinensis* in our experiments.

Species	Date of collection	Development stage (Gosner)	Total length (mm)	Experimental temperature (°C)
Bufo gararizans	23 December 2013	26.20 ± 0.03 (26.00-27.00)	13.20 ± 0.21 (11.86–14.55)	18
Rana zhenhaiensis	14 January 2014	(26.00-27.00) 26.70 ± 0.09	(11.86 - 14.55) 16.04 ± 0.14	18
Duttaphrynus melanostictus	14 March 2014	(26.00-27.00) 26.68 ± 0.07	(14.30–17.59) 16.23 + 0.09	28
		(26.00–27.00)	(15.21–18.54)	
Fejervaya multistriata	8 June 2014	26.08 ± 0.12 (26.00–27.00)	15.83 ± 0.07 (15.22–16.35)	28
Microhyla ornate	8 June 2014	26.56 ± 0.03	16.11 ± 0.12	28
Hoplobatrachus chinensis	21 May 2014	$egin{array}{c} (26.00-27.00) \ 26.72 \pm 0.05 \ (26.00-27.00) \end{array}$	(15.54–17.37) 16.88 ± 0.64 (16.42–18.95)	28

Note: Gosner stage and total length of the tadpoles are mean \pm SE, range given in parentheses.

Methods

Collection and maintenance of animals

The twining egg strings of *B. gargarizans* (simply called Bg) were collected from a permanent pond at Lishui University on 23 December 2013. The spherical egg masses of R. zhenhaiensis (Rz) were collected from a ditch on 14 January 2014. We also collected D. melanostictus (Dm) egg strings from the same pond on 14 March 2014, and obtained H. chinensis (Hc) egg masses from our Laboratory of Herpetology on 21 May 2014. The floating egg films of F. multistriata (Fm) and M. onata (Mo) were collected from several short-lived puddles on 8 June 2014. We collected three clutches of the six amphibians. The extended experimental period is due to differences in breeding phenology of the six anuran species. Clutches were brought back to our herpetological laboratory and kept individually in species-specific plastic containers ($700 \times 500 \times 400 \text{ mm}^3$) filled with aged tap water to a 200 mm depth, until tadpoles reached Gosner stage 26-27 (Gosner 1960). The development stages of tadpoles were determined using an anatomical microscope (Nikon XTS30). The tadpoles were fed with commercial bullfrog powder (Tianbang Special Aquatic Mixed Feed Co.) ad libitum every two days during the experiment. As the breeding date of our six anurans differed among species, total length, Gosner developmental stage, the dates of predation trials, and behavioral observations also varied (see Table 1). The temperature in the room was approximately 18 or 28 °C, according to the species-specific breeding season temperature, under a 12:12 light:dark cycle.

We dip-netted about 70 similar *P. flavescens* naiads from the same pond within the campus to be used as native predators. Meanwhile, female *G. affinis* with black embryo spots on both ventral sides (Deaton and Cureton 2011) were collected as introduced predators. All anuran species included in this study co-occur with both predators. Predators were housed in identical plastic containers $(700 \times 500 \times 400 \text{ mm}^3)$ in a climatic chamber. Several small stones provided a perching site for dragonflies, while floating aquatic plants provided a hiding site for mosquitofish. The predators were separated from tadpoles to avoid chemical or visual contact prior to the experiments. All predators were assigned randomly to test groups and starved for 24 h before the experiment.

Experimental design

Predation of dragonflies and mosquitofish on the tadpoles: Our experimental arrangement was a 2×6 factorial randomized block design with predators (levels: dragonfly and mosquitofish) and six kinds of anuran tadpoles (levels: *B. gargarizans, D. melanostictus, R. zhenhaiensis, F. multistriata, M. onata*, and *H. chinensis*) as the main factors. Every predator combination was replicated 11 times,

for a total of 132 experimental units. Each unit consisted of an opaque plastic container (180 \times 135 \times 65 mm³) filled with aged tap water to a 50 mm depth. We placed a dragonfly naiad or mosquitofish in a container with 10 tadpoles at 20:00, and counted the number of tadpoles remaining in the bowls of all treatments at 24 h to estimate survivorship. All docked-tail and dead tadpoles were regarded as predation events. Throughout the experiment, all containers were arranged on the floor to avoid slight temperature variation in the laboratory room. Throughout the experiment, laboratory conditions were maintained as in the pre-experiment phase.

Behavioral response of tadpoles to predators: At the beginning of the experiment, a single tadpole was randomly assigned to each circular plastic bowl with a 200 mm diameter and 50 mm water depth. After allowing the tadpoles to acclimate for 5 min, a predator (dragonfly naiad or mosquitofish) was placed into the container. We monitored each tadpole for 30 min using the instantaneous scan sampling method (Polo-Cavia and Gomez-Mestre 2014), recording the activity level, spatial vertical distribution, and horizontal distance from the free-roaming predator every 2 min (15 scans per tadpole in total). One observer measured activity state by counting the number of active tadpoles at the instant of observation. The tadpole was considered to be active when it was actively swimming (either slowly or with bursts of speed), feeding (even if not substantially altering position), or simply undulating its tail (without actively swimming) (Nunes et al. 2013). Tadpoles were considered to be preferring the upper part of the water column when located at 0-25 mm depth, and preferring the bottom when located below 25 mm in depth. The second observer photographed the predators from above using a digital camera (Sony DSC-T100), then the tadpoles' horizontal distance from the predators (from the base of the tadpole's tail-fin to the snout of the predator, ± 0.01 mm) was measured using ImageJ 1.44p software. A 20 mm long metal wire was placed at the bottom of every bowl to provide a size standard in photographs. All behavioral measurements were made between 08:00 and 12:00. The two observers, who sat quietly on both sides of the experiment containers from approximately 0.5 m away, did not appear to affect tadpole behavior (Nicieza 2000). Treatments were monitored in a random sequence within 45-55 min to prevent possible bias due to diel activity cycles (Nicieza 2000). At the end of each trial, we immediately replaced the tadpole, the water (with aged tap water), and the predator, then repeated the procedure. Fifteen replicates for each kind of predator, and all the tadpoles and predators were used only once. After the experiments, the surviving tadpoles were released back to the capture ponds, whereas the predators (dragonflies and mosquitofish) were frozen to death.

Data analysis

All statistical analyses were performed using Statistica 5.0 software. All variables were tested for normality and homogeneity using the Kolmogorov–Smirnov test and the *F*-max test, respectively. To analyze the interspecific differences in the vulnerability of tadpoles to the two predators, we performed a two-way ANOVA with treatment ('dragonfly naiads' vs. 'mosquitofish') as a betweensubject factor and the six anuran species as a within-subject factor, then Tukey's *post hoc* test with different predators or tadpoles species as factor. We performed the similar above statistical methods to compare the behavioral responses of the six tadpole species to the two predators. If the tadpoles were consumed by the predator during the behavior experiments, the data of those individuals were excluded from the analysis. All results were expressed as mean \pm SE, with $\alpha = 0.05$ considered statistically significant.

Results

Vulnerability

There were no significant differences in the survival rates of tadpoles paired with dragonfly naiads versus those paired with mosquitofish either at 24 h ($F_{1,131} = 0.53$, P = 0.468, Figure 1). However,

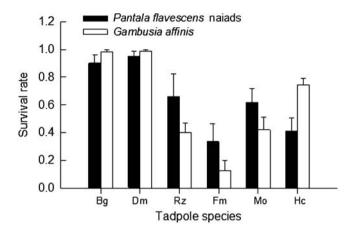


Figure 1. Survival rate (mean \pm SE) of the six tadpole species at 24 h coexisting with indigenous dragonfly *Pantala flavescens* naiads or introduced mosquitofish *Gambusia affinis*.

Note: Bg: Bufo gargarizans, Dm: Duttaphrynus melanostictus, Rz: Rana zhenhaiensis, Mo: Microhyla ornate, Fm: Fejervaya multistriata, Hc: Hoplobatrahus chinensis.

there were significant differences in the survival rates among the six anuran tadpoles at 24 h ($F_{5,131} = 20.23$, P < 0.001, Bg^{*a*}, Dm^{*a*}, Rz^{*b*}, Fm^{*c*}, Mo^{*b*}, Hc^{*b*}). Different superscripts indicate significant differences (a > b > c). The effect of the interaction between predators and anuran species on the survival rate of tadpoles was significant ($F_{5,131} = 4.62$, P < 0.001).

Behavioral response

Activity level: There were more active tadpoles in the presence of dragonfly naiads than in the presence of mosquitofish ($F_{1,160} = 49.92$, P < 0.001, Figure 2). The active state of the six tadpole species significantly differed ($F_{5,160} = 127.87$, P < 0.001, Bg^{ab} , Dm^a , Rz^b , Fm^c , Mo^c , Hc^b). The interaction between predators and tadpole species was significant ($F_{5,160} = 27.34$, P < 0.001).

Vertical spatial distribution: There were no significant effects of the presence of predators on the bottom distribution of tadpoles ($F_{1,160} = 1.26$, P = 0.264, Figure 3), but this distribution was significantly correlated with anuran species ($F_{5,160} = 53.89$, P < 0.001, Bg^d, Dm^{bc}, Rz^a, Fm^c, Mo^a, Hc^b).

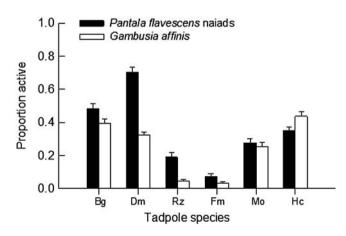


Figure 2. Percentage of six species tadpoles keeping active level in the presence of *Pantala flavescens* naiads or *Gambusia affinis* predators. Data are mean (\pm SE) of all observations taken at 2 min intervals over 30 min. Note: Bg: *Bufo gargarizans*, Dm: *Duttaphrynus melanostictus*, Rz: *Rana zhenhaiensis*, Mo: *Microhyla ornate*, Fm: *Fejervaya multistriata*, Hc: *Hoplobatrahus chinensis*.

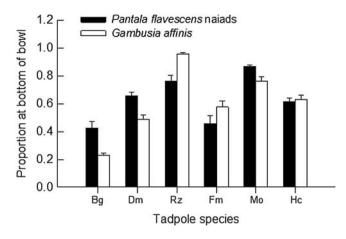


Figure 3. Proportion at the bottom of the bowls of six species tadpoles co-existing with *Pantala flavescens* or *Gambusia affinis* predators. Data are mean (\pm SE) of all observations taken at 2 min intervals over 30 min. Note: Bg: *Bufo gargarizans*, Dm: *Duttaphrynus melanostictus*, Rz: *Rana zhenhaiensis*, Mo: *Microhyla ornate*, Fm: *Fejervaya multistriata*, Hc: *Hoplobatra-hus chinensis*.

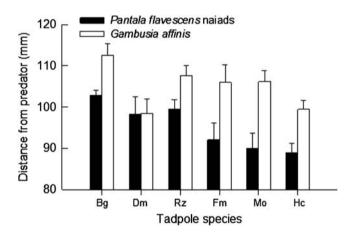


Figure 4. Mean (\pm SE) distance between the six tadpole species and the predators (*Pantala flavescens* naiads or *Gambusia affinis*). Note: Bg: *Bufo gargarizans*, Dm: *Duttaphrynus melanostictus*, Rz: *Rana zhenhaiensis*, Mo: *Microhyla ornate*, Fm: *Fejervaya multistriata*, Hc: *Hoplobatrahus chinensis*.

The interaction between predators and tadpole species significantly affected the distribution of tadpoles ($F_{5,160} = 9.62, P < 0.001$).

Horizontal distance from predators: The average horizontal distance between tadpole and dragonfly was significantly shorter than that between tadpole and mosquitofish ($F_{1,161} = 25.27$, P < 0.001, Figure 4). There were also significant differences in the horizontal distances between tadpole and predator among anuran species ($F_{5,161} = 3.76$, P < 0.003, Bg^{*a*}, Dm^{*ab*}, Rz^{*b*}, Fm^{*b*}, Mo^{*b*}, Hc^{*b*}). The interaction of predators and tadpoles species was not significant ($F_{5,161} = 1.21$, P = 0.308).

Discussion

In our survival rate trials, both native ambush predator *P. flavescens* and introduced active foraging predator *G. affinis* could prey on the six species of tadpoles within 24 h, so our results confirm that there really are predator–prey relationships among them as other studies have reported (Goodsell and Kats 1999; Komak and Crossland 2000; *Litoria aurea*, Pyke and White 2000). We also observed that the two predators took different predatory strategies when attacking the tadpoles. *P. flavescens*

often ate the head and mid-ventral region along with the internal organs of tadpoles, while *G. affinis* first consumed the tail-fin of tadpoles and then ate the remainder.

Although, there were no significant differences in the predation of G. affinis and P. flavescens to the six species of tadpoles. But to a certain degree, the survival rates of B. gargarizans and D. melanostictus tadpoles were significantly higher than R. zhenhaiensis, F. multistriata, M. onata, and H. chinensis tadpoles in the presence of mosquitofish and dragonflies. These results are likely attributed to multiple factors including identification capability, behavioral response of the tadpoles, and predation mode of the predators. The most likely reason may be related to the tadpoles' ability to recognize their predators. Some studies have shown that the tadpoles of many amphibian species can respond to the presence of chemical cues from local predators by reducing their activity levels or changing their space use as an adaptive anti-predator strategy (Ferrari et al. 2016; Hettyey et al. 2015). But there are actually several studies that show this is not the case and that native species do respond to non-native species. For example, Buttermore et al. (2011) found that the activity of wood frog (Lithobates sylvaticus) tadpoles was not affected by the presence of various cues from mosquitofish (G. affinis). They are unable to recognize cues from introduced predators because they may lack common evolutionary history with the introduced predator (Gomez-Mestre and Diaz-Paniagua 2011; Polo-Cavia and Gomez-Mestre 2014). Moreover, a number of studies have indicated a common lack of adaptive responses to alien predators as a major cause of decline in global amphibian populations (Gillespie 2001; Kats and Ferrer 2003; Cruz et al. 2008; Polo-Cavia and Gomez-Mestre 2014). A history of co-evolution between predator and prey is important for prey to respond adaptively to predation risk (Gomez-Mestre and Diaz-Paniagua 2011). If these tadpoles cannot effectively learn to recognize introduced predatory mosquitofish as a threat in a relatively short period of time, then the introduction of G. affinis poses a serious threat to our amphibian diversity. It seems that introduced mosquitofish may cause greater predation pressure on R. zhenhaiensis, F. multistriata, and M. onata tadpole populations, and could therefore be a greater danger to them than native dragonflies.

In addition, our results also showed that P. flavescens and G. affinis preyed on significantly fewer Bufonidae tadpoles than other tadpoles. We believe that there may be two possible reasons. First, D. melanostictus and B. gargarizans belong to the family Bufonidae. Some studies have shown that several species of Bufonidae produce noxious or toxic compounds (alarm substances) which cause unpalatability to deter native predators such as dragonflies (Laurila et al. 1997; Crossland and Alford 1998), Procambarus clarkii (Nunes et al. 2013), and P. canaliculata (Karraker and Dudgeon 2014), as well as invasive predators such as G. affinis (Komak and Crossland 2000). Unpalatability often is considered as an anti-predators defensive strategy for the tadpoles (Pearl et al. 2003). Gunzburger and Travis (2005) reviewed that tadpoles species that commonly breed with fish in the permanent ponds were more likely to be found unpalatable by fish predators and tend to have higher survival rates with fish predators than those amphibian species that rarely breed with fish, and species that usually breed in temporary ponds were palatable to fish. Karraker (2011) found that D. melanostictus larvae are known to be unpalatable to larvae of the native dragonfly P. flavescens and the invasive mosquitofish G. affinis in Hong Kong. Dragonflies consumed an average of 20% of B. gargarizans tadpoles, indicating that the tadpoles are somewhat palatable to the dragonfly. Second, the tadpoles of B. gargarizans, D. melanostictus, and H. chinensis were highly active when coexisting with the predators. We also found that the tadpoles of *B. gargarizans* and *D. melanostictus* were fond of continuous swimming in their natural persistent pond habitats (personal observation); therefore, this may be a response to having enough benefit from swimming rather than a direct response to the predator. The continuous swimming of tadpoles of the family Bufonidae aids in their escape from G. affinis, and may be part of social facilitation of anti-predator behavior (Crane et al. 2012). Previous research has shown that H. chinensis tadpoles are aggressive carnivores that often cannibalize larvae (Fan et al. 2014), which may explain why this species can keep high survivorship in the presence of predators. Other studies have shown that the interspecific differences in anti-predator behavior of tadpoles likely depend on the habitat preference of each species. Prey species that inhabit more permanent habitats tend to exhibit defensive

strategies that enable them to coexist with potential predators (Gómez and Kehr 2011). In opportunistic species that breed in highly variable and/or unpredictable environments, abiotic factors are more important for the population dynamics of tadpoles, and predator-induced responses affecting their external and internal plasticity will differ from those of other species, the tadpoles of which inhabit more-predictable environments (Gómez and Kehr 2011).

Several previous studies have documented a positive correlation between predation risk and prey activity level (Crane et al. 2012; Casillas-Barragán et al. 2016), thus a decrease in activity level is one of the most common and effective behavioral anti-predator responses (DeSantis et al. 2013). For example, larvae of the ringed salamander (*Ambystoma annulatum*) responded to chemical cues from dragonfly (Family: Libellulidae) nymphs with appropriate decreased activity in a predator-recognition experiment (Crane et al. 2012). Nunes et al (2013) demonstrated that tadpoles of *Alytes cisternasii, Discoglossus galganoi, Bufo bufo, Hyla meridionalis,* and *Pelodytes ibericus* had strong behavioral responses to dragonflies, specifically decreased activity. Spadefoot toad (*Sphaerotheca breviceps*) tadpoles were capable of innately recognizing waterborne chemical cues from native dragonflies, and thus, adaptively reduced their activity level (Petranka and Hayes 1998; Mogali et al. 2015). Some species of tadpoles show anti-predator behaviors such as reducing their activity in response to the presence of mosquitofish or mosquitofish cues (Lawler et al. 1999; Smith et al. 2007). In general, greatly reduced activity levels in the presence of the native predator were observed.

Our results suggest that the different foraging styles of dragonfly naiads and mosquitofish have significant effects on the activity level of tadpoles. More specifically, more tadpoles were active and kept a closer distance in the presence of *P. flavescens* than in the presence of *G. affinis*. The reason may be that ambush predator *P. flavescens* slowly closed in on the tadpoles, so it scarcely attracted attention, and therefore did not induce avoidance behavior. In contrast, the tadpoles usually kept in a low activity level and used spatial avoidance measures when they encountered the active swimming predator *G. affinis*. Low activity state makes prey less noticeable to visually oriented predators, then may decrease the probability that prey will inadvertently swim near a visually cryptic ambush predator such as a dragonfly naiad. For aquatic vertebrates, decreased activity has been reported as a common response to increased predation risk (Mirza et al. 2006), and it has been shown to increase the probability of tadpoles surviving encounters with dragonfly predators (Skelly 1994). This is also consistent with previous studies demonstrating that spatial avoidance of the predator was an instinctive response for prey (Laurila et al. 1997; Nicieza et al. 2006). For instance, tadpoles (*Crinia signifera* and *Limnodynastes tasmaniensis*) showed obvious predator avoidance behavior when *G. holbrooki* was introduced into the pond (Lane and Mahony 2002).

Both native *P. flavescens* and introduced *G. affinis* can prey on the six species of tadpoles studied, and the lower vulnerability of Bufonidae tadpoles might be attributed to their unpalatability and higher level of activity as compared to Ranidae tadpoles. All tadpoles employed spatial avoidance measures when encountering active foraging predator *G. affinis* but not when encountering ambush predator *P. flavescens*. Moreover, the tadpoles were less active in the presence of *G. affinis* than in the presence of *P. flavescens*. Thus, some of the tadpoles in the study area are likely to recognize and respond to predation threats of the introduced predator *G. affinis*.

Acknowledgments

Our experimental procedures complied with the current laws on animal welfare and research in China. We thank Wang Fanjing and Tang Xiaofen for collecting freshly laid clutches of *B. gargarizans*, *D. melanostictus*, *R. zhenhaiensis*, *F. multistriata*, *M. onata*, and *H. chinensis*. We also would like to thank Editage http://online.editage.cn/ for English language editing. This study was funded by grants from the National Natural Science Foundation of China (31500329), and the Key Research Projects of Lishui city (20151206, SH2017001).

Disclosure statement

No potential conflict of interest was reported by the authors.

Funding

National Natural Science Foundation of China [grant number 31500329]; Key Research Projects of Lishui city [grant number 20151206], [grant number SH2017001].

Notes on contributors

Xiao-Li Fan is a senior experimenter at Lishui University (China) with interest in the anti-predator behavior and ontogenetic biology of anuran larvae, and thermal physiology of amphibians.

Zhi-Hua Lin is a professor at Lishui University (China) with interest in the physiological ecology, evolutionary ecology, and conservation biology of amphibians.

References

- Baber MJ, Babbitt KJ. 2003. The relative impacts of native and introduced predatory fish on a temporary wetland tadpole assemblage. Oecologia. 136:289–295.
- Buttermore KF, Litkenhaus PN, Torpey DC, Smith GR, Rettig JE. 2011. Effects of mosquitofish (*Gambusia affinis*) cues on wood frog (*Lithobates sylvaticus*) tadpole activity. Acta Herpetol. 6:81–85.
- Caldwell JP, Thorp JH, Jervey TO. 1980. Predator-prey relationships among larval dragonflies, salamanders, and frogs. Oecologia. 46:285–289.
- Carlson BE, Langkilde T. 2014. Predation risk in tadpole populations shapes behavioural responses of prey but not strength of trait-mediated indirect interactions. Oikos. 123:1519–1527.
- Casillas-Barragán I, Costa-Pereira R, Peixoto PEC. 2016. Perceived predation risk decreases movement and increases aggregation of Amazon milk frog (Anura, Hylidae) tadpoles throughout ontogeny. Hydrobiologia. 765:1–8.
- Crane A, Mathis A, McGrane C. 2012. Socially facilitated antipredator behavior by ringed salamanders (*Ambystoma annulatum*). Behav Ecol Sociobiol. 66:811–817.
- Crossland MR, Alford RA. 1998. Evaluation of the toxicity of eggs, hatchlings and tadpoles of the introduced toad *Bufo marinus* (Anura: Bufonidae) to native Australian aquatic predators. Aust Ecol. 23:129–137.
- Cruz MJ, Segurado P, Sousa M, Rebelo R. 2008. Collapse of the amphibian community of the Paul do Boquilobo natural reserve (central Portugal) after the arrival of the exotic American crayfish *Procambarus clarkii*. Herpetol J. 18:197–204.
- Deaton R, Cureton JC II. 2011. Female masculinization and reproductive life history in the western mosquitofish (*Gambusia affinis*). Environ Biol Fish. 92:551–558.
- Desantis DL, Davis DR, Gabor CR. 2013. Chemically mediated predator avoidance in the barton springs salamander (*Eurycea sosorum*). Herpetologica. 69:291–297.
- Fan XL, Lin ZH, Li X, Wei Li, Ding GH. 2016. Effects of predation by invasive western mosquitofish (*Gambusia affinis*) on survival of eggs, embryos and tadpoles of *Pelophylax nigromaculatus* and *Duttaphrynus melanostictus* in South China. Asian Herpetol Res. 7:46–52.
- Fan XL, Lin ZH, Wei J. 2014. Effects of hydroperiod duration on developmental plasticity in tiger frog (Hoplobatrachus chinensis) tadpoles. Zool Res. 35:124–131.
- Fei L, Hu SQ, Ye CY, Huang YZ. 2009. Fauna sinica: amphibian. Vol. 3, Anura ranidae. Beijing: Science Press; p. 511– 517, 529–537, 995–1000, 904–910, 1310–1319, 1320–1328.
- Ferrari MCO, Brown GE, Bortolotti GR, Chivers DP. 2010. Linking predator risk and uncertainty to adaptive forgetting: a theoretical framework and empirical test using tadpoles. Proc R Soc B. 277:2205–2210.
- Ferrari MCO, Wisenden BD, Chivers DP. 2010. Chemical ecology of predator-prey interactions in aquatic ecosystems: a review and prospectus. Can J Zool. 88:698–724.
- Gillespie GR. 2001. The role of introduced trout in the decline of the spotted tree frog (*Litoria spenceri*) in South-eastern Australia. Biol Conserv. 100:187–198.
- Gómez VI, Kehr AI. 2011. Morphological and developmental responses of anuran larvae (*Physalaemus albonotatus*) to chemical cues from the predators *Moenkhausia dichoroura* (Characiformes: Characidae) and *Belostoma elongatum* (Hemiptera: Belostomatidae). Zool Stud. 50:203–210.
- Gomez-Mestre I, Diaz-Paniagua C. 2011. Invasive predatory crayfish do not trigger inducible defences in tadpoles. Proc Biol Sci. 278:3364–3370.
- Goodsell JA, Kats LB. 1999. Effect of introduced mosquitofish on pacific treefrogs and the role of alternative prey. Conserv Biol. 13:921–924.
- Gosner KL. 1960. A simplified table for staging anuran embryos and larvae with notes of identification. Herpetologica. 16:183–190.

- Gunzburger MS, Travis J. 2005. Critical literature review of the evidence for unpalatability of amphibian eggs and larvae. J Herpetol. 39:547–571.
- Gurevitch J, Padilla DK. 2004. Are invasive species a major cause of extinctions? Trends Ecol Evol. 19:470-474.
- Hamer AJ, Lane SJ, Mahony MJ. 2002. The role of introduced mosquitofish (*Gambusia holbrooki*) in excluding the native green and golden bell frog (*Litoria aurea*) from original habitats in south-eastern Australia. Oecologia. 132:445–452.
- Hettyey A, Tóth Z, Thonhauser KE, Frommen JG, Penn DJ, Buskirk JV. 2015. The relative importance of prey-borne and predator-borne chemical cues for inducible antipredator responses in tadpoles. Oecologia. 179:699–710.
- Hussain QA, Pandit AK. 2012. Global amphibian declines: a review. Int J Biodivers Conserv. 4:348–357.
- Karraker NE. 2011. Are toad tadpoles unpalatable: evidence from the behavior of a predatory dragonfly in South China. Amphibia Reptilia. 32:413–418.
- Karraker NE, Dudgeon D. 2014. Invasive apple snails (*Pomacea canaliculata*) are predators of amphibians in South China. Biol Invasions. 16:1785–1789.
- Kats LB, Ferrer RP. 2003. Alien predators and amphibian declines: review of two decades of science and the transition to conservation. Diversity Distrib. 9:99–110.
- Komak S, Crossland MR. 2000. An assessment of the introduced mosquitofish (Gambusia affinis holbrooki) as a predator of eggs, hatchlings and tadpoles of native and non-native anurans. Wildl Res. 27:185–189.
- Lane SJ, Mahony MJ. 2002. Larval anurans with synchronous and asynchronous development periods: contrasting responses to water reduction and predator presence. J Anim Ecol. 71:780–792.
- Laurila A, Kujasjlo J, Ranta E. 1997. Different antipredator behaviour in two anuran tadpoles: effects of predator diet. Behav Ecol Sociobiol. 40:329–336.
- Lawler SP, Dritz D, Strange T, Holyoak M. 1999. Effects of introduced mosquitofish and bullfrogs on the threatened California red-legged frog. Conserv Biol. 13:613–622.
- Li ZY, Jie Y. 2002. Invasive alien species in China. Beijing, China: China Forestry Publishing House; p. 88.
- Lima SL. 1998. Nonlethal effects in the ecology of predator-prey interactions-what are the ecological effects of antipredator decision-making. Bioscience. 48:25–34.
- Lowe S, Browne M, Boudjelas S, Poorter MD. 2000. 100 of the world's worst invasive alien species: a selection from the global invasive species database. Auckland: Hollands Printing; p. 9.
- McCollum SA, Van Buskirk J. 1996. Costs and benefits of a predator-induced polyphenism in the gray treefrog *Hyla chrysoscelis*. Evolution. 50:583–593.
- McCoy MW. 2007. Conspecific density determines the magnitude and character of predator-induced phenotype. Oecologia. 153:871–878.
- Mirza RS, Ferrari MCO, Kiesecker JM, Chivers DP. 2006. Responses of American toad tadpoles to predation cues: behavioural response thresholds, threat-sensitivity and acquired predation recognition. Behaviour. 143:877–889.
- Mogali SM, Shanbhag BA, Saidapur SK. 2015. Strong food odours mask predation risk and affect evocation of defence behaviours in the tadpoles of *Sphaerotheca breviceps*. J Ethol. 33:41–46.
- Nicieza AG. 2000. Interacting effects of predation risk and food availability on larval anuran behaviour and development. Oecologia. 123:497–505.
- Nicieza AG, Álvarez DA, Atienza EMS. 2006. Delayed effects of larval predation risk and food quality on anuran juvenile performance. J Evol Biol. 19:1092–1103.
- Nunes AL, Richter-Boix A, Laurila A, Rebelo R. 2013. Do anuran larvae respond behaviourally to chemical cues from an invasive crayfish predator? A community-wide study. Oecologia. 171:115–127.
- Pearl CA, Adams MJ, Schuytema GS, Nebeker AV. 2003. Behavioral responses of anuran larvae to chemical cues of native and introduced predators in the Pacific Northwestern United States. J Herpetol. 37:572–576.
- Petranka J, Hayes L. 1998. Chemically mediated avoidance of a predatory odonate (*Anax junius*) by American toad (*Bufo americanus*) and wood frog (*Rana sylvatica*) tadpoles. Behav Ecol Sociobiol. 42:263–271.
- Polo-Cavia N, Gomez-Mestre I. 2014. Learned recognition of introduced predators determines survival of tadpole prey. Funct Ecol. 28:432–439.
- Pyke GH. 2008. Plague minnow or mosquitofish? A review of the biology and impacts of introduced Gambusia species. Annu Rev Ecol Evol Syst. 39:171–191.
- Pyke GH, White AW. 2000. Factors influencing predation on eggs and tadpoles of the endangered green and golden bell frog (*Litoria aurea*) by the introduced Plague Minnow (*Gambusia holbrooki*). Aust Zool. 31:496–505.
- Reynolds SJ. 2009. Impact of the introduced poeciliid *Gambusia holbrooki* on amphibians in southwestern Australia. Copeia. 2009:296–302.
- Segev O, Mangel M, Blaustein L. 2009. Deleterious effects by mosquitofish (Gambusia affinis) on the endangered fire salamander (Salamandra infraimmaculata). Anim Conserv. 12:29–37.
- Semlitsch RD, Gavasso S. 1992. Behavioural responses of *Bufo bufo* and *Bufo calamita* tadpoles to chemical cues of vertebrate and invertebrate predators. Ethol Ecol Evol. 4:165–173.
- Shulse CD, Semlitsch RD. 2014. Western mosquitofish (Gambusia affinis) bolster the prevalence and severity of tadpole tail injuries in experimental wetlands. Hydrobiologia. 723:131–144.

- Shulse CD, Semlitsch RD, Trauth KM. 2013. Mosquitofish dominate amphibian and invertebrate community development in experimental wetlands. J Appl Ecol. 50:1244–1256.
- Sih A, Bolnick DI, Luttbeg B, Orrock JL, Peacor SD, Pintor LM, Preisser E, Rehage JS, Vonesh JR. 2010. Predator-prey naiveté, antipredator behavior, and the ecology of predator invasions. Oikos. 119:610–621.
- Skelly DK. 1994. Activity level and the susceptibility of anuran larvae to predation. Anim Behav. 47:464–468.
- Smith GR, Awan AR. 2009. The roles of predator identity and group size in the antipredator responses of American toad (*Bufo americanus*) and bullfrog (*Rana catesbeiana*) tadpoles. Behaviour. 146:225–243.
- Smith GR, Boyd A, Dayer CB, Ogle ME, Terlecky AJ. 2009. Responses of grey treefrog and American toad tadpoles to the presence of cues from multiple predators. Herpetol J. 19:79–83.
- Smith GR, Boyd A, Dayer CB, Ogle ME, Terlecky AJ, Dibble CJ. 2010. Effects of sibship and the presence of multiple predators on the behavior of green frog (*Rana clamitans*) tadpoles. Ethology. 116:217–225.
- Smith GR, Boyd A, Dayer CB, Winter KE. 2007. Behavioral responses of American toad and bullfrog tadpoles to the presence of cues from the invasive fish, *Gambusia affinis*. Biol Invasions. 58:743–748.
- Smith GR, Dibble CJ, Terlecky AJ, Dayer CB, Burner AB, Ogle ME. 2013. Effects of invasive western mosquitofish and ammonium nitrate on green frog tadpoles. Copeia. 2013:248–253.
- Smith GR, Terlecky AJ, Dayer CB, Boyd A, Ogle ME, Dibble CJ. 2011. Effects of mosquitofish and ammonium nitrate on activity of green frog (*Lithobates clamitans*) tadpoles: a mesocosm experiment. J Freshw Ecol. 26:59–63.
- Stanback M. 2010. Gambusia holbrooki predation on Pseudacris feriarum tadpoles. Herpetol Conserv Biol. 5:486-489.
- Touchon JC, Wojdak JM. 2014. Plastic hatching timing by red-eyed treefrog embryos interacts with larval predator identity and sublethal predation to affect prey morphology but not performance. PLoS ONE. 9:e100623.
- Vonesh JR. 2005. Egg predation and predator-induced hatching plasticity in the African reed frog, *Hyperolius spinigularis*. Oikos. 110:241–252.
- Walls SC, Taylor DG, Wilson CM. 2002. Interspecific differences in susceptibility to competition and predation in a species-pair of larval amphibians. Herpetologica. 58:104–118.
- Webb C, Joss J. 1997. Does predation by the fish *Gambusia holbrooki* (Atheriniformes: Poeciliidae) contribute to declining frog populations? Australian Zool. 30:316–324.
- Zeiber RA, Sutton TM, Fisher BE. 2008. Western mosquitofish predation on native amphibian eggs and larvae. J Freshw Ecol. 23:663–671.
- Zhang F, Zhao J, Zhang Y, Messenger K, Wang Y. 2015. Antipredator behavioral responses of native and exotic tadpoles to novel predator. Asian Herpetol Res. 6:51–58.