



# Acta Agriculturae Scandinavica, Section B — Soil & Plant Science



the officer passed of the back translation of agreement assesses (but) Taylor & Francis type interesting

ISSN: 0906-4710 (Print) 1651-1913 (Online) Journal homepage: https://www.tandfonline.com/loi/sagb20

# Growth and development of *Cirsium arvense* in relation to herbicide dose, timing of herbicide application and crop presence

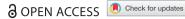
Varwi Jacob Tavaziva, Theo Verwijst & Anneli Lundkvist

**To cite this article:** Varwi Jacob Tavaziva, Theo Verwijst & Anneli Lundkvist (2019) Growth and development of *Cirsium arvense* in relation to herbicide dose, timing of herbicide application and crop presence, Acta Agriculturae Scandinavica, Section B — Soil & Plant Science, 69:3, 189-198, DOI: 10.1080/09064710.2018.1526964

To link to this article: <a href="https://doi.org/10.1080/09064710.2018.1526964">https://doi.org/10.1080/09064710.2018.1526964</a>

© 2018 The Author(s). Published by Informa UK Limited, trading as Taylor & Francis Group	Published online: 30 Sep 2018.
Submit your article to this journal 🗹	Article views: 945
View related articles 🗹	View Crossmark data 🗹
Citing articles: 2 View citing articles	







# Growth and development of *Cirsium arvense* in relation to herbicide dose, timing of herbicide application and crop presence

Varwi Jacob Tavaziva, Theo Verwijst and Anneli Lundkvist

Department of Crop Production Ecology, Swedish University of Agricultural Sciences, Uppsala, Sweden

#### **ABSTRACT**

The aim of this study is to assess control effects of 2-methyl-4-chlorophenoxyacetic acid (MCPA) dosage, application timing and crop presence on the weed Cirsium arvense. Swedish farmers are recommended to control C. arvense chemically when most shoots are 10-20 cm tall, and mechanically at the compensation point (CP). Recent studies have shown that the CP occurs before shoots reach the three-leaf stage. We hypothesised that (i) herbicide application near the three-leaf stage gives the strongest control, (ii) crop presence increases herbicide effects, and (iii) a 50% herbicide dose gives the same effect as 100%. Treatments of the pot experiment consisted of MCPA 750; 0%, 50% and 100% of the recommended dose applied at leaf stages 3-8, with and without barley. The strongest control was obtained at four leaves and a maximum shoot height of 13 cm, using the recommended dose and with spring barley. In a field population, a maximum shoot height of 13 cm corresponded to a medium height of 6 cm. The 50% dose gave poorer control. Spraying with the recommended dose at the four-leaf stage reduced the development of C. arvense most effectively. Based on this, we recommend that herbicide spraying should be performed at earlier leaf stages/median heights than previously recommended.

#### **ARTICLE HISTORY**

Received 19 March 2018 Accepted 17 September 2018

#### **KEYWORDS**

Biomass production; Canada thistle; MCPA; phenology; spring barley; weed control

#### Introduction

Cirsium arvense is a troublesome and persistent perennial weed in the temperate regions of the world (Donald 1994; Fogelfors & Lundkvist 2008; Brandsæter et al. 2010). The species spreads by seeds and by vertical and horizontal roots, giving rise to aerial shoots (Bakker 1960; Moore 1975; Nadeau & Van den Born 1989; Verwijst et al. 2017). By its extensive and fastgrowing root system, C. arvense competes successfully with other plant species in extracting water and nutrients (Donald 1994). In agricultural systems, C. arvense reduces yields in both annual and forage crops significantly (Moore 1975).

Due to its economic impact on crop production, the need to control C. arvense effectively is therefore strong (Tiley 2010). Since the introduction of herbicides, chemical control has been the major tool for control of C. arvense (Håkansson 2003). Phenoxy herbicides like 2methyl-4-chlorophenoxyacetic acid (MCPA) are widely used in cereals and grassland, giving an immediate rapid but limited long-term effect on C. arvense (Thind 1975). However, environmental and societal considerations have been raised regarding the use of herbicides and other pesticides during the last decades (Tilman et al. 2002; Kudsk & Streibig 2003). In 2009, an EU directive was implemented which promotes the more efficient use of herbicides coupled with mechanical and cultural control, i.e. integrated pest management (Anonymous 2009). Since then, the interest in using reduced herbicide doses and non-chemical control methods has increased. Special attention has been paid to organic farming where cultural and mechanical control methods are used to suppress C. arvense and other troublesome weeds, thereby favouring the competitive ability of the crop (Melander et al. 2005; Graglia et al. 2006).

In early development stages, C. arvense is rather susceptible to shading and competition for light from neighbouring plants in crop stands (Tiley 2010). The C. arvense plants produce fewer shoots with less flowers as compared to plants growing in an unshaded environment (Bakker 1960). Well-established and fast-growing cereal crops may, therefore, suppress the growth and development of C. arvense substantially. By combining management practices such as competitive crops and soil cultivation with reduced herbicide rates, the odds of successful weed control increases (Boström & Fogelfors 1999; Zhang et al. 2000). In a study of long-term effects of different herbicide application strategies, Boström and Fogelfors (2002) demonstrated the potential of reducing herbicide doses against annual weeds without lowering yields in spring-sown cereals. Salonen (1992) showed that a reduction of MCPA/mecoprop and MCPA/fluroxypyr mixtures to half of the recommended dose gave effective control of annual weeds in spring cereals. However, Fogelfors and Lundkvist (2008) demonstrated that reduced doses of MCPA in comparison to recommended dose may significantly increase the aboveground weight of the perennial weed species C. arvense and Sonchus arvensis L.

To obtain strong control effects, direct weed control measures should be performed when C. arvense is most susceptible to them. Usually, perennial weeds are considered to be most sensitive to spraying between budding and flowering stages, i.e. the peak period of carbohydrate transfer downwards and metabolic activity in the roots (Wiese & Rea 1962; Hodgson 1970, 1973, Chodova & Mikulka 1986). Tworkoski (1992), however, speculated that spraying would be most efficient at the elongation stage since more photoassimilates in C. arvense were moved to roots at this stage compared with bud and flowering stages. In Sweden, spraying with MCPA is recommended when the majority of the C. arvense shoots have reached a height of 10-20 cm (Widén & Johansson 2015, 2016; Jordbruksverket 2017a, 2017b) with adequate foliage present, but before flowering (Anonymous 2017a). However, as foliage-applied herbicides need to be absorbed by leaves, and the relation between leaf area and shoot height can be affected by factors such as ecotype and crop competition; leaf area, as reflected by leaf number, might be a more direct indicator than shoot height. Leaf number also is used as a diagnostic tool to determine the timing of mechanical control of C. arvense (Dock Gustavsson 1997; Håkansson 2003; Verwijst et al. 2018). When C. arvense has reached its minimum weight of the below-ground structure (compensation point, CP) in the spring, it is considered to be most vulnerable for a disturbance. Earlier experiments have indicated that CP coincided with an average of 8-10 leaves per shoot (Dock Gustavsson 1997). However, recent studies have shown that CP seems to occur before the three-leaf stage is reached (Verwijst et al. 2018). This indicates that mechanical control should be performed at earlier phenological stages than previously recommended to prevent assimilation of carbohydrates which eventually may be used for regeneration. For the same reason, C. arvense may also be most sensitive for chemical weed control at early leaf stages, provided that the leaf area is sufficiently large to warrant absorption of the herbicide.

The aim of this study was to assess the effects of timing of herbicide application, herbicide dose and crop presence on growth and development of C. arvense. The effect of a control method is strongly dependent on targeting C. arvense at its most vulnerable developmental stage. This is assumed to be at the CP which occurs just before the three-leaf stage in C. arvense (Verwijst et al. 2018). We, therefore, hypothesise that herbicide application close to a stage of three leaves gives the strongest control effect on C. arvense. Since C. arvense is susceptible to competition for light at early developmental stages, we expect that the presence of a crop will increase the control effect from the herbicide treatments. We also hypothesise that a reduced herbicide dose gives the same control effect as the recommended dose.

### **Material and methods**

#### **Experiment**

During June-September 2014, a pot experiment was conducted outdoors in a net enclosure at Ultuna close to Uppsala, Sweden (59°48′N, 17°39′E) to assess effects of herbicide dose, the timing of herbicide application and presence of a crop. In June, mean temperature and accumulated radiation were lower while accumulated precipitation was higher compared with the period 1960-1990, while the opposite weather conditions occurred during July-September (Table 1). The pots (experimental units) had a volume of 0.012 m<sup>3</sup> and a surface area of 0.064 m<sup>2</sup>. They were filled with soil and irrigated just before planting. The soil consisted of 85% moderately composed peat, 15% sand, total N content of 0.057 kg m<sup>-3</sup>, and NPK proportion of 2:1:2 (Hasselfors Garden AB, Sweden).

#### Plant material

The plant material used was *C. arvense* and spring barley (Hordeum vulgare L. var. SW Waldemar). Root material of C. arvense was harvested from a plant bank kept at

Table 1. Mean monthly values of air temperature, radiation and precipitation at the experimental site in June-August 2014, compared with average climate for the period 1960–1990 (Anonymous, 2017b).

	Mean temperature (°C)		Radiation $(\sum MJ m^{-2})$		Precipitation $(\sum mm)$	
	2014	Average 1960–1990	2014	Average 1960–1990	2014	Average 1960–1990
June	13.6	15.0	550.8	619.6	71.2	45.5
July	20.0	16.3	665.8	571.2	24.0	71.8
August	16.7	15.1	457.4	441.9	93.0	69.9
September	12.0	10.8	314.8	259.1	54.4	56.3

Ultuna. The plant bank was established in 2008, when C. arvense roots were collected from an organically managed field near Uppsala. From October until June each year, the plant bank was stored in pots with a soil volume of 0.012 m<sup>3</sup> in a dark cold store at a temperature of +2°C to +4°C and grown over summers in outdoor conditions in the same pots, fertilised with 70 kg N ha<sup>-1</sup> vear<sup>-1</sup> and regularly irrigated.

One day before planting (19 June), C. arvense roots were harvested from the plant bank. The root material was washed and roots with a diameter of approximately 3-5 mm were cut into pieces, each with a fresh weight of 2.4 g. Root pieces with at least two viable buds were selected.

#### **Experimental design**

In the experiment, a randomised block design with five blocks was used. The experimental factors were herbicide treatment (control, 50%, and 100% of recommended dose), the timing of herbicide application and crop presence (with and without spring barley). The timing of herbicide spraying followed six phenological development stages of C. arvense (3-8 leaves).

In advance, it was randomly determined which experimental units should be (i) planted with spring barley, and (ii) sprayed at what phenological stage. At each herbicide treatment, corresponding control treatments were harvested to assess growth and development of C. arvense. As controls at final harvest, another 10 units (5 units with C. arvense and 5 units with C. arvense + spring barley) were included in the experiment. In total, the trial consisted of 190 experimental units (5 blocks × 2 levels of competition × 3 levels of herbicide treatment × 6 leaf stages, and 10 control units at final harvest).

#### Planting and fertilisation

On 20 June, one root fragment per pot was planted in each of the pots at a depth of about 5 cm. In half of the experimental units, spring barley was sown when the first shoot of C. arvense per experimental unit had emerged. Planting depth was 3 cm and the seeding rate was 400 seeds m<sup>-2</sup>, i.e. 25 seeds pot<sup>-1</sup>. The mixed stands (C. arvense + spring barley) were separated from the pure stands (C. arvense) to avoid effects of shading. The pots were irrigated after planting and the soil was kept moist during the whole growing season.

On 30 June, the pots were fertilised with Blomstra (Cederroth International AB, Sweden) at an application rate of 60 kg N ha<sup>-1</sup>. Three to four weeks after planting, C. arvense was attacked by aphids (Aphidoidea spp.) and therefore sprayed with the insecticide imidacloprid (Provado Calypso Insektsspray, Bayer Garden, Sweden).

#### Herbicide application

During 16 June to 14 July, the herbicide treatments were performed indoors at Ultuna in a closed ventilated spray chamber set to resemble field spray treatments (Kristensen 1992). Spraying was done with a moving boom equipped with two hydraulic nozzles (Hardi ISO F-110, 025 Standard Flat Fan nozzles). The spray boom speed was set to 6.0 km h<sup>-1</sup> and spray pressure to 300 kPa which gave a spray volume of 140 L ha<sup>-1</sup>. The distance between the nozzles and the top of plants was adjusted to 50 cm.

The plants were sprayed with MCPA in the commercial formulation MCPA 750 [750 g active ingredient (a.i.) L<sup>-1</sup>, NuFarm, Australia]. Herbicide solutions were prepared in deionised water to 750 g a.i. ha<sup>-1</sup> (100% of recommended dose) and 375 g a.i. ha<sup>-1</sup> (50% of the recommended dose). Before and after each herbicide treatment, nozzle spray rate was controlled by spraying distilled water on containers placed in the spray chamber. The amount of water was measured and spray volume was calculated.

Herbicide spraying was performed with respect to the phenology of C. arvense. Leaf number of the largest shoot in each bucket was recorded daily. When the largest shoot had reached the predetermined phenological stage, i.e. when the last developed leaf was 5 cm or longer and unfolded, spraying was performed. Herbicide treatments were done on 16, 20, 24, 29 June, and 4 July at phenology 3-7 leaves, respectively. Herbicide treatment at the eight-leaf stage was performed on 8 July in pots with C. arvense, and on 14 July in pots with C. arvense + spring barley. The difference in treatment time at the eight-leaf stage of C. arvense was due to a delay in its phenological development, which became visible at that stage, and likely caused by crop presence.

Following spraying, treated plants were kept indoors at +20°C to ensure translocation of the herbicide into the plants. After 5-6 h, they were returned outside to the net enclosure.

#### **Harvests**

Harvest of controls at spraying. When herbicide treatments had been performed, the corresponding control treatments were harvested. The first harvest was done when spraying was performed at the three-leaf stage of C. arvense. In each of the harvested pots, the height of the largest shoot was measured and the phenological stage of each C. arvense shoot was recorded. The C. arvense plants were partitioned into above-ground parts (leaves and stems) and below-ground parts [below-ground shoots, old root (originally planted root fragment), new roots and fine roots]. The samples were dried at 105°C for 24 hours and weighed. No measurements were performed on spring barley. The same procedure was used for harvests at phenological stages of 4-8 leaves.

Total plant weight per experimental unit was calculated by adding the weights of above-ground and below-ground parts. Average phenological stage per experimental unit was calculated by adding the phenological stage for each shoot and dividing by the number of shoots.

Final harvest. On 11 September, all herbicide treated experimental units and the additional control units were harvested following the procedure described above.

#### Shoot height measurements

To estimate relationships between median maximum shoot heights, C. arvense shoots were measured at the beginning of June 2017 in a field experiment near Uppsala, Sweden. The experiment was sown with spring barley and contained naturally occurring C. arvense populations. In each of the 24 experimental plots, shoot heights were measured within an area of 20 m<sup>2</sup>. For further information on this experiment, see Tavaziva (2017).

Table 2. ANOVA results, showing the effects of crop presence, spraying, dose, phenology, dose × phenology and dose ×  $crop \times phenology on below-ground weight (g plant<sup>-1</sup>), total$ weight (g plant<sup>-1</sup>), maximum shoot height (cm), average shoot height (cm) and average phenology (no leaves shoot<sup>-1</sup>) of C. arvense at harvest.

Dependent variable	Experimental factor (level)	d.f.	P*
Below-ground	Crop (yes, no)	1	<.0001
weight	Spraying (yes, no)	1	.6755
(g plant <sup>-1</sup> )	Dose (50%, 100%)	1	.0032
	Phenology (3-8 leaves)	5	.0702
	Dose × phenology	5	.2992
	Dose $\times$ crop $\times$ phenology	12	.0248
Total weight	Crop (yes, no)	1	<.0001
(g plant <sup>-1</sup> )	Spraying (yes, no)	1	.0515
	Dose (50%, 100%)	1	.0020
	Phenology (3-8 leaves)	5	.0125
	Dose × phenology	5	.6011
	Dose $\times$ crop $\times$ phenology	12	.0559
Maximum shoot	Crop (yes, no)	1	.0290
height	Spraying (yes, no)	1	<.0001
(cm)	Dose (50%, 100%)	1	.0002
	Phenology (3-8 leaves)	5	<.0001
	Dose × phenology	5	.0711
	Dose $\times$ crop $\times$ phenology	12	.6124
Average	Crop(yes, no)	1	.2892
phenology	Spraying (yes, no)	1	.0994
(no leaves shoot <sup>-1</sup> )	Dose (50%, 100%)	1	.0003
	Phenology (3-8 leaves)	5	.3150
	Dose × phenology	5	.7982
	Dose $\times$ crop $\times$ phenology	12	.3007

Note: d.f.: numerator degrees of freedom.

#### Statistical analyses

### Biomass, shoot height and phenology

To make the variance homogenous, below-ground weight, total weight, maximum shoot height and average phenology of C. arvense were square-root transformed prior to the analysis of variance.

The effects of treatments on below-ground weight, total weight, maximum shoot height and average phenology of C. arvense at harvest were evaluated by using a mixed model with fixed effects of block, crop (yes/no), spraying (yes/no), herbicide dose (50% and 100% of recommended dose), phenology at spraying (3-8 leaf stages) and their interactions. Differences in the least square means were tested using the Lsmestimate function (SAS Institute 2011).

The combined effects of the crop, herbicide dose and phenology on below-ground weight, total weight, maximum shoot height and average phenology of C. arvense at harvest were evaluated by using a linear model containing fixed effects of treatment (crop, dose and phenology combined) and block. The analysis was performed for the four treatment combinations: (i) 100% dose with a crop, (ii) 100% dose without a crop, (iii) 50% dose with a crop and (iv) 50% dose without a crop. The Dunnet-Hsu test was used to do a pairwise comparison between the control and each of the phenological stages (3–8 leaf stages) (SAS Institute 2011).

The effects of crop and herbicide dose on changes in below-ground weight, total weight, maximum shoot height, and average phenology over time (between spraying and harvest) were assessed by linear models containing fixed effects of comparison (1: dependent variable at spraying, 2: dependent variable at harvest), phenology (3–8 leaf stages), block and the interaction comparison  $\times$ phenology. The analyses were performed for the treatment combinations: (i) 100% dose with a crop, (ii) 100% dose without a crop, (iii) 50% dose with a crop and (iv) 50% dose without a crop. Tukey's test was used to do a pairwise comparison among the phenological stages.

Models were fitted using the MIXED and general linear models procedures of the SAS System (SAS Institute 2011). Linear regression analysis was used to establish relations between median and maximum shoot heights (Dell Inc. 2015).

#### Results

#### **Below-ground biomass**

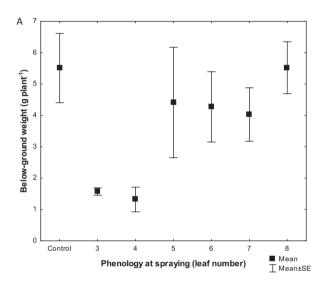
#### Below-ground biomass at harvest

The below-ground weight of *C. arvense* at harvest was significantly affected by crop, dose and the interaction  $dose \times crop \times phenology$  (Table 2). The presence of

<sup>\*</sup>P: probability value for type 3 tests of fixed effects.

spring barley reduced below-ground biomass from 27.6 g plant<sup>-1</sup> to 4.6 g plant<sup>-1</sup>, the reducing effect being larger at a later phenology (leaf stages 5-8). No significant differences in below-ground biomass were observed between control plants (14.0 g plant<sup>-1</sup>) and plants sprayed with herbicide doses 50% (14.9 g plant<sup>-1</sup>) and 100% (11.9 g plant<sup>-1</sup>), respectively. However, the difference in below-ground biomass between the 50% dose and 100% dose was significant.

When evaluating the effects of crop (with or without spring barley) and herbicide dose (50% or 100% of recommended dose) sprayed at different developmental stages of C. arvense, i.e. the interaction dose  $\times$  crop  $\times$ phenology, significant effects on below-ground weight



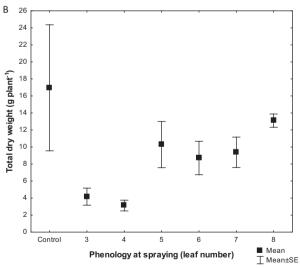


Figure 1. Cirsium arvense (q plant<sup>-1</sup>) (mean  $\pm$  SE) on raw data (A) below-ground dry weight, and (B) total dry weight at harvest (■) grouped by phenology at spraying and categorised by herbicide dose (100% with spring barley). Control was used to do a pairwise comparison with each of the phenological stages of 3-8 leaves at harvest.

were obtained when C. arvense grew with spring barley and was sprayed with full dose (100%) at three- and four-leaf stages (Figure 1(A)). Compared with the control (5.5 g plant<sup>-1</sup>), below-ground weight was reduced to 1.5 g plant<sup>-1</sup> (three-leaf stage) and 1.3 g plant<sup>-1</sup> (four-leaf stage), respectively. No significant effects were observed on below-ground weight in the other treatment combinations: 100% dose + no crop: 50% dose + crop, and 50% dose + no crop.

#### Below-ground biomass at spraying and at harvest

When assessing biomass growth over time (between spraying and harvest) for each phenological stage, no significant increase in biomass was found when C. arvense grew with spring barley and was treated with 100% dose (Figure 1(A)). Similar results were observed when C. arvense was treated with 50% dose and grew with spring barley. Lowest below-ground weight at harvest (2.2 g plant<sup>-1</sup>) was found when the plants were treated at the three-leaf stage. In the two other treatment combinations (100% dose + no crop. and 50% + no crop), below-ground weight increased significantly over time for all phenological stages. At harvest, below-ground weight was on average 21.7- $37.5 \, \text{g plant}^{-1}$ .

#### **Total plant biomass**

#### Total plant biomass at harvest

Total plant weight of C. arvense at harvest was significantly affected by crop, dose and phenology (Table 2). The presence of spring barley significantly reduced plant biomass to 11.8 g plant<sup>-1</sup> compared with plants growing without a crop (69.2 g plant<sup>-1</sup>). Treatment with 100% herbicide dose significantly decreased total plant biomass to 27.1 g plant<sup>-1</sup> compared with control (38.6 g plant<sup>-1</sup>) and spraying with 50% dose (34.1 g plant<sup>-1</sup>). The difference between control plants and plants sprayed with 50% dose was not significant. Cirsium arvense sprayed at 3-7 leaves had significantly lower total weight (25.6–33.8 g plant<sup>-1</sup>) compared with plants sprayed at eight leaves (38.8 g  $plant^{-1}$ ).

When spraying at different development stages of C. arvense, significant differences in total biomass were observed in the treatment combination 100% dose + crop. Herbicide treatment at three- and four-leaf stage significantly reduced plant weight to 4.2 and 3.0 g plant<sup>-1</sup>, respectively, compared with the control (17.1 g plant<sup>-1</sup>) (Figure 1(B)). In the other treatment combinations (100% dose + no crop; 50% dose + crop, and 50% dose + no crop), no such effects were observed.

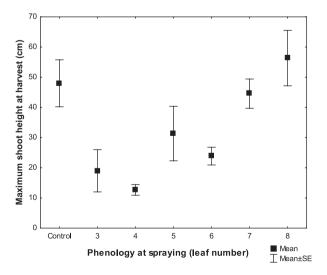
#### Total plant biomass at spraying and at harvest

When comparing the changes in total plant weight over time for each phenological stage, plant weight did not increase significantly between spraying and harvest when C. arvense grew with spring barley and was treated with full (100%) or reduced dose (50%). The lowest plant weights at harvest were found when plants were sprayed at four leaves (100% dose) (Figure 1(B)) and three leaves (50% dose) (5.8 g plant<sup>-1</sup>). In the other two treatment combinations (100% dose + no crop, and 50% dose + no crop), total plant weight increased significantly over time for all phenological stages. Total plant weight at harvest was on average  $52.0-88.2 \text{ g plant}^{-1}$ .

#### Shoot height

### Maximum shoot height at harvest

Maximum shoot height at harvest was significantly affected by crop, spraying, dose and phenology (Table 2). Cirsium arvense growing together with spring barley had a significant lower shoot height (40.2 cm) compared with plants growing without a crop (53.2 cm). Sprayed plants had a significantly lower height (36.3 cm) compared with unsprayed plants (57.8 cm). Cirsium arvense treated with 100% had significantly lower shoot height (30.8 cm) than untreated plants (57.8 cm) and plants treated with 50% dose (42.2 cm). Plants sprayed at three and four leaves had significantly lower shoot heights (25.5 and 21.7 cm, respectively) compared with control plants (57.8 cm) and plants sprayed at 5-8 leaves (35.6-57.7 cm).



**Figure 2.** Maximum shoot height of *C. arvense* (cm) (mean  $\pm$  SE) on raw data at harvest (**a**) grouped by phenology at spraying and categorised by dose (100%) with the presence of a crop (spring barley). Control at harvest was used to do a pairwise comparison with each of the phenological stages of 3-8 leaves at harvest.

Cirsium arvense plants grown together with a crop and sprayed with a full dose (100%) at the four-leaf stage showed a significant decrease in maximum shoot height compared with the control, maximum heights being 12.8 and 48.5 cm, respectively (Figure 2). Plants growing without spring barley and sprayed with a full dose (100%) at three- and four-leaf stages had significantly lower shoot heights at final harvest (18.6 and 12.3 cm, respectively) compared with the control (69.8 cm). Cirsium arvense growing with spring barley and sprayed with 50% dose had significant lower shoot height at harvest when sprayed at leaf stage 4 (24.8 cm) compared with the unsprayed control (48.5 cm). No significant differences in maximum shoot height at final harvest were observed in the treatment where C. arvense plants were growing without a crop and sprayed with a reduced dose (50%).

#### Maximum shoot heights at spraying and at harvest

When assessing height growth after treatment, no significant increases in shoot height were found over time when C. arvense was treated with a full dose (100%). The lowest shoot heights at harvest were observed when plants were sprayed at (i) four leaves and grown with spring barley (Figure 2), and (ii) three and four leaves growing without a crop (21.2 and 15.5 cm), respectively. Similar results were obtained when C. arvense was sprayed with a 50% dose and grown with spring barley. The lowest shoot heights at harvest (28.4 and 27.5 cm) using this treatment were observed when plants were sprayed at three- and four-leaf stages, respectively. When plants were sprayed with 50% dose and growing without a crop, a significant increase in height was observed at earlier leaf stages (three-, four- and five-leaf stages). At these stages, shoot heights at spraying were 8.6, 10.5 and 14.5 cm, and at harvest 43.3, 39.7 and 52.7 cm, respectively. No significant increase in shoot height over time was found when spraying was performed at leaf stages 6-8 (38.5-58.9 cm).

## Relations between median and maximum C. arvense shoot heights

A significant positive correlation was found between median and maximum shoot heights in field populations of C. arvense grown with spring barley at Uppsala, Sweden (Figure 3). At a maximum shoot height of 12.8 cm (i.e. maximum C. arvense shoot height at a four-leaf stage in the bucket experiment), the median height was about 5.6 cm.

#### Phenology

#### Average phenology at harvest

At harvest, an average number of leaves shoot<sup>-1</sup> was significantly affected by dose (Table 2). Cirsium arvense treated with 100% dose had a significantly fewer number of leaves (6.7 leaves shoot<sup>-1</sup>) compared with the control plants (10.8 leaves shoot<sup>-1</sup>) and plants treated with 50% dose (10.1 leaves shoot<sup>-1</sup>).

Cirsium arvense growing with spring barley and sprayed with 100% dose at the three-, four- and the seven-leaf stage had significantly fewer leaves compared with untreated plants (Figure 4). Untreated plants had 12.6 leaves shoot<sup>-1</sup> while sprayed plants had 5.2 leaves shoot<sup>-1</sup> (three-leaf stage), 4.6 leaves shoot<sup>-1</sup> (four-leaf stage) and 5.5 leaves shoot<sup>-1</sup> (seven-leaf stage), respectively. No significant differences were observed in a number of leaves shoot<sup>-1</sup> between control plants and plants treated with 100% dose (without crop) or 50% dose (with and without crop).

#### Average phenology at spraying and at harvest

When assessing leaf production over time, no significant increase in leaf number was found when plants were treated with a full dose (100%) for either of the developmental stages. The lowest leaf production was observed when plants were sprayed at three- and four-leaf stage and grew together with spring barley (Figure 4). When C. arvense was sprayed with 100% and grown without a crop, the lowest leaf number at harvest (4.1 leaves shoot<sup>-1</sup>) was observed when plants were sprayed at the five-leaf stage. Similar results were obtained when C. arvense was sprayed with 50% dose. The lowest leaf numbers at harvest were observed when plants were sprayed at three-leaf stage (4.0 leaves shoot<sup>-1</sup>, with

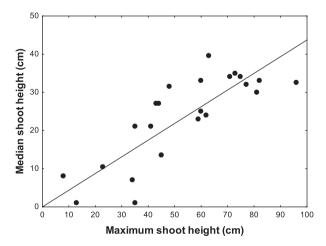


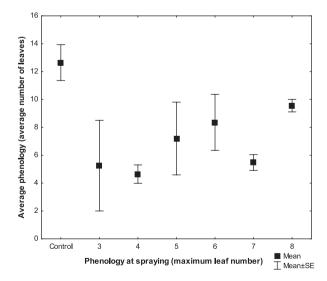
Figure 3. Relation between maximum and median shoot heights of C. arvense in a field experiment in Uppsala ( $r^2 = 0.66$ , P = .0000).

crop) and six-leaf stage (without crop, 6.9 leaves  $shoot^{-1}$ ).

#### **Discussion**

The major objective of this study was to assess the effects of herbicide dose, the timing of herbicide application, and crop presence on growth and development of C. arvense. We wanted to evaluate whether a reduced herbicide dose would give the same control effect as the recommended dose, and if spraying near CP would control C. arvense most efficiently. We also investigated whether the presence of a crop would increase the control effects of herbicide treatment. While the use of a pot experiment generates conditions which may differ substantially from field situations, it gave control over the main factors studied and also allowed for a reliable below-ground biomass retrieval, which is difficult to obtain in field situations.

To increase the chances for successful weed control. reduced herbicide rates usually need to be combined with other management methods, such as competitive crops or soil cultivations (Boström & Fogelfors 1999; Zhang et al. 2000; Blackshaw et al. 2006). Our hypothesis, that a reduced herbicide dose would give the same control effect as the recommended dose on growth and development of C. arvense, was, however, not supported by the results (Table 2; Figures 1(A) and 2(A)). Even when the herbicide application was combined with a competitive crop (spring barley), the effect of reduced dose was significantly lower than compared



**Figure 4.** Average phenology of *C. arvense* (no leaves shoot<sup>-1</sup>) (mean  $\pm$  SE) on raw data at harvest ( $\blacksquare$ ) grouped by phenology at spraying and categorised by dose (100% with spring barley). Control was used to do a pairwise comparison with each of the phenological stages 3-8 leaves at harvest.

with the effect of the recommended dose. This is in accordance with results from a study of perennial weeds (C. arvense and S. arvensis L.) where reduced herbicide doses of MCPA gave an increase in above-ground biomass as compared with recommended dose (Fogelfors & Lundkvist 2008). A reduction in herbicide dose may give sufficient control effects on weed communities dominated by annual species. Sufficient weed control effects have also been obtained when spraying with reduced herbicide doses against annual weeds in competitive cereal crops (Salonen 1992; Lundkvist 1997). Also, Boström and Fogelfors (1999) stated that it possible to maintain the weed flora on acceptable levels by using 50% lower doses than normally recommended together with appropriate tillage strategies. However, the use of reduced herbicide dosages is associated with the evolution of herbicide resistance (Manalil et al. 2011; Yu et al. 2017) and thus may lead to a decreased possibility to control weeds in the long term.

The effect of a control method is strongly dependent on targeting C. arvense at its most vulnerable developmental stage. When using herbicides, C. arvense needs to have developed a sufficient number of shoots and leaf area to be able to absorb and translocate the active ingredient down to the root system. In Sweden, spraying is recommended when the major part of the shoots has reached a height of 10-20 cm (Widén & Johansson 2015, 2016; Jordbruksverket 2017a, 2017b) while mechanical control usually is endorsed at a specific developmental stage (CP). At CP, the belowground structure of C. arvense has reached its minimum weight and the plant is considered to be most vulnerable for disturbance (Dock Gustavsson 1997; Håkansson 2003; Verwijst et al. 2018). In this study, we wanted to test whether there was a connection between CP and the optimal effect of chemical control. Therefore, we hypothesised that herbicide treatment close to the three-leaf stage would give the best control effect. We found support for the hypothesis since the strongest control effect on C. arvense was obtained when the largest shoot had reached the three- to four-leaf stage (Figure 1). At the four-leaf stage, maximum shoot height was about 13 cm (Figure 2) while the median height was 6 cm (Figure 3). The plants had the same maximum height and number of leaves at both spraying and harvest indicating that growth and development stopped after herbicide application (Figures 3 and 4). Our results differ slightly from current recommendations, i.e. to spray a bit later when the major parts of the shoots have at height of 10-20 cm (Widén & Johansson 2015, 2016; Jordbruksverket 2017a, 2017b). They are, though, in accordance with Tworkoski (1992) who observed that more photoassimilates in C. arvense were moved to roots at elongation stage compared with bud and flowering stages and argued that herbicide translocation would be most efficient at these developmental stages. Also smaller plants are more susceptible to herbicide treatment as compared with larger plants (Håkansson 2003). At earlier developmental stages, the C. arvense leaves also have a lower lipid content (Hodgson 1973) which might increase the absorption and translocation of the herbicide.

We hypothesised that the presence of a crop would increase the control effect from the herbicide treatments. The rationale was that C. arvense is susceptible to reduced light from the shading and competition of neighbouring plants in crop stands and grassland (Bakker 1960; Edwards et al. 2000). The plants produce fewer shoots with less flowers as compared with plants growing in an unshaded environment (Bakker 1960). When growing together with taller or more rapidly growing crop stands like cereals, growth and development of *C. arvense* is therefore usually strongly reduced (Tiley 2010). The hypothesis was supported since the presence of spring barley significantly reduced biomass, shoot height and leaf production of C. arvense regardless of herbicide dose (Table 2). Our findings are consistent with for example Christensen (1994) who observed a significant interaction between the competitive ability of spring barley and herbicide performance. When spring barley was treated with 50% and 100% of the recommended dose of MCPA + dichlorprop, the biomass of annual weeds was reduced with 90-100% compared with the untreated control. Similar results were found in a field study by Salonen (1992), where spraying with MCPA/mecoprop in spring barley decreased weed biomass with 75-95%.

We conclude that growth and development of C. arvense were most efficiently suppressed when spraying with recommended dose was done when the largest shoot had developed four leaves. Herbicide dose interacted with crop presence, especially at early phenological stages with a low leaf area of C. arvense. Crop leaf abundance and relative small leaf area of C. arvense likely prevented the herbicide to reach the weed plants sufficiently. At this developmental stage, the shoot population had a maximum shoot height of about 13 cm and a median shoot height of 6 cm. This indicates that herbicide spraying might be performed earlier than previously recommended (when most shoots have reached a height of 10-20 cm). However, to evaluate these results, more studies in both controlled environment as well as in field conditions will be needed.



#### **Acknowledgements**

We thank statistician Associate professor Dr Johannes Forkman for valuable statistical advice. Professor Dr Henrik Eckersten and Dr Laila Karlsson are kindly acknowledged for their constructive comments on the manuscript.

#### **Disclosure statement**

No potential conflict of interest was reported by the authors.

#### **Funding**

This work was supported by the Swedish University of Agricultural Sciences [grant number SLU.ua 2016.4.1-742] and Swedish Board of Agriculture [grant number Dnr 4.1.18-10502/13].

#### **Notes on contributors**

Varwi Jacob Tavaziva, Ph.D., is an agronomist at the Swedish University of Agricultural Sciences (SLU), working on integrated weed management of perennial weeds.

Theo Verwijst, Ph.D., is a professor and plant ecologist at the Swedish University of Agricultural Sciences (SLU), working on plant biology and plant-plant interactions in agricultural and forestry systems.

Anneli Lundkvist, Ph.D., is an associate professor and agronomist at the Swedish University of Agricultural Sciences (SLU), working on weed biology and integrated weed management in agricultural systems.

#### References

- Anonymous, 2009. Directive 2009/128/EC of the European Parliament and of the Council of 21 October 2009 establishing a framework for Community action to achieve the sustainable use of pesticides. Official J Europ Union L 309/71–86.
- Anonymous. 2017a. Nufarm guide to phenoxy herbicides. Nufarm UK Ltd Wyke Lane, Wyke, Bradford, West Yorkshire BD12 9EJ. www.greenfarm.gr/Assets/29856/1/Phenoxyleaflet.pdf.
- Anonymous. 2017b. The climate and bioclimate station at Ultuna. Uppsala: Swedish University of Agricultural Sciences, Department of Crop Production Ecology. http:// grodden.evp.slu.se/slu\_klimat/index.html. 15/07/2017.
- Bakker D. 1960. A comparative life-history study of Cirsium arvense (L.) Scop. and Tussilago farfara L., the most troublesome weeds in the newly reclaimed polders of the former Zuiderzee. In: Harper JL, editor. The biology of weeds. Oxford: Blackwell Scientific; p. 205-222.
- Blackshaw RE, ÓDonovan JT, Harker KN, Clayton GW, Stougaard RN. 2006. Reduced herbicide doses in field crops: A review. Weed Biol Manag. 6:10-17.
- Brandsaeter LO, Fogelfors H, Fykse H, Graglia E, Jensen RK, Melander B, Salonen J, Vanhala P. 2010. Seasonal restrictions of bud growth on roots of Cirsium arvense and Sonchus arvensis and rhizomes of Elymus repens. Weed Res. 50:102-
- Boström U, Fogelfors H. 1999. Type and time of autumn tillage with and without herbicides at reduced rates in southern

- Sweden. 2. Weed flora and diversity. Soil Tillage Res. 50:283-293.
- Boström U, Fogelfors H. 2002. Long-term effects of herbicideapplication strategies on weeds and yield in spring-sown cereals. Weed Sci. 50:196-203.
- Christensen S. 1994. Crop-weed competition and herbicide performance in cereal species and varieties. Weed Res. 34:29-36.
- Chodova D, Mikulka J. 1986. Changes in the content of inulin during growing season in the above-ground organs of creeping thistle Cirsium arvense and corn sow thistle Sonchus arvensis. Sbornik UVTIZ (Ustav Vedeckotechnickych Informaci pro Zemedelstvi) Ochrana Rostlin. 22:59-65.
- Dell Inc. 2015. Dell Statistica (data analysis software system), version 13. software.dell.com.
- Dock Gustavsson A-M. 1997. Growth and regenerative capacity of plants of Cirsium arvense. Weed Res. 37:229-236.
- Donald WW. 1994. The biology of Canada thistle (Cirsium arvense). Rev Weed Sci. 6:77-101.
- Edwards GR, Bourdôt GW, Crawley MJ. 2000. Influence of herbivory, competition, and soil fertility on the abundance of Cirsium arvense in acid grassland. J Appl Ecol. 37:321-334.
- Fogelfors H, Lundkvist A. 2008. Selection in Cirsium arvense (L.) Scop. and Sonchus arvensis L.: Susceptibility to MCPA on different types of farmland in Sweden. Acta Agric Scand Sect B - Soil Plant Sci. 58:82-87.
- Graglia E, Melander B, Jensen RK. 2006. Mechanical and cultural strategies to control Cirsium arvense in organic arable cropping systems. Weed Res. 46:304-312.
- Håkansson S. 2003. Weeds and weed management on arable land: an ecological approach. Wallingford: International, 274 p.
- Hodgson JM. 1970. The response of Canada thistle ecotypes to 2,4-D, Amitrole, and intensive cultivation. Weed Sci. 18:253-
- Hodgson JM. 1973. Lipid deposition on leaves of Canada thistle ecotypes. Weed Sci. 21:169-172.
- Jordbruksverket. 2017a. Några besvärliga ogräs, http://www. jordbruksverket.se/amnesomraden/odling/vaxtskydd/ogras/ nagrabesvarligaogras.4.795c224d1274198ffc280002160.html.
- Jordbruksverket. 2017b. Välkommen till Ogräsdatabasen. http://www.jordbruksverket.se/etjanster/etjanster/odling/ ograsdatabas.4.35974d0d12179bec28580002385.html.
- Kristensen JL. 1992. Research equipment for laboratory experiments with herbicides. In: Combellack JH, Levick KJ, Parsons J, Richardson RG, editors. Proceedings of the first international weed control congress. Melbourne: Weed Science Society of Victoria; p. 17-21. ISBN 0 9599210 4 4.
- Kudsk P, Streibig C. 2003. Herbicides a two-edged sword. Weed Res. 43:90-102.
- Lundkvist A. 1997. Influence of weather on the efficacy of dichlorprop-P/MCPA and trihenuron-methyl. Weed Res. 37:361-371.
- Manalil S, Busi R, Renton M, Powles SB. 2011. Rapid evolution of herbicide resistance by low herbicide dosages. Weed Sci.
- Melander B, Rasmussen IA, Bàrberi P. 2005. Integrating physical and cultural methods of weed control: examples from European research. Weed Sci. 53:369-381.
- Moore RJ. 1975. The biology of Canadian weeds. 13. Cirsium arvense (L.) Scop. Can J Plant Sci. 55:1033-1048.
- Nadeau LB, Van den Born WH. 1989. The root system of Canada thistle. Can J Plant Sci. 69:1199-1206.



- Salonen J. 1992. Yield responses of spring cereals to reduced herbicide doses. Weed Res. 32:493-499.
- SAS Institute. 2011. SAS/STAT 9.3 User's Guide. Cary, NC: SAS Institute Inc.
- Tavaziva VJ. 2017. Effects of integrated pest management (IPM) on the population dynamics of the perennial weed species Cirsium arvense (L.) Scop [dissertation]. Uppsala: Swedish University of Agricultural Sciences.
- Thind KB. 1975. The anatomy, physiology and biochemical factors controlling regeneration from roots of Cirsium arvense (L.) Scop [dissertation]. London: Brunel University.
- Tiley GED. 2010. Biological flora of the British Isles: Cirsium arvense (L.) Scop. J Ecol. 98:938-983.
- Tilman D, Cassman KG, Matson PA, Naylor R, Polasky S. 2002. Agricultural sustainability and intensive production practices. Nature. 418:671-677.
- Tworkoski T. 1992. Developmental and environmental effects on assimilate partitioning in Canada thistle (Cirsium arvense). Weed Sci. 40:79-85.
- Verwijst T, Tavaziva VJ, Lundkvist A. 2017. Effects of selective cutting and herbicide use in spring barley on seed

- production of Cirsium arvense. Acta Agric Scand Sect B -Soil Plant Sci. 67:562-570.
- Verwijst T, Tavaziva VJ, Lundkvist A. 2018. Assessment of the compensation point of Cirsium arvense and effects of competition, root weight and burial depth on below-ground dry weight - leaf stage trajectories. (Submitted).
- Wiese AF, Rea HE. 1962. Factors affecting the toxicity of phenoxy herbicides to field bindweed. Weeds. 10:58-61.
- Widén P, Johansson L. 2015. Bekämpning av tistel i vårsäd. Sverigeförsöken 2015, 63-65. Available from: http://www. sverigeforsoken.se/se/sok.asp. 10/07/2017, 10:00 am.
- Widén P. Johansson L. 2016. Bekämpning av tistel i vårsäd. Sverigeförsöken 2016, 63-65. Available from: http://www. sverigeforsoken.se/se/sok.asp. 10/07/2017, 11:00 am.
- Yu Q, Han H, Cawthray GR, Wang SF, Powles SB. 2017. Enhanced rates of herbicide metabolism in low herbicide-dose selected resistant Lolium rigidum. Plant Cell Environ. 36:818-827.
- Zhang J, Weaver SE, Hamill AS. 2000. Risks and reliability of using herbicides at below-labeled rates. Weed Tech. 14:106-115.