



Cogent Food & Agriculture

ISSN: (Print) 2331-1932 (Online) Journal homepage: https://www.tandfonline.com/loi/oafa20

Bioactive compounds and phytonutrients in edible part and nutshell of pecan (*Carya illinoinensis*)


M.A. Flores-Córdova, E. Sánchez Chávez, C. Chávez-Mendoza, J.L. García-Hernández & P. Preciado-Rangel |

To cite this article: M.A. Flores-Córdova, E. Sánchez Chávez, C. Chávez-Mendoza, J.L. García-Hernández & P. Preciado-Rangel | (2016) Bioactive compounds and phytonutrients in edible part and nutshell of pecan (*Carya illinoinensis*), Cogent Food & Agriculture, 2:1, 1262936, DOI: 10.1080/23311932.2016.1262936

To link to this article: https://doi.org/10.1080/23311932.2016.1262936

9	© 2016 The Author(s). This open access article is distributed under a Creative Commons Attribution (CC-BY) 4.0 license	Published online: 20 Dec 2016.
	Submit your article to this journal 🕑	Article views: 671
Q	View related articles 🕜	View Crossmark data 🗹
	Citing articles: 2 View citing articles 🖸	





FOOD SCIENCE & TECHNOLOGY | RESEARCH ARTICLE

Bioactive compounds and phytonutrients in edible part and nutshell of pecan (*Carya illinoinensis*)

M.A. Flores-Córdova, E. Sánchez Chávez, C. Chávez-Mendoza, J.L. García-Hernández and P. Preciado-Rangel

Cogent Food & Agriculture (2016), 2: 1262936







Received: 24 October 2016 Accepted: 16 November 2016 First Published: 22 November 2016

*Corresponding author: E. Sánchez Chávez, Centro de Investigación en Alimentación y Desarrollo, A. C., Unidad Delicias, Cd. Delicias, Chihuahua, Mexico E-mail: esteban@ciad.mx

Reviewing editor: Fatih Yildiz, Middle East Technical University, Turkey

Additional information is available at the end of the article

FOOD SCIENCE & TECHNOLOGY | RESEARCH ARTICLE Bioactive compounds and phytonutrients in edible part and nutshell of pecan (*Carya illinoinensis*)

M.A. Flores-Córdova¹, E. Sánchez Chávez^{1*}, C. Chávez-Mendoza¹, J.L. García-Hernández² and P. Preciado-Rangel³

Abstract: Nuts contain compounds in their mineral composition. Nutrients, and fatty acids, when consumed in sufficient quantities, provide health benefits. In this research the nutritional and functional contribution of bioactive compounds and phytonutrients of the edible part and two varieties of shell of the pecan from the Wichita and Western Schley trees was evaluated. Physicochemical results and the content of mineral elements had high nutrient levels, the fatty acid content showed high levels of 69%, the presence of unsaturated acids such as oleic, linoleic, palmitic was determined, the content of vitamin E was determined by high-performance liquid chromatography with 47.38%. Finally, the range of the Western Schley pecan tree had the highest values in most of the bioactive compounds and phytonutrients

Subjects: Environment & Agriculture; Food Science & Technology; Health and Social Care

Keywords: nutrition; bioactive, functional compounds; phytonutrients

1. Introduction

As a new millennium is beginning, a new era in food science and nutrition has shown up with major intensity. Obesity and the occurrence of chronic degenerative diseases as a consequence of inappropriate diet and lifestyle are an evident concern of consumers and researchers (Swinburn, 2009). Scientific studies indicate that nut consumption reduces the occurrence of heart diseases, cancer, Type II diabetes and obesity, and it also participates in liver detoxification, as an anticancer agent and as an essential component of enzymes that inactivate the dangerous free radicals

ABOUT THE AUTHORS

M.A. Flores-Córdova is a (Research) postdoctoral fellow at the Departament of Plant Physiology and Nutrition, Research Center for Food and Development A. C.

E. Sánchez Chávez, is a researcher in the Departament of Plant Physiology and Nutrition, Research Center for Food and Development A. C.

C. Chávez-Mendoza is a researcher in the Departament of Plant Physiology and Nutrition, Research Center for Food and Development A.C.

J.L. García-Hernández is a researcher in the Department of Research and Postgraduate, Juárez University of the State of Durango.

P. Preciado-Rangel, is a researcher in the Department of Research and Postgraduate, Torreón Technological Institute.

PUBLIC INTEREST STATEMENT

There is evidence to show that millions of people in the world today suffer from chronic diseases such as cardiovascular, cancer, respiratory and diabetes. And it is also known that a sector of the population, mainly in developing countries, has nutritional deficiencies that severely affect their productivity and health. For this reason, current scientific research focuses on the search for foods that are able to cover these deficiencies and provide the nutrients necessary to be healthy. In the present investigation, it was found that the pecan nut varieties Wichita and Western Schley contains a high caloric value. In addition, it is rich in minerals and nutrients that are necessary for good health. As a result, this fruit, through regular consumption, has great potential to contribute in a high percentage with the energy requirements of daily consumption and to provide highly nutritious and beneficial compounds for human health.

🔆 cogent

food

& agriculture





 \circledast 2016 The Author(s). This open access article is distributed under a Creative Commons Attribution (CC-BY) 4.0 license.

(Kris-Etherton, Hu, Ros, & Sabate, 2008). Moreover, the nutritional composition of the nut has been previously documented due to its functional and nutraceutical properties as it contains polyunsaturated fatty acids such as oleic, linoleic, tocopherols, vitamin E, proteins, fiber and carbohydrates. It also contributes with significant amounts of minerals, such as iron, zinc, selenium, manganese and magnesium (Venkatachalam & Sathe, 2010). Along with other bioactive compounds with antioxidant and functional activities, it meets the nutritional requirements and promotes the consumers' health when ingested frequently (Kornsteiner, Wagner, & Elmadfa, 2006; Luna Guevara & Guerrero-Beltrán, 2013). The nut is internationally recognized for its caloric and nutritional value, as shown by several nutritional and functional studies (Santos et al., 2013). When consumed as part of a nutritionally adequate diet, within the calorie requirements, they help to reduce cardiovascular risk factors. The lipid fraction of this fruit stands out as one of the food products of great industrial interest. The consumption of healthy fats, such as nuts, causes a satiating effect and it has been shown that a daily consumption of 15 g of nuts helps to lose weight (Mattes, Kris-Ertherton, & Foster, 2007). Similarly, Bao et al. (2013) reported that regular consumption of nuts was inversely correlated with mortality in men and women, independently of other predictors of death.

Conversely, in comparison with other dry fruits, nuts are a rich source of mineral compounds, such as calcium, magnesium and potassium. These elements are necessary for human beings who need more than 22 mineral elements. Some of them are needed in high amounts but others, such as Fe, Zn, Cu, I and Se, are needed in trace amounts as they are potentially harmful. However, the deficiency of mineral nutrients, such as Ca, Zn, Se, Fe and I, affects health and productivity of an important sector of the population in developing countries, especially poor women, children and babies (Graham, Welch, & Bouis, 2001). An excessive intake of minerals can have an effect on systemic physiology. Therefore, some researchers have focused their efforts on gathering precise data regarding the minimum and toxic doses of minerals in food (Mares et al., 2013).

From this perspective, the pecan nut has a great potential to contribute to food research, mainly due to its high content of bioactive compounds and phytonutrients. This evidence reveals that nut consumption is an attainable way to prevent several diseases when consumed frequently (Luna Guevara & Guerrero-Beltrán, 2013). Pecan nutshells also possess physiochemical properties and minerals (Pinheiro do Prado, Monalise Aragão, Fett, & Block, 2009). Thus, its characterization is important in order to obtain better alternatives for the exploitation of this fruit.

Taking the latter into account and based on its nutritive and functional potential, the objective of this study was to evaluate the content of bioactive compounds and phytonutrients in the edible part and the nutshell of two varieties of pecan nut: Western Schley and Wichita.

2. Experimental

2.1. Plant material and experimental design

The pecan nut fruits of Western Schley and Wichita varieties were harvested in the 2014 production cycle. They were provided by cooperating producers from the Delicias region (Chihuahua, Mexico). The nuts were transported and stored in refrigeration at -4° C in the Laboratory of Plant Physiology and Nutrition of the Research Center for Food and Development (Centro de Investigación en Alimentación y Desarrollo A.C.), Delicias Unit (CIAD). The nuts were washed and then shelled in order to separate the edible part from the shell. Afterwards, the shells underwent a drying process inside an air oven (Felisa, model FE-291, Zapopan, Jal.) at 40°C. The experimental design was completely randomized with four treatments (two varieties—Western Schley and Wichita nuts and two parts of the fruit—the edible part and the shell) and three repetitions.

2.2. Evaluated variables

2.2.1. Physiochemical properties assessment

The physiochemical composition of the edible part and the shell were determined according to the Association of Official Analytical Chemists (2000) and in compliance with the current Mexican Official Standards (NOM).

2.2.2. Humidity

The humidity percentage was determined by using the AOAC official method 925.40. The humidity content was expressed as a percentage.

2.2.3. Ash

Ash content was determined in compliance with the Mexican Standard NMX-F-066-S-1978 (1978). The content was expressed as a percentage.

2.2.4. Protein

Crude protein content was determined through total nitrogen quantification by the micro-Kjeldahl method (Association of Official Analytical Chemists, 2000) and it was expressed as a percentage.

2.2.5. Fiber

Fiber crude content was determined according to the Mexican Standard NOM-F-90-S-1978 (1978). The content of the crude fiber was shown as a percentage.

2.2.6. Fat

Fat content was determined according to the Goldfish method, Mexican Standard NMX-F-427-1982 (1982) and it was expressed as a percentage.

2.2.7. Carbohydrates

Carbohydrate content was determined according to the Mexican Standard NOM-F-90-S-1978 (1978) and it was calculated by difference. Carbohydrate content was expressed as a percentage.

2.3. Determination of phytonutrients (mineral composition)

The mineral content analysis of the elements Ca, Mg, Fe, Cu, Zn, Mn, K, Na, K, the organic elements N, C, H, S, and protein was assessed using the method previously reported by Uvalle-Bueno (1995). Both determinations were conducted separately using a digestion system with a microwave (Millestone Sk-10, model START, 2011, Italy). The elements were detected by atomic absorption spectrophotometry (Falcon, Thermo Scientific, ICE-300 AA, 2009, China).

2.4. Bioactive compounds

In order to determine fatty acids, a gas chromatograph (GC, Varian 430-GC) was used, equipped with a fused silica capillary column (SP-2560 Supelco EE.UU.) with a length of 100 m, 0.25 mm interior diameter and a polyethylene film of 0.2 mm thickness. The operating conditions were as follows: an injection divided in a 50:1 proportion, temperature 140°C for 5 min; ramp rate to 240°C at 4°C/min using helium as carrier gas; isobaric pressure of 37 ψ , lineal speed 20 cm/s, helium gas with a 29 ml/ mm flow, and both injector and detector at a temperature of 250°C. All samples were analyzed in triplicate and the obtained results are expressed as the mean of the respective values.

2.5. Vitamin E concentration

Vitamin E concentration was determined according to the method reported by Hess, Keller, Oberlin, Bonfanti, and Schuep (1991) through reverse phase high-performance liquid chromatography (HPLC), with a 1,252 model chromatograph with a binary pump and a C18 column (Waters, New Braunfels, TX). The mobile phase was of 100% methanol and the measurement flow was 1 ml/min at 40°C, quantification was performed at a 280 nm wavelength.

and Western Schl	ern Schley					
		Composition (g/100 g)				
	SI	Shell		Edible portion		
	Wichita	Western	Wichita	Western		
Fiber	58.82 ± 0.93°	57.91 ± 0.41°	5.23 ± 2.03ª	6.75 ± 0.71°		
Protein	1.57 ± 0.14°	1.64 ± 0.08°	7.32 ± 1.55°	9.99 ± 0.89°		
Lipids	0.26 ± 0.36°	0.52 ± 0.45°	68.67 ± 1.95°	69.96 ± 0.52°		
Humidity	7.06 ± 0.12°	6.55 ± 0.09 ^b	2.94 ± 0.02 ^b	3.70 ± 0.02°		
Ash	2.10 ± 0.03°	1.98 ± 0.07°	1.60 ± 0.02°	$1.40\pm0.04^{\text{b}}$		
Carbohydrates	30.16 ± 0.96°	31.36 ± 2.55°	14.21 ± 0.48°	8.22 ± 2.27 ^b		
kcal	129.36 ± 2.62 ^b	136.78 ± 3.14ª	704 ± 17.29°	702 ± 10.88°		

Table 1. Physicochemical composition of pecan nut shells and edible portions of the Wichita and Western Schley

Notes: Data represent the mean value of three repetitions \pm standard deviation. Means with the same letter within a column indicates no significant difference between varieties at p < 0.05.

°Carbohydrate content was calculated by difference.

^bProtein (N × 5.46).

3. Results and discussion

3.1. Physicochemical properties assessment

The chemical composition of the edible portion of the pecan nut reveals its contribution and nutritional quality for human consumption (Luna-Guevara & Guerrero-Beltrán, 2010). Table 1 shows the values of physicochemical composition obtained from both varieties, Wichita and Western Schley. Their edible portions displayed high caloric values of 704 and 702 kcal for the Wichita and Western varieties, respectively. The obtained values correlate with the reported values in the literature. The protein content was lower in the Wichita variety by 7.32%, but it was higher in the Western Schley variety with a 9.99% value. Regarding humidity content, it was 2.94% for the Wichita variety and of 3.70% for the Western Schley variety. Conversely, fiber content was of 5.26% for the Wichita variety and 6.75% for the Western Schley variety. The ash content was 1.60% for the Wichita variety and 1.40% for the Western. Fatty acid content was higher in the Western Schley variety, reporting 69.96, and 68.67% for the Wichita variety, representing almost 70% of its weight, and they were identified as monounsaturated and polyunsaturated, as well as omega 3 and omega 6 fatty acids.

Regarding the nutshell, the fiber content of the Wichita variety was of 58.82 and 57.91% for the Western Schley variety. The humidity was 7.06 and 6.55%, the protein 1.57 and 1.64%, ash 2.10 and 1.98%, carbohydrates 30.01 and 31.36%, lipids 0.26 and 0.52% and 129.36 and 136.78 kcal in Wichita and Western Schley varieties, respectively.

Various authors as, Oro, Ogliari, Castanho, Barrera-Arellano, and Mara (2008) obtained values of 726.7 kcal. Mares et al. (2013) obtained values of 658,73 kcal, whereas Ros (2010) obtained 690,02 kcal in pecan nuts but in different species, indicating that nut consumption could provide a high level of energy value input as it represents a significant percentage of the daily calorie requirement for a 2,000 kcal diet (Santos et al., 2013). The result in protein is similar to the 9.9% result obtained by Oro et al. (2008). The values reported by other authors range between 7.8 and 10.43%. Protein accumulation occurs when cotyledon expands and it is completed three weeks after shell lignification (Singanusong, Mason, & D'Arcy, 2003). These proteins are generally rich in arginine, lysine and threo-nine. Thus, the accumulation process was more favorable for the Western Schley variety. The optimal percentage is considered 4%. When values below 2.5% are attained, it becomes fragile, brittle and susceptible to oxidation due to oxygen penetration as consequence of cracking. If it contains 5% or more, they tend to be spongy and susceptible to fungal growth and rotting during storage (Montoya, García, Martínez, Vázquez, & Robles-Ozuna, 2010). Another of the favorable parameters, in the nut content is the fiber which to maintain the normal peristaltic movement in the intestinal tract,

Table 2. Mineral composition of the edible portion and shell of the pecan of the Western Schley and Wichita varieties

Results of	^f mineral	s (mg/l0	ıg/l00 g)							
Variety	Mg	к	Ca	Zn	Cu	Fe	Mn	Να	Ni	Р
Edible portic	n									
Wichita	102a*	367a	60b	3,40a	1.1b	2.79a	1.60bc	0.66a	0.20bac	324b
Western	186a	326ba	73a	3.68a	1.479a	2.76a	2.11a	0.61a	0.29a	301c
Shell										
Wichita	38b	295b	21c	0.58b	0.46d	1.31c	1.439bc	8.3a	0.11d	38d
Western	40b	226c	21c	0.40b	0.64cd	0.90c	1.513bc	7.2a	0.13bc	36d

*Mean values with the same letters inside the columns are not different (Tukey test with $p \le 0.05$).

therefore low-fiber diets can promote constipation and lead to colon diseases (Akinhanmi, 2008). Ashes determine the content of organic compounds. Thus, when compared to other studies, in which values between 1.05 and 3.32% were obtained, it is indicated that they are within the reported values. Fatty acids reported by Ros (2010) in which a 72.0% value was obtained, whereas our results are below this level. However, Sze-Tao and Sathe (2000) obtained 66.90%, Santos et al. (2013) 67.20%, and Oro et al. (2008) 69.40%. Thus, the results obtained in this study are within the ideal values for fatty acid content, all of them having protective function through blood clot prevention and the reduction of coronary heart diseases (Mares et al., 2013). These values were compared to those in the study.

Pinheiro do Prado et al. (2009) reported the values of pecan nutshell as follows: protein 2.58, humidity 7.95, lipids 0.42, minerals 1.63, fiber 46.11 and carbohydrates 41.41; thus displaying similar values, excepting that of fiber. The differences observed in the shell composition can be explained by the different extraction techniques used to obtain the compounds and the different evaluated species, as well as the year of production. On the other hand, genetic factors, soil composition and maturation can also have a significant influence on nutritional composition (Malik et al., 2009).

3.2. Phytonutrients, macro- and micro-nutrients

Vitamins and minerals represent three-quarters of the biosubstances needed for life. Their assessment is an important part of nutrition (Cabrera, Lloris, Giménez, Olalla, & López, 2003). In Table 2, the results obtained from phytonutrient (mineral composition) determinations of the edible portion and the nutshell of pecan nuts are shown. Significant differences were observed (p > 0.05) in the edible portion regarding Ca, Cu, Mn, Ni and P. In the shell, there were significant differences in K, Cu and Ni. The edible portion of the Western Schley variety showed the highest Mg values: 186 mg g⁻¹. Other authors such as Senter (1976) reported the lowest Mg, Ca, Zn, Cu, Mn and Ni values, down to 130 mg g⁻¹. The Wichita variety exhibited higher values of K, Fe, Na and P. The Western Schley variety was therefore better as it displayed higher values of the majority of evaluated elements. Regarding the shell, the highest values of the Western Schley variety were those of the elements Cu, Mn and Ni, whereas for the Wichita variety, the elements K Ca Fe, Mn and P exhibited the highest values. Other authors, such as Senter (1976), Wakeling, Mason, D'Arc, and Caffin (2001) and Singanusong et al. (2003) obtained Mg values of 130, 126 and 152 mg g⁻¹, respectively. The latter values were lower compared to those observed in the Western variety, but higher regarding those of the Wichita variety. The same authors reported K values of 370, 477 and 457 mg g⁻¹, respectively, these being higher compared to the results obtained in this study.

Conversely, Senter (1976) reported a Ca value of 5.3 mg g⁻¹ which is lower, compared to that reported by Wakeling et al. (2001) and Singanusong et al. (2003) (61 and 64 mg g⁻¹, respectively) but similar to the values obtained in this study, except for the Western Schley variety having a higher value (73 mg g⁻¹). Regarding Zn, the highest reported values were 8.21, 6.90 and 6.0 mg g⁻¹. The highest *p* values were 430, 325 and 378 mg g⁻¹, except for the Wichita, which showed a 324 mg g⁻¹ value of *p*, similar to that obtained by Senter (1976). Thus, the obtained results show that the edible portion and the shell are a rich source of macro- and micronutrients essential for human health,

representing an important factor for magnesium intake, which is recommended as a daily dose of 200 mg in adults. If the Mg content is 186 mg g⁻¹, as measured in this study, and if a person consumes 100 g nuts per day, 90% of the recommended intake value would be covered and this would help to prevent heart diseases. Cu, Cr, Fe and Zn are important for human metabolism as their combined supply is required to maintain the energy supply. Cu deficiency is rare, however when it is concomitant with Zn deficiency it promotes cardiovascular damages. Thus, they are both important as part of a balanced diet (Cabrera et al., 2003). K is essential to neural function as the transmitter of nerve impulses and it also participates during muscle contraction in the active heart (Martínez-Ballesta, Dominguez-Perles, Moreno, Muries, & Alcaraz-López, 2010). An elevated Ca, Mg and K intake, along with a low sodium intake, is considered protective against bone demineralization, arterial hypertension, insulin resistance and cardiovascular risk in general (Cordain et al., 2005). Finally, macronutrient, micronutrient and non-nutrient components of nuts have been reported to contribute to lowering the risk of coronary heart diseases and related to metabolic disorders. Based on the aforementioned reasons, nuts can be considered natural health capsules in which the whole is always better than the individual parts (Jacobs Jr., Gross, & Tapsell, 2009).

3.3. Bioactive compounds

Fats are the main component in nuts and they have been shown to be potentially beneficial for maintaining good health (Santos, Corrêa, Soares, Gioielli, & Costa, 2012). Thirteen fatty acids were identified and quantified in the edible portion of the Wichita and Western Schley varieties. Table 3 shows the fatty acid content profile. The most relevant are unsaturated fatty acids, especially oleic acid (omega 9) which displays the highest value in the Wichita variety (45.38%), and the lowest value (38.24%) in the Western variety. However, the linoleic acid (omega 6) content was the highest in the Western Schley variety (47.0%) and the lowest in the Wichita variety (36.57%). A similar pattern was observed for the following acids: palmitoleic acid 10.83 and 8.27%, palmitic 0.36 and 0.22%, elaidic 2.96 and 2.05%, linolelaidic 1.2 and 0.97%, gamma-linolenic 0.91 and 1.60%, undecanoic 0.21 and 0.34%, myristoleic 0.33 and 0.09%, heptadecanoic 0.33 and 0.12% respectively. These results were compared to those obtained in the study performed by Montoya et al. (2010), in which the oleic acid value was 39.01% and the linoleic value was 58.00%. This correlates with the Western Schley variety, although this same study evaluated the Wichita variety with no correlation at all. Santos et al. (2013) observed contents of 36.26% oleic acid and 37.53% linoleic. Wakeling et al.

Fatty acids	%	
	Wichita	Western
Oleic	45.38 ± 1.3°	38.24 ± 1.32 ^t
Linoleic	36.57 ± 1.4 ^b	47.0 ± 1.41°
Palmitic	0.22 ± 0.006 ^b	0.36 ± 0.01°
Palmitoleic	10.83 ± 0.34°	8.27 ± 0.16 ^b
Elaidic	2.96 ± 0.03ª	2.05 ± 0.06 ^b
Linolelaidic	1.2 ± 0.06°	0.97 ± 0.08 ^b
Gamma-linolenic	0.91 ± 0.04 ^b	1.60 ± 0.07°
Undecanoic	0.21 ± 0.002 ^b	0.34 ± 0.0044
Miristoliec	0.33 ± 0.01°	0.09 ± 0.01 ^b
Miristic	0.25 ± 0.007 ^b	0.33 ± 0.001°
Pentadecanoic	0.20 ± 0.02 ^b	0.43 ± 0.03ª
Cis-10-heptadecanoic	0.52 ± 0.02ª	0.09 ± 0.01 ^b
Heptadecanoic	0.33 ± 0.01°	0.12 ± 0.005 ^t

Table 3. Fatty acid composition of edible portions of pecan nuts of the Wichita and Western Schley varieties

Notes: Mean values \pm standard deviation. Means with the same letter within column indicates no significant difference between varieties at p < 0.05.

(2001) evaluated the Wichita and Western varieties and reported the following fatty acid composition: palmitic 6.56 and 6.65%, oleic 57.28 and 53.88%, and linoleic 31.50 and 53.88% respectively. Oro et al. (2008) reported higher oleic acid values: 62.55%. Meritxell, Mar, and Sánchez-Muñiz (2004) mentioned that the beneficial effect of dry fruits on the prevention of cardiovascular disease is related to its lipoprotein profile and it can be explained by their fatty acid composition. However, there are other compounds that enhance or induce these cardioprotective effects. Kris-Etherton et al. (2002) conducted a study with volunteers, providing a diet lacking in nuts but supplemented with the same fatty acids contained in them. LDL decrease would be the predicted output due to the nut's lipid composition. However, it was observed that the actual value obtained after nut supplementation decreased LDL value by 25% compared to the predicted value. It was concluded that nuts contained other compounds that enhanced this positive effect on LDL.

Trox et al. (2010) mentioned that a polyunsaturated fatty acid diet has a protective effect against diseases, such as type II diabetes, hyperlipidemia or cardiovascular diseases. They also show promising positive effects on inflammatory diseases, cancer and osteoporosis. Thus, the obtained results show that nuts are an excellent source of energy with health benefits due to their total lipid content. In Figure 1, the respective elution times and orders of each fatty acid contained in the edible portion of the Wichita and Western pecan nuts are observed.

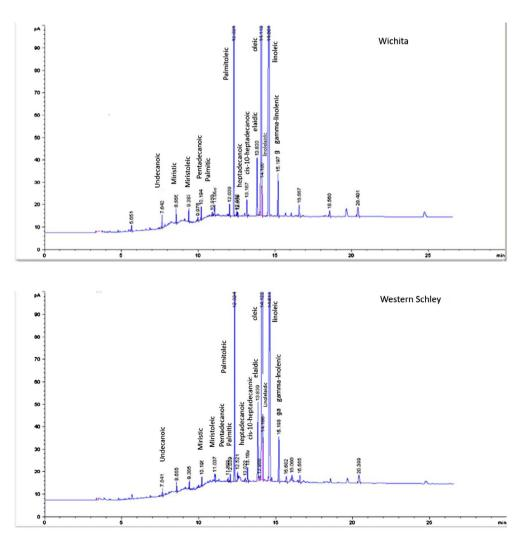
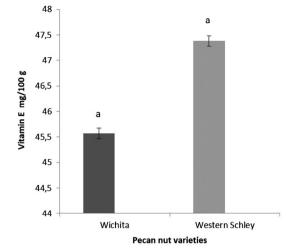


Figure 1. Chromatogram showing elution times and orders for each one of the fatty acids contained in the edible portion of the pecan nut. In different retention times. Figure 2. Vitamin E content in the edible portion of the pecan nut, Wichita and Western Schley varieties.

Notes: Means within a column followed by the same letter are not significantly different at p < 0.05.

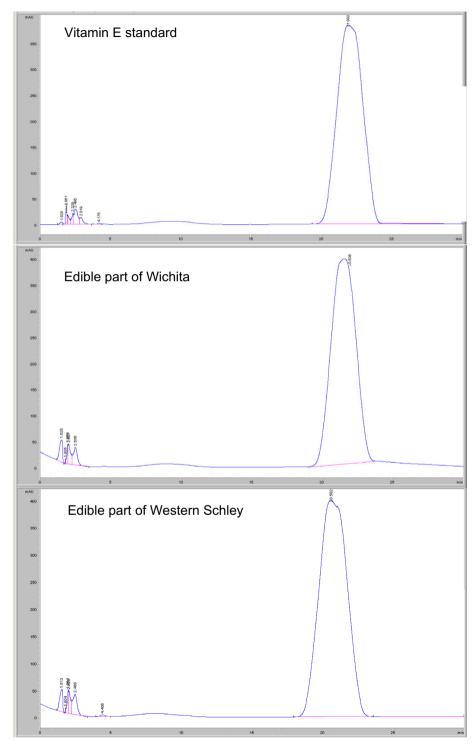


3.4. Vitamin E content

In addition to fatty acids, the pecan nut also contains considerable amounts of vitamin E, which is considered an antioxidant (Blomhoff, Carlsen, Andersen, & Jacobs, 2006). In Figure 2 shows the Vitamin E content determined in the edible portion of the Wichita and Western Schley varieties of the pecan nut. There were no significant differences (p < 0.05). The vitamin E content of the Wichita was 45.57 mg/100 g and that of the Western Schley was 47.38 mg/100 g. The latter variety presented the highest value. Authors such as Montoya et al. (2010) reported a vitamin E value of 15.4 mg/100 g, similar to the 16.46 mg/100 g value reported by Taipina, Lamardo, Rodas, and del Mastro (2009). However, the result obtained in this study was higher, probably because these authors used conservation methods which caused a considerable loss of vitamin E. This vitamin has been identified as one of the main components in the nut (Sayago, Marín, Aparicio, & Morales, 2007). Regarding nutrition, its increased intake seems to have a protective effect against degenerative diseases, according to the theory explaining its cardioprotective effect, which seems to be related to the tocopherol-mediated inhibition of LDL oxidation, proposed as the key role in the atherogenic process. Moreover, vitamin E has a double antioxidant action: it displays an in vivo effect, preserving cellular lipids against oxidation, but it also has an in vitro effect, protecting oils and food from oxidative rancidity. It can also act synergistically with other antioxidants constituting a network capable of eliminating free radicals and reducing oxidative damage to cellular biomolecules, such as lipids, proteins and DNA (Alasalvar & Shahidi, 2009). The deficiency of this vitamin is very rare and it is circumscribed to the less developed or developing countries. The symptoms of this deficiency are related to the lack of antioxidant protection offered by this vitamin. The most significant sign is erythrocyte lytic tendency as well as other hematological, neurological, muscular and ophthalmic signs (Mataix & Ochoa, 2002). Regarding vitamin E, the recommended daily intake for adults is based on age, sex and physiological state, being 20 mg of tocopherols expressed as alpha-tocopherol (U.S. Department of Agriculture, Agricultural research service, 2004).

The identification of the vitamin E chromatography peaks was carried out by HPLC. They were displayed in a typical chromatogram in which were shown the results obtained from the analyzed samples of the edible portion of the pecan nuts (Wichita and Western Schley). The observed result of vitamin E had a retention time of 20.80 min (Figure 3).

Figure 3. Typical chromatogram displaying the vitamin E profile after analyzing the edible portion of pecan nuts through HPLC, retention time at 20 min.



4. Conclusions

The physiochemical characterization of the edible portion and the shell of pecan nuts revealed their nutrient and functional potential to be included in diets. They could also applied to several agro-industrial activities, because of their elevated content of kcal and fatty acids (70%). In addition, it was demonstrated that nuts are rich in mineral compounds micro and macronutrients. Nuts also supply vitamin E. Finally, the Western Schley variety exhibited the most elevated contents of bioactive compounds and phytonutrients.

Funding

This work was supported by Consejo Nacional de Ciencia y Tecnología [grant number 216867].

Competing Interest

The authors declare no competing interest.

Author details

M.A. Flores-Córdova¹ E-mail: mariflor_556@hotmail.com ORCID ID: http://orcid.org/0000-0002-9654-8067 E. Sánchez Chávez¹ E-mail: esteban@ciad.mx C. Chávez-Mendoza¹ E-mail: celia.chavez@ciad.mx

- J.L. García-Hernández²
- F as all heir a sub such star all as as
- E-mail: luis_garher@hotmail.com
- P. Preciado-Rangel³
- E-mail: pablopreciado@gmail.com
- ¹ Departament of Plant Physiology and Nutrition, Centro de Investigación en Alimentación y Desarrollo, A. C., Unidad Delicias, Cd. Delicias, Chihuahua, Mexico.
- ² Department of Research and Postgraduate, Universidad Juárez del Estado de Durango, Durango, Mexico.
- ³ Department of Research and Postgraduate, Instituto Tecnológico de Torreón, Torreón, Coahuila, Mexico.

Citation information

Cite this article as: Bioactive compounds and phytonutrients in edible part and nutshell of pecan (*Carya illinoinensis*), M.A. Flores-Córdova, E. Sánchez Chávez, C. Chávez-Mendoza, J.L. García-Hernández & P. Preciado-Rangel, *Cogent Food & Agriculture* (2016), 2: 1262936.

Cover image

Source: Authors.

References

- Akinhanmi, T. F. (2008). Chemical composition and physicochemical properties of cashew nut (Anacardium occidentale) oil and cashew and shell liquid. Journal of Agricultural, Food, and Environmental Sciences, 2, 1–10. Alasalvar, C., & Shahidi, F. (2009). Natural antioxidants in tree
- nuts. European Journal of Lipid Science and Technology, 111, 1056–1062. doi:10.1002/ejlt.200900098 http://dx.doi.org/10.1002/ejlt.v111:11
- Association of Official Analytical Chemists. (2000). Official methods of analysis of the association of official analytical chemists (17th ed.). Gaitbersburg, MD: Author.
- Bao, Y., Han, J., Hu, F. B., Giovannucci, E. L., Stampfer, M. J., Willett, W. C., & Fuchs, C. S. (2013). Association of nut consumption with total and cause-specific mortality. *The New England Journal of Medicine*, 369, 2001–2011. Retrieved from www.nejm.org/doi/full/10.1056/ NEJMoa1307352

http://dx.doi.org/10.1056/NEJMoa1307352

- Blomhoff, R., Carlsen, M. H., Andersen, L. F., & Jacobs, D. R. (2006). Health benefits of nuts: Potential role of antioxidants. *British Journal of Nutrition*, 96, S52–S60. http://dx.doi.org/10.1017/BJN20061864
- Cabrera, C., Lloris, F., Giménez, R., Olalla, M., & López, M. C. (2003). Mineral content in legumes and nuts: Contribution to the Spanish dietary intake. *Science of the Total Environment*, 308, 1–14. doi:10.1016/S0048-9697(02)00611-3.

- Cordain, L., Eaton, S. B., Sebastian, A., Mann, N., Lindeberg, S., Watkins, B. A., ... Brand-Miller, J. (2005). Origins and evolution of the western diet: Health implications for the 21st century. American Journal of Clinical Nutrition, 81, 341–354.
- Graham, R. D., Welch, R. M., & Bouis, H. E. (2001). Addressing micronutrient malnutrition through enhancing the nutritional quality of staple foods: Principles, perspectives and knowledge gaps. Advances in Agronomy, 70, 77–142. doi:10.1016/S0065-2113(01)70004-1
- Hess, D., Keller, H. E., Oberlin, B., Bonfanti, R., & Schuep, W. (1991). Simultaneous determination of retinol, tocopherols, carotenes and lycopene in plasma by means of high-performance liquid chromatography on reversed phase. *International Journal of Vitamin and Nutrition Research*, 61, 232–238.
- Jacobs, Jr., D. R. Gross, M. D., Tapsell, L. C. (2009). Food synergy: An operational concept for understanding nutrition. *American Journal of Clinical Nutrition*, 89, 1543S–1548S. http://dx.doi.org/10.3945/ajcn.2009.26736B
- Kornsteiner, M., Wagner, K., & Elmadfa, I. (2006). Tocopherols and total phenolics in 10 different nut types. *Food Chemistry*, 98, 381–387. doi:10.1016/j.foodchem.2005.07.033
- Kris-Etherton, P. M., Hecker, K. D., Bonanome, A., Coval, S. M., Binkoski, A., Hilpert, K. F., ... Etherton, T. D. (2002).
 Bioactive compounds in foods: Their role in the prevention of cardiovascular disease and cancer. *The American Journal of Medicine*, 113, 71–88.

http://dx.doi.org/10.1016/S0002-9343(01)00995-0

- Kris-Etherton, P. M., Hu, F. B., Ros, E., & Sabate, J. (2008). The role of tree nuts and peanuts in the prevention of coronary heart disease: Multiplen potential mechanisms. *The Journal of Nutrition*, 138, 1746–1751.
- Luna-Guevara, J. J., & Guerrero-Beltrán, J. A. (2010). Algunas características de compuestos presentes en los frutos secos y su relación con la salud [Some characterístics of compounds present in fruits and their relation to health]. Temas Selectos de Ingeniería de Alimentos, 4, 37–48.
- Luna Guevara, J. J., & Guerrero-Beltrán, J. A. (2013). Characterization of hams added with nut residual pastes from the mechanical extraction of oil. *Scientia Agropecuaria*, 4, 77–88.
 - http://dx.doi.org/10.17268/sci.agropecu.2013.02.01
- Malik, N. S. A., Perez, J. L., Lombardini, L., Cornacchia, R., Cisneros-Zevallos, L., & Braford, J. (2009). Phenolic compounds and fatty acid composition of organic and conventional grown pecan kernels. Journal of the Science of Food and Agriculture, 89, 2207–2213. Retrieved from www.interscience.wiley.com, doi:10.1002/jsfa.3708
- Mares, E. E., Espitia, O. F., Del Rincón, C. C., Barboza, C. E., Bautista, J. M., Ordoñez, A. L. G., & León, G. M. F. (2013). Estudio y caracterización molecular de las proteínas de reserva de la nuez (*Carya illinoinensis*) [Study and molecular characterization of the proteins of Nut storage (*Carya illinoinensis*]. *Presentado en el XIV Congreso Nacional de Ciencia y Tecnología de Alimentos* [Paper presented at the XIV National Meeting of Science and Food Technology], Monterrey N. L.
- Martínez-Ballesta, M. C., Dominguez-Perles, R., Moreno, D. A., Muries, B., & Alcaraz-López, C. (2010). Minerals in plant food: Effect of agricultural practices and role in human health. A review. Agronomy for Sustainable Development, 30, 295–309. doi:10.1051/agro/2009022
- Mataix, J., & Ochoa, J. (2002). Vitaminas [Vitamins]. In J. Mataix Verdu (Ed.), *Nutrición y Alimentación Humana* [Nutrition and human alimentation] (pp. 1387–1387). Ergon, Majadahonda Madrid.

- Mattes, R. F., Kris-Ertherton, P., & Foster, G. D. (2007). Impact of peanuts and tree nuts on body. *The Journal of Nutrition*, 138, 1741S–1745S.
- Meritxell, N., Mar, R., & Sánchez-Muñiz, F. J. (2004). Frutos secos y riesgo cardio y cerebrovascular, Una perspectiva española [Nuts and cardiovascular and cerebrovascular risk, a perspectiveSpanish]. Archivos Latinoamericanos de Nutrición, 54, 137–148.
- Montoya, B. L. C., García, P. T. G., Martínez, N. F., Vázquez, O. F., & Robles-Ozuna, L. E. (2010). Comportamiento de los ácidos grasos insaturados y vitamina E durante el almacenamiento de nuez (*Carya illinoinensis*) confitada [Behavior of unsaturated fatty acids and vitamin E during candied pecan (*Carya illinoensis*) storage]. *Revista Iberoamericana de Tecnología Postcosecha*, 11, 59–66.
- NMX-F-066-S-1978. (1978). Determinación de cenizas en alimentos. Normas Mexicanas. Dirección General de Normas. Retrieved from http://www.colpos.mx/ bancodenormas/nmexicanas/NMX-F-066-S-1978.PDF
- NMX-F-427-1982. (1982). Alimentos. Determinación de grasa (método de hidrólisis acida). Normas mexicanas. Dirección general de normas. Retrieved from http://www. colpos.mx/bancodenormas/nmexicanas/ NMX-F-427-1982.PDF
- NOM-F-90-S-1978. (1978). Determinación de Fibra Cruda en Alimentos. Norma Oficial Mexicana. Retrieved from http:// www.dof.gob.mx/nota_detalle.php?codigo=4799842&fec ha=27/03/1979.
- Oro, T., Ogliari, P. J., Castanho, A. R. D., Barrera-Arellano, D., & Mara, B. J. (2008). Evaluación de la calidad durante el almacenamiento de nueces pecán (*Carya illinoinensis* (Wangenh) C. Koch) acondicionadas en diferente envases [Quality evaluation of Pecan nuts (Carya illinoinensis (Wangenh.) C. Koch) during storage in different packaging]. *Grasas y Aceites*, 59, 132–138.
- Pinheiro do Prado, A. C., Monalise Aragão, A. A., Fett, R., & Block, J. M. (2009). Antioxidant properties of pecan nut (Carya illinoinensis (Wangenh.) C. Koch) Shell infusion. Grasas y Aceites, 60, 330–335. doi:10.3989/gya.107708
- Ros, E. (2010). Health Benefits of Nut Consumption. *Nutients, 2*, 652–682. doi:10.1016/j.nut.2012.01.004
- Santos, O. V., Corrêa, N. C. F., Carvalho, Jr., R. N., Costa, C. E. F., França, L. F. F., & Lannes, S. C. S. (2013). Comparative parameters of the nutritional contribution and functional claims of Brazil nut kernels, oil and defatted cake. *Food Research International*, 51, 841–847. doi:10.1016/j.foodres.2013.01.054
- Santos, O. V., Corréa, N. C. F., Soares, F. A. S. M., Gioielli, L. A., Costa, C. E. F., & Lannes, S. C. S. (2012). Chemical evaluation and thermal behavior of Brazil nut oil obtained by different extraction processes. *Food Research*

International, 47, 253–258. doi:10.1016/i.foodres.2011.06.038

- Sayago, A., Marín, M. I., Aparicio, R., & Morales, M. T. (2007). Vitamina E y aceites vegetales [Vitamin E and vegetable oils]. Grasos y Aceites, 58, 74–86.
- Senter, S. D. (1976). Mineral composition of pecan nutmeats. Journal of Food Science, 41, 963–964.

doi:10.1111/j.1365-2621.1976.tb00764_41_4.x

- Singanusong, R., Mason, R. L., & D'Arcy, B. R. (2003). Compositional changes of Australia-Grown Western Schley pecans [Carya illinoinensis (Wangenh.) K. Koch] during maturation. Journal of Agricultural and Food Chemistry, 51, 406–412. doi:10.1021/jf025869a
- Swinburn, B. (2009). Obesity prevention in children and adolescents. Child Adolescent Psychiatric Clinics of North America, 18, 209–223. doi:10.1016/j.chc.2008.07.015
- Sze-Tao, K. W. C., & Sathe, S. K. (2000). Walnuts (Juglans regia L): Proximate composition, protein solubility, protein amino acid and protein in vitro digestibility. Journal of the Science of Food and Agriculture, 86, 971–976. doi:10.1002/1097-0010(200007)80:9<1393:AID-JSFA653>3.0.CO;2-F
- Taipina, M. S., Lamardo, L. C. A., Rodas, M. A. B., & del Mastro, N. L. (2009). The effects of gamma irradiation on the vitamin E content and sensory qualities of pecan nuts (Carya illinoensis). Radiation Physics and Chemistry, 78, 611–613. http://dx.doi.org/10.1016/j.radphyschem.2009.03.019
- Trox, J., Vadivel, V., Vetter, W., Stuetz, W., Scherbaum, V., Gola, U., ... Biesalski, H. K. (2010). Bioactive compounds in cashew nut (Anacardium occidentale L.) kernels: Effect of different shelling methods. Journal of Agricultural and Food Chemistry, 58, 5341–5346. doi:10.1021/jf904580k
- U.S. Department of Agriculture, Agricultural research service. (2004). USDA. National nutrient database for standard reference release 16-1. Retrieved from http://www.nal. usda.gov/fnic/foodcomp
- Uvalle-Bueno, J. X. (1995). Fundamento fisiológico del diagnóstico diferencial integrado (DDI) [Physiological basis of diagnosis Integrated Differential (DID)] (p. 51). Memorias del XXVI Congreso Nacional de la Ciencia del Suelo [Paper presented at the XXVI National Meeting of Soil Science], Victoria.
- Venkatachalam, M., & Sathe, S. K. (2010). Chemical composition of selected edible nut seeds. Journal of Agricultural and Food Chemistry, 54, 4705–4714. doi:10.1021/jf0606959
- Wakeling, L. T., Mason, R. L., D'Arc, B. R., & Caffin, N. A. (2001). Composition of pecan cultivars Wichita and western Schley [Carya illinoinensis (Wangenh.) K. Koch] grown in Australia. Journal of Agricultural and Food Chemistry, 49, 1277–1281. http://dx.doi.org/10.1021/jf000797d



© 2016 The Author(s). This open access article is distributed under a Creative Commons Attribution (CC-BY) 4.0 license. You are free to:

Share — copy and redistribute the material in any medium or format Adapt — remix, transform, and build upon the material for any purpose, even commercially. The licensor cannot revoke these freedoms as long as you follow the license terms. Under the following terms: Attribution — You must give appropriate credit, provide a link to the license, and indicate if changes were made. You may do so in any reasonable manner, but not in any way that suggests the licensor endorses you or your use. No additional restrictions

You may not apply legal terms or technological measures that legally restrict others from doing anything the license permits.