University of Nebraska - Lincoln DigitalCommons@University of Nebraska - Lincoln

Civil Engineering Theses, Dissertations, and Student Research

Civil Engineering

4-2017

In-vehicle Evaluation of Rumble Strips in Pre-and Post-chip Sealed Maintenance Periods

Ernest Tufuor University of Nebraska - Lincoln, ernesttufuor@gmail.com

Laurence Rilett University of Nebraska-Lincoln, lrilett2@unl.edu

Follow this and additional works at: http://digitalcommons.unl.edu/civilengdiss Part of the <u>Transportation Engineering Commons</u>

Tufuor, Ernest and Rilett, Laurence, "In-vehicle Evaluation of Rumble Strips in Pre-and Post-chip Sealed Maintenance Periods" (2017). *Civil Engineering Theses, Dissertations, and Student Research.* 103. http://digitalcommons.unl.edu/civilengdiss/103

This Article is brought to you for free and open access by the Civil Engineering at DigitalCommons@University of Nebraska - Lincoln. It has been accepted for inclusion in Civil Engineering Theses, Dissertations, and Student Research by an authorized administrator of DigitalCommons@University of Nebraska - Lincoln.



In-vehicle Evaluation of Rumble Strips in Pre-and Post-chip Sealed **Maintenance Periods**

MOTIVATION

- Chip sealing will reduce the depth of rumble strips (RS) by approximately 1/8".
- □ Will this depth reduction affect RS functional characteristics (audible and tactile warnings)?
- □ There is no detailed study on the effectiveness of RS that have been chip sealed.

OBJECTIVE

- Measure the in-cab noise and vibration responses to changes in the depth of milled RS caused by chip sealing at
- ✓ Different RS depths (1/8" reductions)
- > 5/8", 1/2", 3/8", 1/4", and 1/8"
- ✓ Different vehicle speeds
 - ➢ 45 mph, 55 mph, and 65 mph
- ✓ Two vehicle types
 - Passenger Car and Pickup Truck.

USEFULNESS

The results will be useful to the Nebraska Department of Roads to determine:

Operations

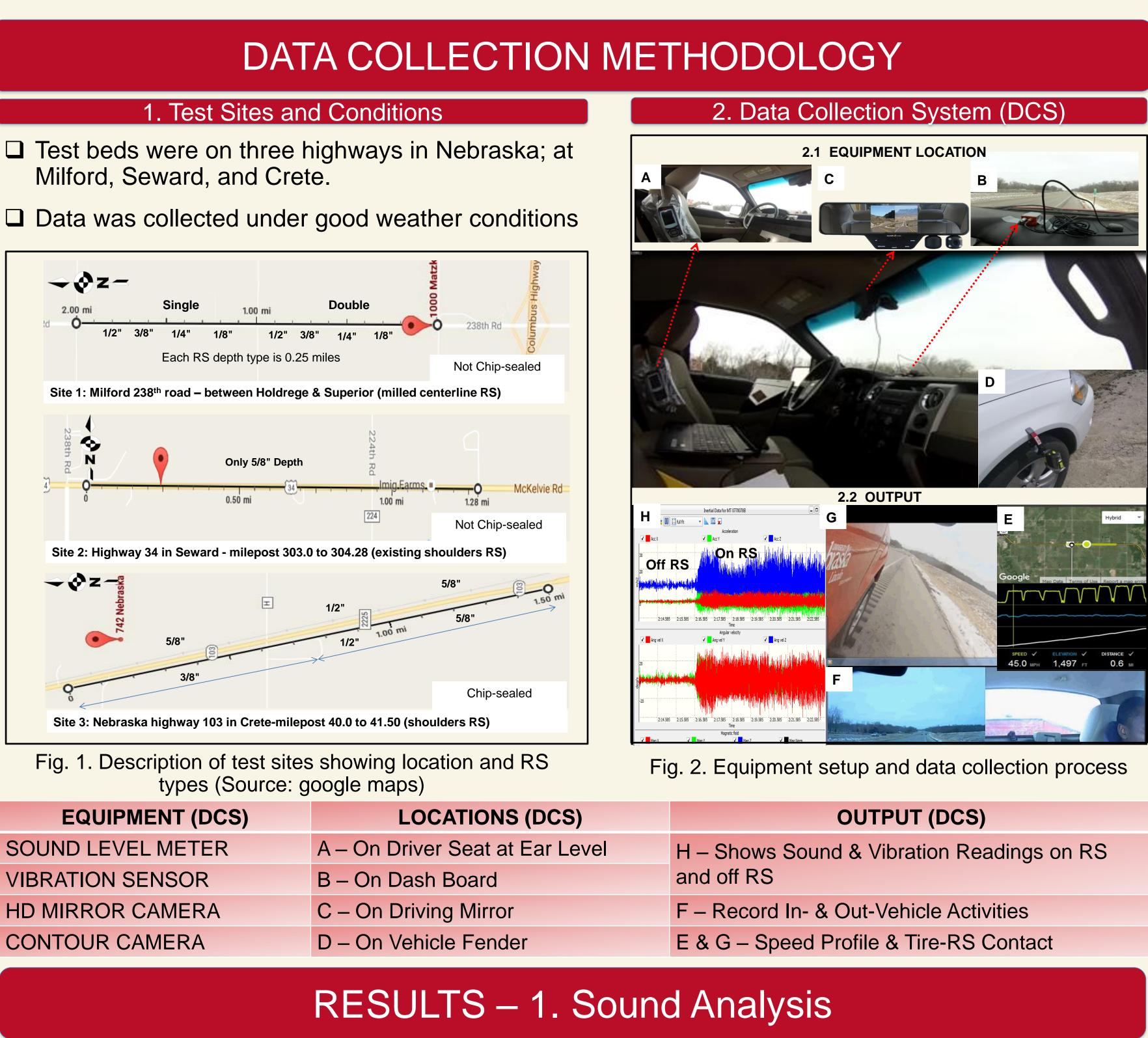
✓ Whether RS will need to be re-milled after chip sealing. Cost & safety implications.

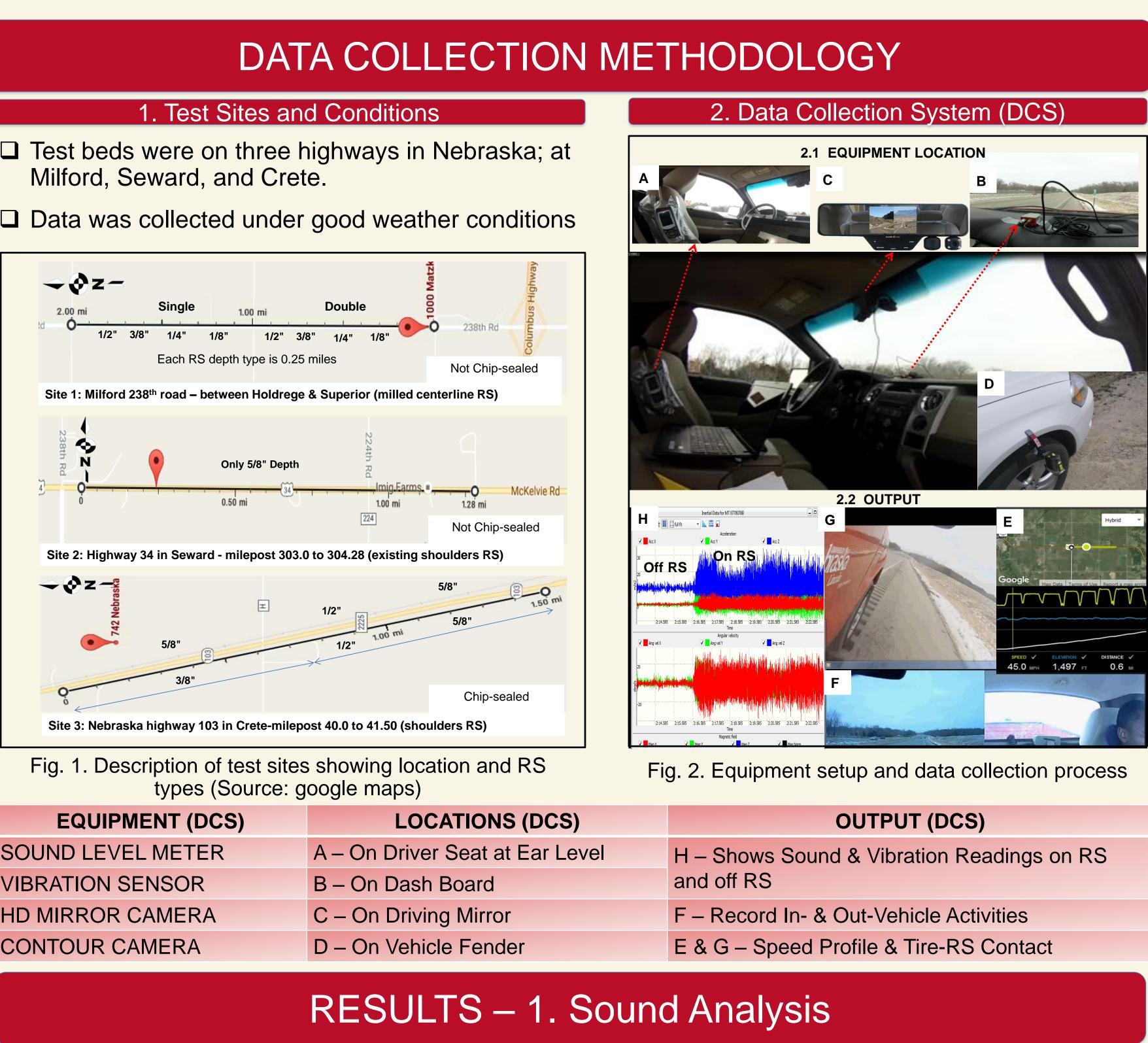
Design

✓ New RS guidelines for highways expected to be chip sealed in the future.

MEASUREMENT UNITS

- □ Sound was measured in an A-weighting logarithmic scale (dBA) that is known to mimic human hearing. A change >6 dBA is noticeable.
- □ Vibration was measured as the rate of change of motion in the vertical direction. A change of >0.5 m/s^2 is known to be uncomfortable.





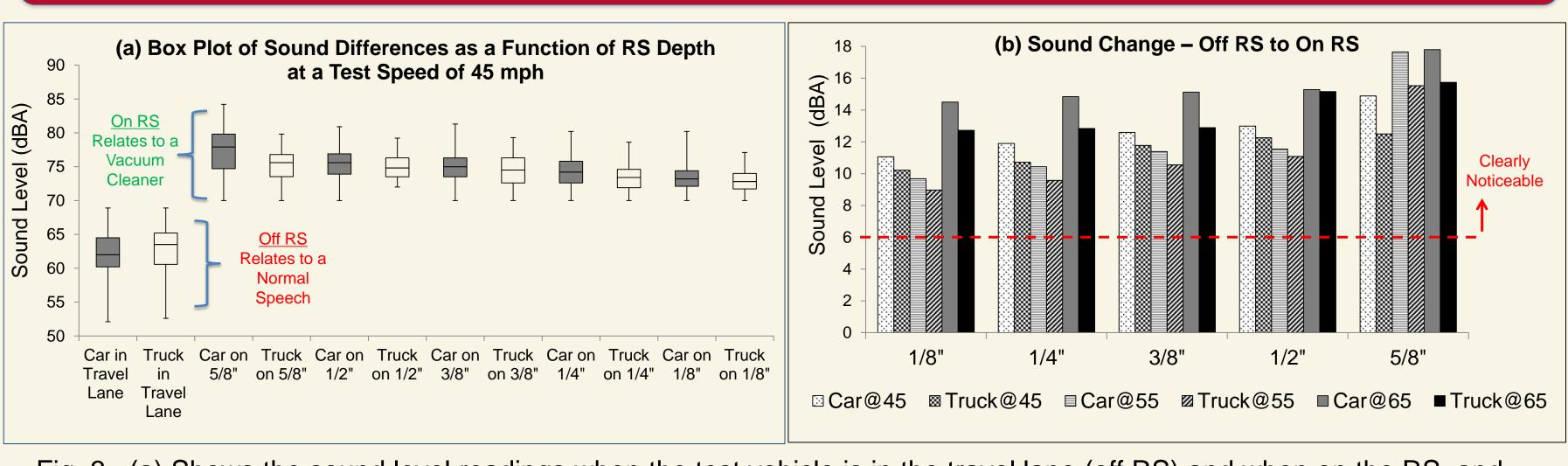
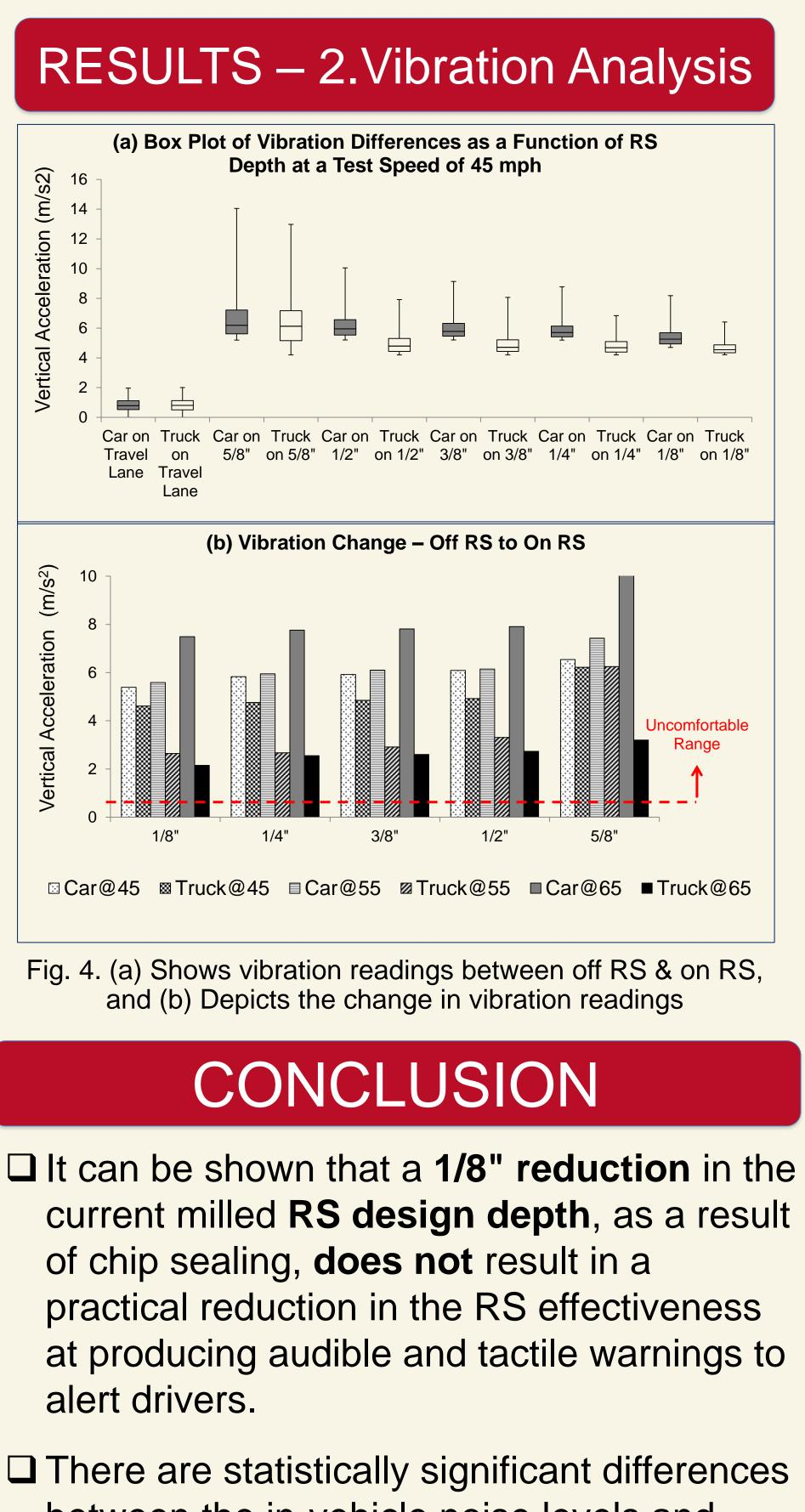


Fig. 3. (a) Shows the sound level readings when the test vehicle is in the travel lane (off RS) and when on the RS, and (b) Depicts the change in sound levels between when vehicle is off RS and on each RS depth at a specific speed

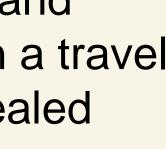
Ernest Tufuor, Ph.D. Student, & Laurence Rilett, Professor, Department of Civil Engineering

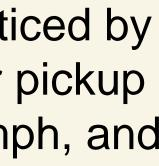


- between the in-vehicle noise levels and vibration levels when vehicles are in a travel lane (off RS) and when on a chip-sealed **RS**
 - ✓ The difference will be clearly noticed by an average driver using a car or pickup truck at speeds of 45 mph, 55 mph, and 65 mph.









Nebraska Lincoln