

Brigham Young University BYU ScholarsArchive

All Theses and Dissertations

2013-03-18

# Meta-Analysis of the Effectiveness of Biological and Non-Biological Treatments for Postpartum Depression

Sarah Jeung soon Christian Brigham Young University - Provo

Follow this and additional works at: https://scholarsarchive.byu.edu/etd Part of the <u>Psychology Commons</u>

#### BYU ScholarsArchive Citation

Christian, Sarah Jeung soon, "Meta-Analysis of the Effectiveness of Biological and Non-Biological Treatments for Postpartum Depression" (2013). *All Theses and Dissertations*. 3571. https://scholarsarchive.byu.edu/etd/3571

This Dissertation is brought to you for free and open access by BYU ScholarsArchive. It has been accepted for inclusion in All Theses and Dissertations by an authorized administrator of BYU ScholarsArchive. For more information, please contact scholarsarchive@byu.edu, ellen\_amatangelo@byu.edu.

Meta-Analysis of the Effectiveness of Biological and Non-Biological

Treatments for Postpartum Depression

Sarah Christian

A dissertation submitted to the faculty of Brigham Young University in partial fulfillment of the requirements for the degree of

Doctor of Philosophy

Scott Baldwin, Chair Michael Larson Mikle South Dawson Hedges Alan Hawkins

Department of Psychology

Brigham Young University

March 2013

Copyright © 2013 Sarah Christian

All Rights Reserved

# ABSTRACT

## Meta-Analysis of the Effectiveness of Biological and Non-Biological Treatments for Postpartum Depression

## Sarah Christian Department of Psychology, BYU Doctor of Philosophy

I provided an updated, comprehensive review of treatments for mothers diagnosed with postpartum depression. Studies included in this meta-analysis were single-group pre-posttest, non-randomized and randomized controlled studies published from 1986 to 2010 that included face-to-face psychotherapy and psychopharmacology as well as non-traditional methods such as exercise and nurse-assisted counseling. Fifty-three published studies were analyzed. The randomized studies showed a moderate to large effects ( $\overline{d} = 0.72$  to 1.25, k=9) when postpartum interventions were compared to a control condition, and smaller effects ( $\overline{d} = 0.3$  to 0.57, k = 13) to treatment as usual. When postpartum interventions were compared to each other there was small to no difference in effect sizes (k = 9). All of the non-randomized comparisons showed no significant difference, except when therapy was compared to treatment as usual ( $\overline{d} = 0.55$ , k = 2). Pre-post studies showed large effect sizes for therapy ( $\overline{d} = 0.95, k = 7$ ) and medication treatments ( $\overline{d} = 4.30, k = 5$ ). Influence analyses suggest that two studies had a large effect on aggregate effect sizes and heterogeneity statistics. Moderator and multivariate analyses were largely underpowered. Publication bias was not significantly related to outcome. Clinical implications for postpartum depression treatments and directions for future research were identified.

Keywords: postpartum depression, treatment outcome, psychotherapy, pharmacology, exercise, meta-analysis.

#### ACKNOWLEDGEMENTS

Graduate school has been a process of self-discovery and self-evaluation. As a part of this journey, I was fortunate to find, meet, and befriend people who supported my self-growth. First, I would like to thank Dr. Scott Baldwin for encouraging and supporting me through this dissertation process. His mentoring provided great insights that helped shape and enhance my professional, academic and personal life, and I am eternally grateful to him for giving me an opportunity to do research with him. His dedication to psychotherapy research and ability to use complex statistical models and software is inspiring. Second, I would also like to acknowledge Mikle South, Alan Hawkins, Dawson Hedges, and Michael Larson for their guidance and kindness. Third, I want to recognize and thank the efforts of Camille Whitby who assisted me with organizing and coding articles. Her efforts and commitment to this project was motivational and helped make this project become a reality.

Through this program I have met wonderful colleagues and friends that have each helped me find meaning, inner strength, and value by offering a listening ear and unconditional support. I want to especially thank Julia Hubbard, Sasha Mondragon, Arjan Berkeljon, Brian Hansen, Lisa Takara, and Jill Walker.

Lastly, my family has been a remarkable source of absolute love and inspiration by showing me what it means to work hard, lend a helping hand, embrace opportunities, and nurture growth. Their generosity, compassion, drive, optimism and resiliency are qualities that I am forever grateful to have received by them.

# Table of Contents

Abstract	ii
Literature Review	1
Postpartum criteria defined	1
Prevalence and Implications	3
Theories and Approaches of Treatment	4
Biological Interventions	4
Non-biological Interventions	7
Past Meta-Analyses on Postpartum Depression	9
Summary of Current Limitations in the Literature	12
Aims of Current Meta-Analysis	13
Methods	14
Literature search/Inclusion criteria	14
Development of Coding Manual	16
Inter-rater Reliability	18
Calculating Effect Sizes	18
Analysis	20
Results	22

Study Characteristics	22
All Treatment verus Control/Placebo in Randomized Trials	23
All Treatments versus Treatment as Usual in Randomized Trials	25
All Treatments versus Alternative Treatments in Randomized Trials	26
Psychological Interventions versus Control, TAU, Other therapies in Non-rand	lomized
Trials	
Medications versus Control or Therapy in Non-randomized Trials	
Combination versus Control or Medication in Non-randomized Trials	
Therapy in Pre-Post Trials	
Medication in Pre-Post Trials	31
Moderator Effects	
Multivariate Analyses	
Publication Bias	
Discussion	41
Treatment compared to control	41
Treatment compared to TAU	43
Treatment compared to another condition	44
Moderator and multivariate analyses	46
Limitations	46
Conclusion	47

References	49
Appendix A. Coding Manual	63
Appendix B. Articles to be coded in meta-analysis	71
Appendix C. Measure level codes	

# Meta-Analysis of the Effectiveness of Biological and Non-biological Treatments for Postpartum Depression

An estimated 20 percent of women suffer from Major Depressive Disorder at some point in their life making it a significant public health problem for women and their families (Seyfried & Marcus, 2003). The onset of depressive symptoms generally occurs during the childbearing years when women are having and raising children. Research has shown that the onset of depression "increases three-folds" within five weeks following delivery (Seyfried & Marcus, 2003, p. 231). Although the birth of a child is often a joyous occasion, it is also a time of great change in a woman's life. The demands of infant care, changes in family dynamics, and the couple relationship as well as the impact a new child has on work, social activities, and finances can all lead to significant stress (Seyfried & Marcus, 2003). These stressors may negatively impact the development of the infant, impair mother-infant attachment, and impair familial relationships (Field, 2010).

#### **Postpartum Criteria Defined**

In the Diagnostic and Statistical Manual – Fourth Edition (DSM-IV-TR, American Psychiatric Association, 2000), Postpartum depression (PPD) is not currently recognized as a separate diagnosis. Instead, the DSM-IV-TR recognizes mood problems during the postpartum period using a "with postpartum onset" specifier to several mood disorders including, Major Depressive, Manic or Mixed Episode of Major Depressive Disorder, Bipolar I Disorder, Bipolar II Disorder and Brief Psychotic Disorder. The International Classification of Diseases- Tenth Edition (ICD-10, World Health Organization, 1992) recognizes PPD as a separate diagnosis that occurs within six weeks after delivery and does not meet criteria for another mental disorder (Seyfried & Marcus, 2003).

Although the DSM-IV-TR defines PPD as a mood disorder that occurs four weeks after childbirth, research studies have defined PPD based on the standardized diagnostic criteria for depression (O'Hara & Swain, 1996). Hence, PPD is commonly referred to as a non-psychotic depressive episode that begins after delivery and persists for at least two weeks and results in some impairment in the woman's functioning (Yozwiak, 2010). Specifically, during the two weeks, the woman experiences depressed mood, lack of interest in pleasurable activities, appetite changes, sleep disturbances, fatigue, feelings of worthlessness, difficulty concentrating, and suicidal ideation (American Psychiatric Association, 2000). Women with PPD may also become preoccupied with infant well-being, the intensity of which may range from over-concern to delusions (American Psychiatric Association, 2000). Maternal attitudes toward the infant are highly variable but can include disinterest in the infant, fearfulness of being alone with the infant, or over intrusiveness that inhibits adequate infant rest. Women with PPD often also experience severe anxiety and even panic attacks (American Psychiatric Association, 2000).

#### **Other Postpartum Conditions**

About 15 to 85 percent of new mothers experience "baby blues" or "postpartum blues" symptoms, a well-known postpartum syndrome that has a different onset, duration, and symptom profile than PPD (Pearlstein, Howard, Salisbury & Zlotnick, 2009). Mothers who feel the blues normally begin three to four days after birth and feel better by day 10, which differs from PPD mothers who feel depressed four weeks after delivery. "Baby blues" refers to a "transient disturbance in mood" commonly characterized by mood liability and tearfulness (Seyfried &

Marcus, 2003, p. 232). This syndrome is not diagnostically classified in the DSM-IV-TR Manual and no well-established measures have been developed to assess for this syndrome.

In addition, the DSM-IV-TR applies "postpartum onset" as a modifier for brief reactive psychosis and other mood disorders. Postpartum psychotic symptoms are consistent with an affective disorder, and include symptoms such as extreme euphoria, mood instability, disorganized behavior, and poor judgment (Pearlstein et al., 2009). Symptom onset is often sudden and unexpected, usually occurring within 48 hours to two weeks after giving birth (Doucet, Dennis, Letourmeau & Blackmore, 2009). The major difference between postpartum psychosis and PPD is their symptomatology. Postpartum psychotic symptoms are more complex at onset and decrease after 90 days following delivery (Seyfried & Marcus, 2003).

#### **Prevalence and Implications**

Previous research reported non-psychotic PPD prevalence rates ranging from 10 to 20 percent (O'Hara & Swain, 1996). Known risk factors for PPD include a history of depression and a history of PPD episodes which increase the risk of having a subsequent postpartum episode (Altshuler, Cohen, Moline, Kahn, Carpenter, Docherty & Ross, 2001).

In addition to the considerable negative personal impact that PPD has on women, PPD also negatively impacts marital relationships (O'Hara & Swain, 1996). Men with partners who have PPD feel more depressed, exhibit aggressive tendencies, and have more psychological impairments compared to men with partners who do not have PPD (Roberts, Bushnell, Collings & Purdie, 2006). In turn, strained relationships can prolong the duration of PPD symptoms (Roberts et al., 2006). PPD and marital distress appears to contribute to a negative cycle, where distress may facilitate the onset and duration of PPD symptoms and these symptoms may contribute to an increase of marital distress. This implies that not only does PPD play a major

role in marital relationships but the stability of the partnership is also necessary for PPD symptoms to improve.

PPD may also detrimentally affect mother-infant attachment, and infant social and cognitive development (Burke, 2003). Depressed mothers tend to show flat affect, provide less stimulation, and are less responsive than non-depressed mothers. They also react more negatively and are unsupportive to their child's development (Burke, 2003). Thus, depressed mothers are less emotionally sensitive and less attuned to their infant's emotional state. These behaviors negatively affect an infant's cognitive development, mood regulation, and attachment to their mother. These serious implications make PPD an important mental illness to study because of the tremendous impact it has on the mother and support system, including child's development and familial relationships.

#### **Theories and Approaches of Treatment**

In what follows, I provide a review of the PPD literature explaining the different interventions and theories of treatment for PPD. I specifically highlight those approaches that I coded in this meta-analysis.

#### **Biological Interventions**

Antidepressants. Psychotropic medications for PPD include selective serotonin reuptake inhibitors (SSRIs) (e.g., Sertraline, Paroxetine, Fluoxetine, Citalopram), tricyclics (e.g., imipramine and nortriptyline), and other antidepressant drugs. Female mice studies have shown that abnormal mood disturbances are associated with the inability of a neurotransmitter, GABA, to adapt to hormone fluctuations during the highly vulnerable postpartum period (Maguire & Mody, 2008). In order to improve postpartum mothering behaviors and well-being of child, antidepressant medications are used to enhance mood-regulating neurotransmitters such as serotonin (Lerch-Haner, Frierson, Crawford, Beck & Deneris, 2008).

Although tricyclic antidepressants, SSRIs, and other antidepressant drugs have been shown to be effective in randomized control trials for the treatment of depression in men and in women of childbearing age, there are fewer well-designed studies among postpartum women. This may be due to concerns about potential adverse effects on the nursing infant when the mother uses an antidepressant medication in the perinatal or postpartum period. In a recent literature review conducted by Gjerdingen (2003), findings show that for most of the infants, drug exposure were either not detectable or very low. Seven out of seventy infants exposed to one of these drugs: Citalopram, Doxepin, Nefazodone, and Fluoxetine experienced adverse clinical outcomes (Gjerdingen, 2003). Given the various concerns regarding antidepressant treatment for breastfeeding women, the US Food and Drug Administration (FDA) has not approved any antidepressant for use during lactation.

**Estrogen therapy.** Another popular biological treatment is hormone therapy that treats PPD by increasing estrogen, estradiol, progesterone, and other female hormones levels in the mother. Women experience dramatic hormonal shifts with the birth of a child including decreased levels of endogenous glucocorticoids and estrogens, producing a transient hypoactivation of the hypothalamic-pituitary axis (HPA) that can last for months (Gjerdingen, 2003). Women who develop PPD usually have a more severe and prolonged suppression of the HPA (Cizza, Gold & Chrousos, 1997). In addition to the hypoactivation of the HPA, current research has shown that alpha and beta estrogen receptors located in the hypothalamus and other parts of the central nervous system may have benefits in controlling mood, cognition, and neuronal health (Studd & Panay, 2004). Research has shown that estrogen can increase the level of serotonin and in turn, improve mood (Studd & Panay, 2004). Therefore, the postpartum administration of hormones might be useful in blunting hormonal and mood declines in women who suffer from postpartum mood disorders.

**Bright light therapy.** Whereas bright light therapy has been shown to be an effective treatment for seasonal affective disorder and nonseasonal depression, it has also been shown to improve depressive symptoms for pregnant mothers who have major depression with no adverse effects (Oren, Wisner, Spinelli, Epperson, Peindl, Terman & Terman, 2002). Bright light therapy is believed to work by suppressing melatonin and producing serotonin (Corral, Wardrop, Zhang, Grewal & Patton, 2007). Although this treatment approach is not a first-line option, this treatment strategy may be an option for depressed women who do not respond to traditional approaches.

**Exercise.** In addition to the traditional biological approaches, non-traditional physiological modalities such as exercise have been suggested for decreasing PPD symptomatology. In PPD literature, pram-walking is a popular method of exercising which entails a group of mothers walking together while they carry or push their infant in a stroller. According to the Surgeon General's Report on Health and Physical Activity (1996), "regular participation in physical activity appears to reduce depression and anxiety, improve mood, and enhance ability to perform daily tasks throughout the lifespan" (p. 13). Physical activity has demonstrated effectiveness in helping to regulate the relationship between cortisol and adrenocorticotropic hormone (ACTH) which helps to regulate the HPA axis (Jolly, Elmore, Barnard & Carr, 2011). In addition, animal research has shown that exercise increases the frequency and rate of serotonin being "fired" within the brain and increases the level of tryptophan in the brain, which produces an amino acid used to manufacture serotonin (Jacobs,

1999). High levels of serotonin are associated with an elevated mood, which helps to decrease mild depressive symptoms.

#### **Non-Biological Interventions**

**Individual therapy.** Psychological approaches are considered less controversial than medication regimes and therefore represent the first line of treatment for PPD. Psychotherapies that are formatted for one-on-one therapy were found to be an effective treatment modality for PPD in five randomized controlled trials (Dennis, 2004). These treatments focus on major role transitions that occur in the postpartum period such as caring for an infant. It may also include processing any feelings related to anger, shame, and guilt as well as resolving marital disputes. Further, therapy can help mothers challenge feelings of inadequacy or incompetency about mothering (Zuehlke, 2007).

Psychotherapies that target interpersonal and/or current psychological problems related to general depression have been shown to be more effective than long-term analytic psychotherapies (Dennis, 2004). In the PPD literature, the two most common types of individual therapy are interpersonal and cognitive-behavioral. Interpersonal therapy (IPT) suggests that the primary problem is disturbed interpersonal relationships. For mothers with PPD, IPT sessions often concentrate on relational disputes, such as conflict with spouses or other family members, the relationship with the baby, role transitions, concerns about returning back to work, and issues of grief and loss. Cognitive-behavioral therapy (CBT) is another empirically supported treatment for PPD (Dennis, 2004). CBT is based on the premise that individuals have a dysfunctional view of themselves, especially as new mothers. CBT interventions would address unrealistic expectations about a mother's role change, motherhood, and attributional errors regarding the infant and their new self (Zuehlke, 2007).

**Group therapy.** Similar to individual therapy, group psychotherapy offers many of the same therapeutic advantages of individual therapy and also includes additional benefits. The group format encourages mutual support, reduces social isolation, fosters a sense of altruism, and promotes interpersonal learning (Yalom, 1995). Findings suggest that group therapy may be beneficial for PPD women who are seeking group support and who suffer from mild to moderate depression (Dennis, 2004).

In addition to a manualized group treatment approach, research demonstrated that peer support interventions are beneficial in treating mothers who have mild to moderate depression or for women who had no previous history of depression (Dennis, 2004). Social support is important to many new mothers who may lack an intimate confidant to talk to and feel socially isolated (Dennis, 2004). Research has shown that a lack of social support is a significant predictor of PPD. As such, a peer (mother-to-mother) support in a group modality for women experiencing PPD has been conducted in three treatment studies (Chen, Tseng, Chou & Wang, 2000; Fleming, Klein & Corter, 1992; Morgan, Matthey, Barnett & Richardson, 1997).

**Psychosocial counseling.** An alternative method to psychotherapy is psychosocial counseling by health visitors. The health professionals are trained in non-verbal encouragement and reflecting back the content made by the mother (Davies, Howells & Jenkins, 2003). Research has shown that having supportive relationships during the postpartum period could enhance a mother's feeling of well-being (Dennis & Hodnett, 2007). Further, several studies showed that non-directive counseling from health professionals are effective in decreasing PPD symptomatology compared to a control condition (Armstrong, Fraser, Dadds & Morris, 1999; Holden, Sagovsky & Cox, 1989; Wickberg and Hwang, 1996).

#### Past Meta-analyses on Postpartum Depression

Six meta-analyses examined treatment outcomes for PPD, which are summarized in Table 1. The majority of the meta-analyses examined the effectiveness of psychological and psychosocial treatments, whereas one examined biological treatments and another studied the effectiveness of exercise in the management of PPD. All of these meta-analyses only included studies of non-psychotic PPD individuals. They also focused on both randomized and nonrandomized studies that compared a treatment to a control condition or alternative treatment. Table 1

Authors	Topic	Number of Studies
Ray & Hodnett, 1998	Non-randomized studies comparing health visitor and professional support	2
Dennis, Ross, & Herxheimer, 1999	Randomized Control Trials (RCTS) of estrogen and progestogen intervention	2
Bledsoe & Grote, 2006	Pre/post and RCTs of psychotherapy, counseling, educational, group therapy, medication, medication plus therapy for PPD and depression during pregnancy	11
Cuijpers, Brannmark, & van Straten, 2008	RCTs and non-randomized studies of social support, psychosocial, psychological interventions	17
Daley, Jolly, & MacArther, 2009	RCTs and non-randomized studies of exercise	5
Dennis & Hodnett, 2009	RCTs and non-randomized studies of psychosocial and psychological interventions	9

Past Meta-Analyses Completed in the Area of Postpartum Depression

#### **Findings From Past Meta-Analyses**

Two meta-analytic reviews (Cuijpers, Brannmark & van Straten, 2008; Dennis & Hodnett, 2009) found psychosocial and psychological interventions are effective treatments for treating PPD. Psychological treatments when compared to a control condition has shown to have a moderate effect ( $\overline{d} = 0.61$ , k = 14) on depressive symptoms in women with PPD (Cuijpers, Brannmark et al., 2008).

The earliest meta-analysis contained two non-randomized trials comparing the effects of therapy with a psychologist or nurse to treatment as usual for depressed mothers (Ray & Hodnett, 1998). Results showed that depressive symptoms were significantly reduced in the groups receiving additional support (Odds-ratio (OR) = 0.34; 95% CI [0.17, 0.69]). Results of nine quasi-randomized studies showed professionally-facilitated support groups as well as structured psychological approaches such as CBT, IPT, and psychodynamic therapy were helpful in decreasing the likelihood of depressive symptomatology when compared to treatment as usual (Relative Risk (RR) = 0.70; 95% CI [0.60, 0.81], k = 9; Dennis & Hodnett, 2009).

However, there was no significant difference between one psychosocial intervention and another psychological intervention (Dennis & Hodnett, 2009). The group therapy outcome literature showed mixed results in regards to significant changes in symptom reduction for PPD, which may have resulted from differences in the structure and/or content of the group sessions. Thus, no definitive conclusions can be made regarding this modality (Gjerdingen, 2003).

Within the PPD literature, some researchers speculate whether alternative treatments to psychotherapy are effective treatment approaches. Given the hormonal and biological changes that occur after giving birth, some believe that biological causes are more prominent in PPD. However, few biological treatments have been conducted due to the medical concerns on infant

development. Cuijpers, Brannmark and van Straten's (2008) meta-analysis examined psychological treatments to other interventions including pharmacological treatment, systematic care, and pram-walking. Results showed that the other interventions had superior effects than psychological treatments ( $\overline{d} = .86$ , k = 3). However, heterogeneity was relatively high given that these interventions differed strongly from each other. Within the same meta-analysis, psychological treatments were compared to combined psychological and pharmacological treatments and showed no statistical difference in effect sizes ( $\overline{d} = -0.17$ ; 95% CI [-0.62-0.28], k = 2). Although there are no meta-analytic reviews focusing solely on psychopharmacology, there are several open-label and randomized trials that have shown antidepressant medication, especially SSRIs, to be effective in treating PPD (Dennis & Stewart, 2004). Aside from SSRIs, other antidepressant drugs such as Duloxetine, Buproprion, and Nortriptyline have demonstrated to be effective for PPD (Lanza di Scalea & Wisner, 2009). However, some randomized clinical trials compared medication to psychotherapy or a combination of medication plus psychotherapy showed mixed findings (Appleby et al., 1997; Misri et al., 2004).

One meta-analysis examined hormonal interventions. Findings showed estrogen therapy was associated with a greater improvement in depression scores than placebo among PPD women after four and 12 weeks post-treatment (Dennis, Ross & Herxheimer, 1999). Two recent reviews (Dennis & Stewart, 2004; Lanza di Scalea & Wisner, 2009) advocated for estrogen therapy with preliminary results from a recent pre-post study that demonstrated its effectiveness after eight weeks of treatment.

Finally, one meta-analysis examined the effectiveness of exercise for PPD (Daley, Jolly & MacArthur, 2009). Results showed that exercise reduced depressive symptoms when compared to a control group ( $\overline{d} = .81, k = 5$ ). However, the effect size decreased considerably

when the researchers excluded a trial that combined exercise with social support ( $\overline{d} = .42, k = 4$ ). This suggests that exercise alone appears to reduce some depressive symptoms but combining it with social support produces more of a reduction in symptomology.

#### **Limitations of Previous Meta-Analyses**

Previous meta-analyses had five major limitations. First, four of the meta-analyses examined only one type of approach and modality (i.e. exercise or hormone therapy; Cuijpers, Brannmark et al., 2008; Daley et al., 2009; Dennis et al., 1999). This limitation makes it difficult to compare these interventions with alternative treatments and make any generalized statements about effective treatments for PPD. Second, only three meta-analyses included both randomized and non-randomized studies, as part of their inclusion criteria (Cuijpers, Brannmark et al., 2008; Dennis et al., 2009; Ray et al., 1998). Although using a strict research design such as randomized controlled design strengthens internal validity allowing for stronger conclusions about effect sizes, valid inferences using other types of designs can be made about the impact of a given intervention. Given that PPD outcome research is relatively new, non-randomized and pre-post studies are useful in strengthening results from randomized studies and by finding unique treatments that have not been mainstreamed. Third, one meta-analysis did not review all possible studies that met inclusion criteria but instead limited their search to a specific time frame (Bledsoe & Grote, 2006). They also broadly defined PPD to include pregnant mothers, which blurs the line that defines the onset of PPD after birth (Bledsoe & Grote, 2006). Fourth, three of the meta-analyses did not use a random effects analysis, perform tests of heterogeneity, perform moderator analyses, or investigate publication bias (Dennis et al., 1999; Dennis & Hodnett, 2009; Ray & Hodnett, 1998). In addition, one meta-analysis included randomized, nonrandomized and pre-post studies, but did not perform separate analyses for the various research

designs or adjust for effect sizes that were dependent on other subsamples making the interpretation of the combined effect difficult to interpret (Bledsoe & Grote, 2006). Fifth, five of the meta-analyses reported effect sizes primarily on depression measures (Bledsoe & Grote, 2006; Cuijpers, Brannmark et al., 2008; Daley et al., 2009; Lumley, Austin & Mitchell, 2004; Ray et al., 1998). Although depression is an important factor to examine, PPD also impacts other parts of a mother's life including parenting style, marital relationship, and health, which were overlooked in these meta-analyses.

#### **Aims of Current Meta-Analysis**

This meta-analysis was designed to address the limitations of previous meta-analyses in the PPD literature. Specifically, this meta-analysis has four aims:

[Aim 1] This meta-analysis updated the literature on PPD treatment outcome by including all primary studies from 1986 to 2010, which included biological and non-biological treatment approaches. This comprehensive approach to collecting PPD studies allowed me to identify which treatment interventions were most effective for PPD and make conclusions about which specific treatment characteristics (e.g. psychologist versus nurses) moderate the efficacy of interventions for mothers who suffer from PPD.

[Aim 2] This meta-analysis compared the outcomes of between-group designs that compare a treatment condition to a control or an alternative treatment as well as a single-group pre-posttest that examined changes in the treatment condition over time. Examining different research designs allowed me to broaden my results and infer on the effectiveness recent and/or common treatments have on treating PPD symptoms.

[Aim 3] This meta-analysis explored a wider range of moderators. I looked at participant characteristics (e.g. marital status), format of treatment, types of outcome measure (e.g.

depression, marital, infant development), and attrition between conditions. I also used up-to-date meta-analytic statistical procedures (e.g., random effects, tests of heterogeneity, moderator analysis). These methods allowed me to make a wider-range of conclusions integrating other study variables, which were not examined in previous meta-analyses.

[Aim 4] As a result this meta-analysis provided information that future PPD outcome research can use to improve and expand as we learn more about PPD. In addition, this meta-analysis also strives to become a resource and clinical tool for clinicians, nurses, and doctors who treat mothers with PPD.

#### Method

#### **Literature Search**

Selection of studies. I used two methods for identifying potential studies to include in this meta-analysis. First, studies were identified by performing an electronic search on *Cochrane Library, MEDLINE, PsycINFO, Dissertation Abstracts, PsycEXTRA* and *Social Work Abstracts* for randomized, non-randomized and pre-posttest designs published by December 2010. I used the following search terms: postpartum depression (e.g., postpartum depression OR PPD OR postnatal depression) and outcome studies (psychotherapy OR outcome OR psychopharmacology OR medications OR therapy OR intervention OR drug therapy OR medications). Second, I searched reference lists of previous literature reviews, meta-analyses, or studies of the treatments for PPD. However, I did not contact researchers for unpublished studies. I retrieved a total of 766 articles published in the years 1982 to 2010 and included 66 studies in this meta-analysis.

**Inclusion criteria.** To be included in the present meta-analysis, studies had to (a) compare the outcome of a psychological, psychopharmacological, physiological, psychosocial

and alternative interventions given to adult female participants with non-psychotic PPD against a control condition or another active intervention, or (b) measure an intervention across time (prepost study). All included studies must have mothers meeting diagnostic criteria for PPD either using a clinical interview and/or standard self-report questionnaire. All included studies were in English.

**Exclusion criteria.** I excluded studies that included females with other postpartum conditions (e.g., postpartum blues) and comorbid diagnoses (e.g. affective, psychosis, alcoholism) to ensure that studies solely focused on PPD symptoms. Studies only focusing on infant development and interaction effects of medication on breastfeeding were not included. Retrospective case studies and prevention studies were also excluded. All decisions regarding which studies to be included in the present study were made before examining the outcomes of individual studies. I coded all outcome measures possible in terms of effect size and then aggregated them into categories. Figure 1 describes the selection of studies.

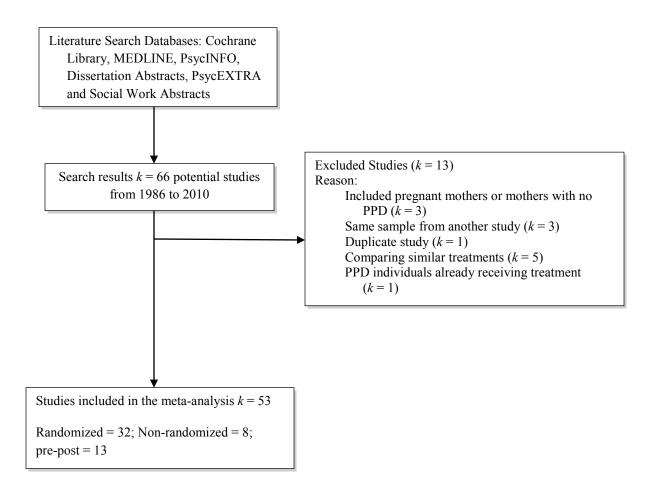


Figure 1. Flow chart describing the identification and selection of studies.

#### **Coding Manual**

**Study level codes.** I used seven items to code information at the study level (see Appendix A). The first two codes identify basic information about each study: (a) *Year of Study*, (b) *Study Design*: pre-posttest, non-randomized or randomized. The remaining codes distinguish participant characteristics based on method of recruitment that are unique to each study: (c) *Initial Assessment of PPD:* when was mother diagnosed with PPD, (d) *PPD diagnostically defined for study recruitment:* using self-report measures, screeners or clinical interview, (e) *Method of Recruitment:* how was the mother recruited to the study, (f) *Proportion of Single*  *Mothers in sample* and (g) *Proportion of Married/Cohabiting Mothers in sample*. These codes were used to provide a general demographic overview of the participants that were included in this meta-analysis. In addition, the proportion of single and married mothers in a sample was used as a moderator.

**Comparison level codes.** I used 18 items to code information at the comparison level. The following codes identify which treatments and treatment characteristics were most effective for treating PPD: (a) *Treatment Type:* theory or treatment used in the study, (b) *Comparison Type:* theory or treatment used as the comparison, (c) *Format of Treatment in Treatment Condition /Comparison Condition:* nature of the delivery of the treatment, (d) *How was treatment administered in Treatment/ Comparison conditions:* who conducted treatment, (e) *Number of subjects assigned to treatment condition*, (f) *Number of subjects assigned to comparison condition*, (g) *Attrition Number in Treatment/ Comparison Condition*, (h) *Duration of Treatment in Number of Weeks in Treatment/ Comparison Condition*, (i) *Duration of Treatment in Number of Sessions in Treatment/ Comparison Condition*, (j) *Length of Sessions in the Treatment/ Comparison Condition*, and (k) *Length of time participant was on medication in Treatment/ Comparison condition*.

**Measure and effect size level codes.** I used five items to code information concerning measures and effect sizes within a study. Specifically, examining measure rater (e.g., self, clinician report), timing of assessment (e.g., post-test or follow-up), timing of follow-up, outcome measures, and broad categorization of measures (e.g., depression, anxiety, infant development).

#### **Inter-Rater Reliability**

Inter-rater reliability was assessed by two raters (including the author) who independently coded the above codes using 10 randomly selected studies. Reliability was assessed using the Kappa statistic for categorical variables and a Pearson's correlation for continuous variables. Five treatment-control and five pre-posttest comparison studies were selected to code all outcome measures and effect sizes from each study. Codes that had unacceptably low inter-rater reliability were identified, discussed, rewritten, and recoded on 10 additional studies, and their reliabilities were recomputed. This process was followed until sufficient reliability was found for each code (kappa and Pearson's correlation were greater than .75). Inter-rater agreement for categorical variables using kappa ranged from .84 to 1.00. For continuous variables, the Pearson's correlation between raters ranged from r = .76 to 1.00. Given that kappa and Pearson's correlation were greater than .75, there is sufficient reliability among raters that goes beyond chance. Therefore, all variables in the coding manual were sufficiently reliable to proceed. All studies were coded by the raters independently and any disagreements were settled via mutual consensus.

#### **Calculating Effect Sizes**

Separate meta-analyses were conducted for: (a) single-group pre-posttest designs, (b) non-randomized designs and (c) randomized controlled trials, as shown in Table 2.

# Table 2

Each research design is matched with a corresponding comparison that was computed for an effect size.

Research Designs			
Comparisons	Randomized	Nonrandomized	Pre-post designs
Treatment 1 vs. Control	Х	Х	
Treatment 1 vs. Treatment 2	Х	Х	
Time 1 vs. Time 2			Х

To calculate the effects of two independent groups, I used the standardized mean difference statistic. When possible, this statistic was computed directly using Hedges' *g* (Hedges & Olkin, 1985, Equation 3, p. 78):

$$g = \frac{\overline{X}_1 - \overline{X}_2}{Sp}$$

where  $\bar{X}_1$  and  $\bar{X}_2$  are the means for groups 1 and 2, respectively, and  $S_p$  is the pooled standard deviation. The pooled standard deviation was calculated as follows (Hedges & Olkin, 1985, p. 79):

$$S_{pooled} = \sqrt{\frac{s_1^2(n_1 - 1) + s_2^2(n_2 - 1)}{n_1 + n_2 - 2}},$$

where  $n_1$  and  $n_2$  are the sample sizes and  $s_1^2$  and  $s_2^2$  are the variances for groups 1 and 2, respectively. For pre-post designs, a standardized mean gain effect size was calculated using Becker (1988) model:

$$g = (X_{post} - X_{pre}) / SD_{pre},$$

where  $X_{post}$  and  $X_{pre}$  are mean scores on a single outcome variable, SD <sub>pre</sub> is the pre-test standard deviation. When the means and standard deviations are not available, *g* was estimated by using methods described in Shadish, Robinson, and Lu (1999). Where results are reported only as not significant *g* = 0.00 was coded conservatively. Only seven studies did not report effect sizes for certain comparisons, and these comparisons were coded as zero. When results are reported only as significant, *g* was calculated assuming *p* = .05. Hedges and Olkin's correction was applied to all effect sizes because it corrects for small sample bias, using this formula (Hedges & Olkin, 1985, p. 81):

$$d = \left(1 - \frac{3}{4N - 9}\right)g$$

The corrected effect size d rather than g was used in all of the analyses (Baldwin & Shadish, 2011). To ensure that each study only contributed a single effect size to each analysis I aggregated measures within a study.

#### Analysis

Once study-level effect sizes were computed, the effect sizes were aggregated across studies. Studies in a meta-analysis are drawn from populations of studies that systematically differ from each other, therefore a random effects model was used to combine, analyze, and generalize the resulting effect sizes allowing for generalizations beyond the studies included in the model. In this meta-analysis, I accounted for study variance and precision using a weighted average effect whereby larger studies influence the average effect size more than small studies because they produce more precise effect size estimates (Baldwin & Shadish, 2011). Forest plots were used to graphically represent both study-level effect sizes and aggregate information. In

addition to interpreting the average effect, Q and  $I^2$  was calculated for each weighted effect size in order to test for between-study heterogeneity and interpret the proportion of variance between studies, respectively (Baldwin & Shadish, 2011).

**Moderator analysis.** Between-study heterogeneity may be closely associated with a covariate variable (Baldwin & Shadish, 2011). For instance, attrition in a pharmacological treatment may be higher than attrition in a therapy intervention, which may impact the aggregated effect size. A moderator analysis can examine whether one variable influences the causal relationship between two other variables – treatment condition (e.g. hormonal treatment versus control) and treatment outcome (Baldwin & Shadish, 2011). A meta-regression model was used to test moderator hypotheses for continuous and categorical variables such as attrition between treatments, administration of treatment, and proportion of single to married females. In addition, a multivariate analysis was used to examine effect sizes for depression measures and all other broad measures.

**Publication bias.** I assessed publication bias using three methods. First, funnel plots and contour enhanced funnel plots were used to depict the potential presence of publication bias. When effect sizes are plotted against the standard error, a symmetrical funnel is usually formed in the absence of publication bias, while a skewed asymmetrical funnel suggest that small and negative effects were not present in the results (Baldwin & Shadish, 2011). Second, Begg's test and Egger's test were used to determine if there was a significant correlation between the effect estimates and their variances. Third, trim-and-fill analyses were used to provide an estimate of the number of missing studies as determined by the funnel plot, and subsequently inputting the presence of missing studies to yield an unbiased pooled estimate (Sterne & Harbord, 2004). In both the funnel plots and trim-and-fill analyses, asymmetry can sometimes occur for other

reasons such as heterogeneity between studies due to sample size or chance (Baldwin & Shadish, 2011). These methods have low sensitivity in a meta-analysis that has fewer than 10 trials; therefore, I analyzed comparisons that had more than 9 trials. All analyses, including the publication bias analyses, were conducted using *Stata* software.

#### Results

#### **Study Characteristics**

Of the 53 studies that were included in the analysis, 32 were randomized trials (60%), 8 were non-randomized trials (15%), and 13 were pre-post studies (25%). This meta-analysis included a variety of PPD treatments: 58% were psychological interventions (IPT, CBT, M-ITG); 14% were psychosocial interventions (non-directive counseling, support group); 10% consisted of a combination of treatments (exercise and social support); 9% focused on pharmacological treatments (estrogen, antidepressants); 6% were other biological interventions (bright light therapy, exercise); and 3% were specialized treatments (day hospital, repetitive TMS). The treatment format ranged from group therapy format (26%), individual therapy (24%), medication/ hormone treatments (19%), combination treatments (11%), home visits (10%), exercise (7%), and phone therapy (3%). Treatment was administered either by a psychologist (48%), other professional (21%), nurse/midwife (9%), health worker (8%), psychiatrist (7.7%), self (5%), no person administered treatment (1%), and nursing student (0.3%). Length of treatment ranged from 4 to 44 weeks, with an average of 10 weeks. Duration of treatment in number of sessions ranged from 1 to 64, with an average of 12 sessions and each session averaging 68 minutes. Interpersonal therapy (IPT) was the most common psychological intervention (n = 7), followed by Cognitive-Behavioral therapy (CBT) (n = 5), Mother-Infant Therapy group (M-ITG) (n = 3), and psychodynamic therapy (n = 2). For individuals who were

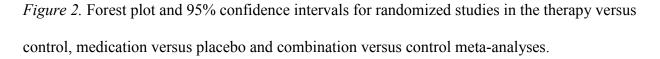
taking medication, the length of treatment ranged from 42 to 168 days with a mean average of 87 days.

All of these studies included mothers who were diagnosed with PPD and were recruited into the studies by completing a clinical interview and/or self-report measures. 55% of the women with postpartum depressive symptomatology were assessed using only self-report measures such as Edinburgh Postnatal Depression Scale (EPDS), 42% completed a screening measure and clinical interview, 2% were assessed using a screening questionnaire over the phone, and 1% were assessed only by a diagnostic interview. Mothers were diagnosed with PPD as early as 6 days after giving birth and continued to exhibit PPD symptoms as late as 120 weeks after delivery, with an average of 16 weeks. 41% of mothers were recruited by a combination of referrals, followed by doctor (26%), hospital unit (24.7%), other referrals (6.9%), advertisement (0.9%), and midwife (0.5%). 39 studies reported information regarding the marital status of subjects. Single mothers were defined as mothers who were unmarried, living alone, separated or divorced, which ranged from 63% to 100% in these studies. 16% of all studies (n = 10) only involved single mothers. Married or cohabiting mothers were a smaller percentage of the sample, ranging from 0% to 37% in these studies.

#### **Overall Aggregate Effects**

All treatments versus control or placebo in randomized trials. Nine studies randomized participants to either a PPD treatment condition or to a control (placebo) condition. Figure 2 displays a forest plot of the aggregated study-level effect sizes (across measures) and 95% confidence intervals for each study, along with the citation, confidence interval and numerical effect size. Study-level effect sizes are represented by squares, where the size of the square represents the weight of the study in the analysis. When studies have a large sample size the square is larger than studies with smaller sample sizes.

Study	ES (95% CI)
Combination tx vs. control	
Armstrong & Edwards, 2003 -	→ 1.26 (0.29, 2.22)
Subtotal (I-squared = .%, p = .)	1.26 (0.29, 2.22
Therapy vs. control	
Chen, Tseng et al., 2000	0.36 (-0.15, 0.8
Clark et al., 2003	0.47 (-0.35, 1.2
Holden et al., 1989 -	• 0.74 (0.17, 1.31
Meager & Milgrom, 1996	<b>1.16 (0.07, 2.25</b>
O'Hara et al., 2000	0.91 (0.49, 1.32
Ugarriza, 2004	• 1.77 (0.53, 3.02
Subtotal (I-squared = 21.1%, p = 0.275)	0.76 (0.46, 1.06
Medications vs. placebo	
Gregoire et al., 1996	• 0.70 (0.18, 1.22
Yonkers et al., 2008 -	• 0.73 (0.25, 1.21
Subtotal (I-squared = 0.0%, p = 0.943)	0.72 (0.36, 1.07



A moderate to large effect was found favoring psychological therapies ( $\overline{d} = 0.76, p < .01$ , 95% CI [.46-1.06]), pharmacological or estrogen interventions ( $\overline{d} = 0.72, p < .01, 95\%$  CI [.36-1.07]) and combination of exercise and social support interventions (d = 1.26, p < .01, 95% CI [.29-2.22]) when compared to a control or placebo condition. Homogeneity for psychological

therapies Q(5) = 6.63, p = .28,  $\tau^2 = 0.03$  and  $I^2 = 21\%$  and medication interventions Q(1) = 0.01, p = .94,  $\tau^2 = 0$  and  $I^2 = 0\%$  were accepted suggesting that the variability in effect size estimates is due to sampling error within studies. Homogeneity for combination treatments was not computed because there was only one study.

All treatments versus treatment as usual in randomized trials. Thirteen studies randomized participants to a PPD intervention or treatment as usual (TAU). Figure 3 displays the random effects weighted-average effect size comparing any treatment for PPD to TAU.

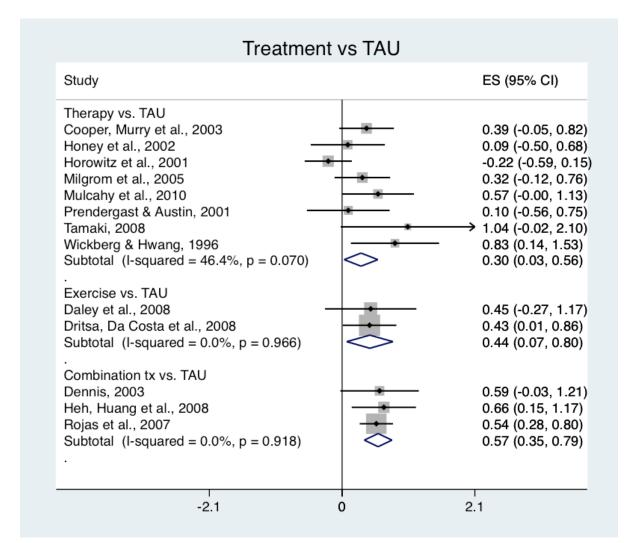


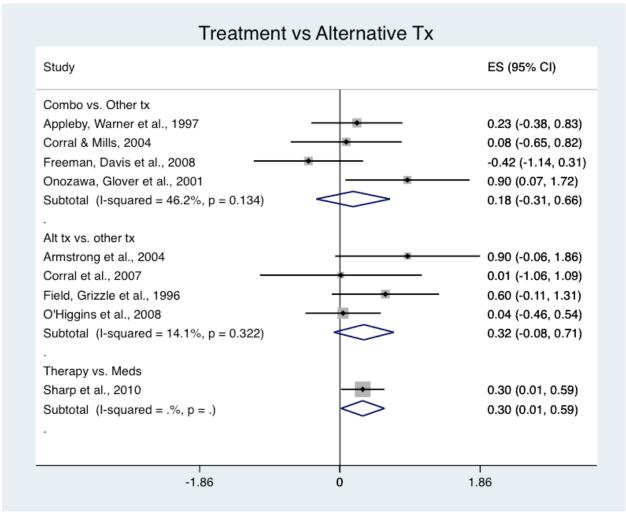
Figure 3. Forest plot and 95% confidence intervals for randomized studies in the therapy versus

TAU, combination versus TAU and exercise versus TAU meta-analyses.

The average effect size for therapy compared to TAU was  $\overline{d} = 0.31$  (p < .05, 95% CI [.06-.55]). Homogeneity of effect sizes was not significant, Q(8) = 13.37, p = .1,  $\tau^2 = 0.05$  and  $I^2 = 40.2\%$ , indicating that 40.2% of the variance among effect sizes is caused by heterogeneity between studies. There were three studies that compared TAU to a combination of interventions (e.g. telephone peer support, multicomponent intervention, and exercise plus social support). A moderate effect was found favoring combined treatments ( $\overline{d} = 0.57$ , p < .01, 95% CI [.35-.79]) as well as exercise ( $\overline{d} = 0.44$ , p < .05, 95% CI [.07-.80]) to TAU. Homogeneity of effect sizes for these two interventions was accepted and the between-studies variance component for both comparisons was  $I^2 = 0\%$ .

Eight studies reported follow-up data after 4 to 244 weeks post treatment. The weightedaverage effect size comparing therapy to TAU showed a small effect ( $\overline{d} = 0.28$ ). Homogeneity was not significant, Q(5) = 7.51, p = .19,  $\tau^2 = 0.03$  and  $I^2 = 33.5\%$ , showing that 33% of the variance in effect sizes was between studies. There was a moderate effect favoring exercise to TAU ( $\overline{d} = .44$ ), but there was no difference between combination treatments and TAU at follow-up. The treatments that seemed most effective were exercise (Dritsa et al., 2008), IPT therapy (Mulcahy et al., 2010), CBT group counseling, and CBT individual counseling (Milgrom et al., 2005).

All treatments versus alternative treatments in randomized trials. Sixteen studies examined different approaches to treating PPD against other PPD interventions. Figure 4 displays a forest plot of the study-level effect sizes and the aggregative effect size.



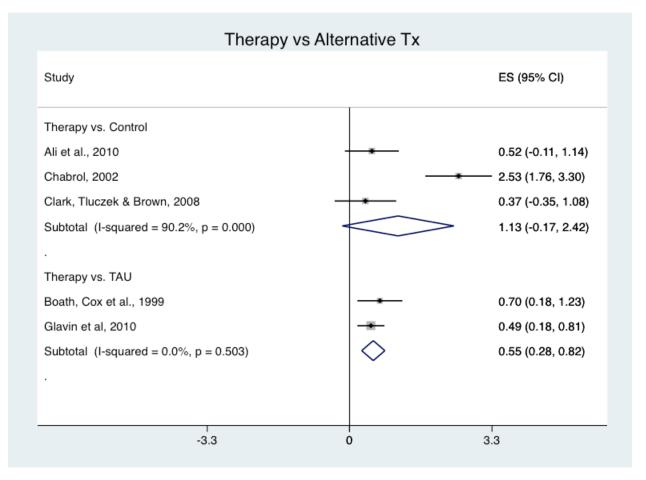
*Figure 4*. Forest plot and 95% confidence intervals for randomized studies in the alternative treatments versus other treatment, combination versus other treatments, and therapy versus medication meta-analyses.

There were two comparisons that reported no significant difference: alternative interventions (e.g. exercise, bright light, baby massage) versus other treatments, and combination treatments versus alternative treatment. Homogeneity of effect size was not significant in each of the comparisons. Combination treatment comparison had the largest between-studies variance component which was  $I^2 = 46.2\%$  followed by alternative treatment comparison with  $I^2 = 14.1\%$ . Therapy versus medication comparison had one study that compared antidepressants to non-

directive counseling (Sharp et al, 2010), and found a significant effect size of d = 0.30 (p < .05, 95% CI [.02-.59]). Although this is a small effect, it suggests that women in the antidepressant group showed slight improvement compared to women in the listening visit group. Given that there was only one study, heterogeneity was not computed.

One study examined follow-up after 52 weeks post treatment. Results showed no difference found when baby massage was compared to support group after 52 weeks post treatment (O'Higgins et al., 2008).

**Psychological interventions versus control, TAU, other therapies in non-randomized trials**. Six studies were used to compare psychosocial and psychological interventions to either a control, TAU, or alternative therapy condition. The psychological and psychosocial interventions that were used in these studies included home visits, non-directive counseling, and Mother-Infant Therapy.



*Figure 5*. Forest plot and 95% confidence intervals for non-randomized studies in the therapy versus control, and therapy versus TAU meta-analyses.

The comparison between psychological treatments and control groups showed no statistical significant difference (Figure 5). However, there was one study (Chabrol, 2002) that had an abnormally large effect size influencing the mean effect and homogeneity tests. This study had a prevention intervention that was conducted prior to mothers giving birth, and mothers who continued to exhibit PPD symptoms were given the home visit intervention. When I conducted a "leave-one-out" analysis the effect size was still not significant but the homogeneity test was not significant and the between-studies variance decreased significantly from  $I^2 = 90.2\%$  to  $I^2 = 0\%$ , which showed that there was no noticeable between-studies variance.

The comparison between psychological treatments and TAU showed a moderate effect size difference with  $\overline{d} = 0.55$  (p < .001, 95% CI [.28-.82)]. Homogeneity of effect size was not significant, Q(1) = 0.45, p = .50, although power is low with only two studies.

There was only one study that reported follow-up data. One follow-up study that compared therapy to TAU showed no significant difference after 35 weeks post treatment (Glavin et al., 2010).

Medications versus control or therapy in non-randomized trials. Two nonrandomized studies examined PPD individuals who were in a pharmacological treatment or to either a control or psychological treatment. The effect size comparing medication to control was d = -0.79 (p = .14, 95% CI [-1.84-.27]), showing no difference between individuals in the drug treatment group or control group. In addition, there was no significant difference between therapy and medication with d = 0.14, (p = 0.85, 95% CI [-1.38-1.66]. Between-study heterogeneity could not be computed with only one study in each of these comparisons.

**Combination versus control or medication in non-randomized trials.** Two studies (Highet & Drummond, 2003; Pearlstein et al., 2006) examined individuals who were non-randomized to a combination of therapy and pharmacological condition or to either a wait-list control or medication condition. Both of these comparisons displayed no significant difference with the average effect size for control was d = 0.41 (p=.21, 95% CI [-.24-1.05]) and medication was d = -0.52 (p = .5, 95% CI [-2.98-1.05]). Since there was only one study for each comparison, between-study heterogeneity was not computed.

**Therapy in pre-post trials.** Seven single-group pre-posttest studies examined psychological interventions primarily CBT and IPT therapies in a group format (Craig et al., 2005; Morris, 1987; Muzik et al., 2001; Reay et al., 2006). Figure 6 shows a forest plot of

random effects weighted-average effect size for psychological intervention with  $\overline{d} = 0.95$ (*p*<.001, 95% CI [.67-1.23]), showing a large effect post treatment. Homogeneity of effect size was not statistically significant Q(6) = 5.53, p = .47,  $\tau^2 = 0$  and  $I^2 = 0$ %, indicating that all variability in effect size estimates is due to sampling error rather than between study variability.

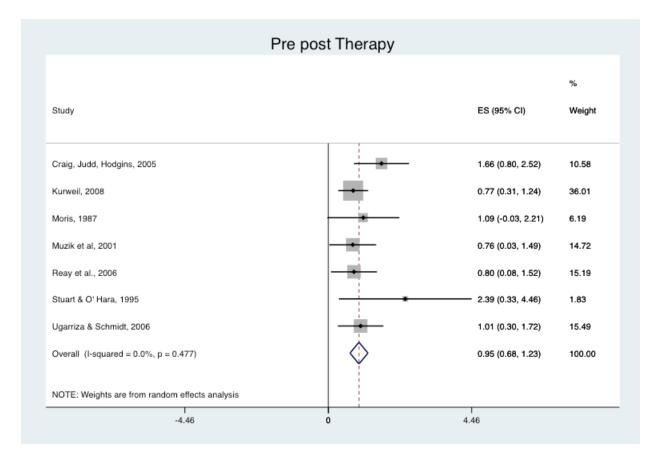


Figure 6. Forest plot and 95% confidence intervals for pre-post therapy studies.

Follow-up results from three studies (Craig et al., 2005; Muzik et al., 2001; Reay et al., 2006) after 6 to 24 weeks post treatment showed that therapy maintained its effectiveness with  $\overline{d} = 0.99 \ (p < .01, 95\% \text{ CI } [.25-1.73]).$ 

Medication in pre-post trials. Five pre-posttest studies examined pharmacological interventions including hormone treatment, norepinephrine, SSRIs and other antidepressants. Figure 7 presents the random effects weighted-average effect size was  $\overline{d} = 4.30$  (*p*<.001, 95%)

CI [1.66-6.93], showing a significantly large effect post treatment. Homogeneity of effect size was significant, Q(4) = 82.04, p < .001, indicating more between-study variability than what would be expected from sampling error. The between-studies variance component was  $\tau^2 = 8.05$  and  $I^2 = 95.1\%$ , indicating that 95.1% of the variability among effect sizes is between studies.

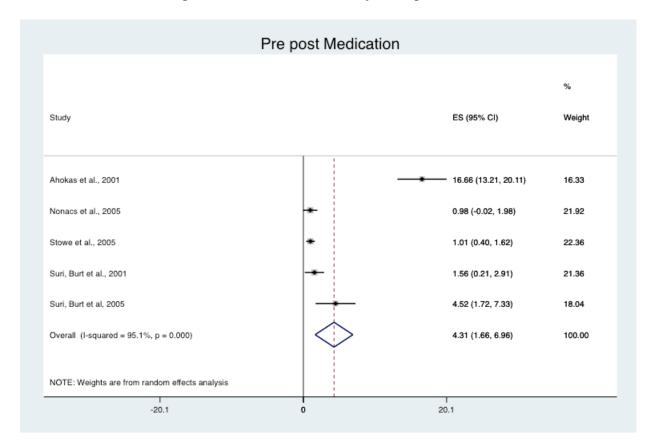


Figure 7. Forest plot and 95% confidence intervals for pre-post medication studies.

As with the overall analysis, I used a "leave-one-out" analysis to identify highly influential studies. One study in particular (Akohas et al., 2001) had an unusually large effect size influencing both the mean effect size and the homogeneity tests dramatically. Although this study appears to have an appropriate methodological design, it was the only pre-post hormone patch study. When this study was left out of the analysis, the aggregate effect size was still significant with  $\overline{d} = 1.38$  (p < .001, 95% CI [.55-2.22]). The between-studies variance component decreased substantially to  $\tau^2 = 0.35$  and  $I^2 = 51.7\%$ , indicating that half of the variance is accounted for by that study. Homogeneity of effect size was not significant, Q(3) = 6.21, p = .1. None of these studies reported follow-up data.

#### **Moderator Effects**

Univariate analyses. I used meta-regression to explore whether the following study characteristics moderated effect size: attrition between conditions, administration of treatment, and proportion of single to married females. Attrition was calculated by using the difference score between two treatments. Tables 3, 4, and 5 provide descriptive statistics for the moderators. Moderator analyses were not computed for comparisons in non-randomized trials and pre-post trials because there were not enough observations to complete the analyses. Tables 6, 7, and 8 present the results of the moderator analysis for PPD treatments compared to a control, TAU or alternative treatment. All of these moderators were not significant predictors of effect size for any comparison.

Tables 3, 4, and 5 provide descriptive details about these moderators.

#### Table 3

Means and Standard Deviations for Attrition as a Moderator Analysis

Comparison	Tx Mean	Tx SD	Comp Mean	Comp SD
Therapy vs. TAU	4.81	5.07	2.88	3.48
Therapy vs. control	3.33	4.5	3.33	3.32
Alt tx vs. Alt tx	1.25	1.5	1.75	2.36
Combination vs. Alt tx	4.16	3.11	3.08	2.16

Comparison Single Mean Single SD Married Mean Married SD Therapy vs. TAU 0.887 0.083 0.113 0.084 Therapy vs. control 0.948 0.061 0.052 0.061 Alt tx vs. Alt tx 0.903 0.085 0.096 0.085 0.165 Combination vs. Alt tx 0.835 0.126 0.126

Means and Standard Deviations for Proportion of Single to Married Females as a Moderator Analysis

# Table 5

Means and Standard Deviations for Administration of Treatment as a Moderator Analysis

Comparison	Tx Mean	Tx SD	Comp Mean	Comp SD
Therapy vs. TAU	2.33	2.23	4.66	3.20
Therapy vs. control	3	2	7	0
Alt tx vs. Alt tx	6	2.31	6	2.31
Combination vs. Alt tx	3.75	2.87	3.5	3

Comparison	Coefficient	SE	р	95% CI	$I^2$	Observations
Therapy vs. TAU	0.01	0.02	.49	-0.03-0.05	41.09%	9
Therapy vs. control	0.08	0.05	.15	-0.05-0.21	0%	6
Alt tx vs. Alt tx	0.17	0.19	.46	6397	23.98%	4
Combination vs. Alt tx	0.17	0.09	.20	-0.21-0.54	0.72%	4

Moderator Analysis for Attrition in Randomized Studies

# Table 7

Moderator Analysis for Proportion of Single to Married Females in Randomized Studies

Comparison	Coefficient	SE	р	95% CI	$I^2$	Observations
Therapy vs. TAU	0.96	0.80	.28	-1.09-3.02	0%	7
Therapy vs. control	1.73	1.49	.33	-3.01-6.47	0%	5
Alt tx vs. Alt tx	-1.73	2.64	.63	-35.35-31.88	50.91%	3
Combination vs. Alt tx	0.74	1.35	.64	-5.06-6.54	60.12%	4

Comparison	Coefficient	SE	р	95% CI	$I^2$	Observations
Therapy vs. TAU	-0.02	0.035	.68	-0.11-0.08	0%	6
Therapy vs. control	0.29	0.14	.12	-0.14-0.73	0%	5
Alt tx vs. Alt tx		N	ot comput	ted: due to colline	earity	
Combination vs. Alt tx	-0.13	0.74	.88	-3.31-3.05	63.76%	4

Moderator Analysis for Administration of Treatment in Randomized Studies

**Multivariate analyses.** Table 9 presents the results of multivariate analyses comparing depression measures to other broad measures (e.g. health, marital relationship, maternal attachment, social adjustment). Given that within-study correlations were not provided among these measures, I repeated the multivariate analysis three times, setting the correlations to .25, .5, or .75. Because the analyses were not sensitive to the magnitude of the within-study correlation, I reported the analysis assuming a .5 correlation.

Comparisons	Depression Outcome	Other measures Outcome	Difference between measures	Omnibus test
		Randomized	Studies	
Therapy vs. Control	.93**	.63**	<i>p</i> = .03	$X^2$ (2, $k = 6$ ) = 48.26, $p < .001$
Medications vs. Placebo	.71**	.76**	<i>p</i> = .82	$X^{2}(2, k=2) = 21.65, p < .001$
Therapy vs. TAU	.22	.37**	<i>p</i> = .41	$X^2$ (2, k =9) = 13.51, p <.001
Exercise vs. TAU	.27	.50**	<i>p</i> = .22	$X^2$ (2, $k=2$ ) = 7.05, $p < .05$
Combination vs. TAU	.63**	.52**	<i>p</i> = .56	$X^2(2, k=3) = 30.36, p < .001$
Alternative tx vs. Alt tx	.54**	.29	<i>p</i> = .28	$X^{2}(2, k=4) = 4.07, p = .13$
Combination Tx vs. Alt tx	.16	.14	<i>p</i> = .99	$X^2$ (2, $k = 4$ ) = 0.43, $p = .80$
	No	on-Randomize	d Studies	
Therapy vs. Control	1.83**	.48	<i>p</i> = .05	$X^2$ (2, $k=3$ ) = 9.35, $p < .001$
Therapy vs. TAU	.65**	.35	<i>p</i> = .97	$X^2$ (2, $k=2$ ) = 8.65, $p < .01$
Pre-post Trials				
Therapy	1.56**	.09	<i>p</i> = .07	$X^2$ (2, $k = 7$ ) = 41.93, $p < .001$
Medications	4.91	3.72	<i>p</i> = .40	$X^2$ (2, k=5) = 2.95, p = .22

*Results of Multivariate Meta-analyses Comparing Depression Measures and Other Broad Measures assuming a 0.5 correlation.* 

*Note.* \*\* p < .01, this p-value tests whether the effect size differ from zero.

The omnibus test for the multivariate analyses tests the null hypothesis that all average effect sizes between comparisons (e.g. therapy versus control) are zero. The omnibus test was significant across values of the within-study correlation for PPD treatments compared to a control and TAU condition. These results reject the null hypothesis and suggest that there is a difference in effect sizes between these comparisons on depression and all other measures. From these comparisons only two of them (therapy vs. control, combination vs. TAU) showed larger effect sizes for depression measures than for all other measures. However, in the combination treatments versus TAU comparison there was no statistically significant difference.

In the remaining randomized studies that compared a PPD treatment to a different PPD treatment, the omnibus test was not significant indicating that there is no difference in effect sizes between these two treatment conditions on measuring depression and all other measures. In addition, the effect sizes for depression and all other measures in each of these comparisons were not statistically significant from one another, suggesting that there was no difference of effect for PPD treatments on depression measures and all other measures.

Across the non-randomized comparisons, the effect size for depression measures and the effect size for other measures were statistically significant from zero (see Table 9). The effect size for depression measures was larger than the effect size for all other measures across values of the within-study correlation. However, the differences between the effect sizes were not statistically significant.

Therapy pre-post trials had a significant omnibus test, showing a difference between pre and post effect sizes on depression and all other measures (see Table 9). The effect size for depression measure was larger than the effect size for other measures; however, the difference between the effect sizes was not statistically significant. In contrast, medication pre-post trials showed no significant difference between depression and all other measures. In addition, the effect sizes for depression and all other measures in each of these comparisons were not statistically significant from each other.

## **Publication Bias**

Publication bias was examined in comparisons that had close to 10 trials in order to reduce sensitivity in the analyses. Given that almost all of the comparisons ranged from four to seven studies, I decided to choose the largest comparison that consisted of at least nine studies. Figure 8 presents the contour-enhanced funnel plot for randomized studies comparing therapy to TAU. The white, light gray and dark gray area of the plot represents regions of statistical significance with increasing confidence bands as it moves to the darker regions. The contour-enhanced plot show that most of the effect sizes are above zero and generally fall in the low statistical significance area, which argues against publication bias. However, the plot is asymmetrical.

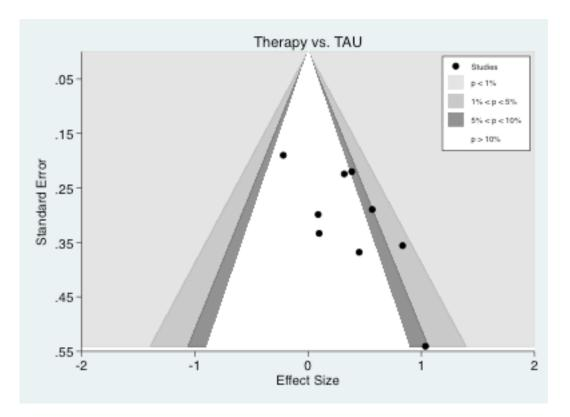


Figure 8. Funnel plots for therapy versus TAU.

Table 10 presents the results of the rank correlation test (Begg's test), regression test (Egger's test), and trim-and-fill analysis. Both the rank correlation test and regression tests were not statistically significant. The results of the trim-and-fill analysis indicated three additional studies need to be included in order to make the plot more symmetrical. These three studies reduced d to 0.16 (49% reduction).

# Table 10Results of Publication Bias Analyses

		Regression		
	Rank Correlation	Test	Trim and Fill	
Comparison Condition			Trimmed Studies	$\overline{d}'$
Therapy vs. TAU	z = 1.36	bias = 2.93	3	.16

*Note.*  $\overline{d}$  ' = adjusted aggregate effect size

In sum, the publication bias analyses did not present clear evidence of publication bias. The funnel plots appeared asymmetrical; however the rank correlation and regression tests were not statistically significant. The adjusted effect sizes in the trim-and-fill analyses were smaller than the original effect sizes. However, the change in effect size was not substantial.

#### Discussion

#### **Treatment Compared to Control**

Results of these analyses provide evidence for the efficacy of a range of interventions for PPD. Similar to previous meta-analyses (Cuijpers, Brannmark & van Straten, 2008; Dennis & Hodnett, 2009), psychological and psychosocial interventions in randomized trials were found to be effective when compared to a control group ( $\overline{d} = 0.76$ ). These interventions include evidence-based therapies (e.g. CBT, IPT) in individual and group format as well as support and psychosocial counseling led by health visitors. When considering the effect size in terms of distribution overlap, the results suggest that individuals receiving active treatments were 77.52% more likely to experience a positive outcome than those individuals in the control condition. Contrary to previous research, this meta-analysis showed no difference between psychological interventions to a control group in non-randomized studies. Given that there were only three studies and each of them had varying experimental designs (e.g. prevention study prior to treatment, minimally trained counselors, and manualized group treatment) these results should be interpreted with caution. Consistent with previous research (Bledsoe & Grote, 2006), pre-post studies showed psychological interventions in a group format having a large effect at post treatment. Three of the six pre-post studies examined IPT, which is a relatively new approach, in either an individual or group setting for PPD treatment. Currently there is only one IPT group randomized study and two IPT randomized studies in the PPD outcome literature. Results from

these pilot studies indicate that IPT is a useful therapeutic approach to improving PPD symptoms in mothers.

Previous research has also shown the effectiveness of biological interventions such as pharmacotherapy and hormone therapy for improving mood. Findings from this meta-analysis suggest that individuals in randomized trials who received medication or estrogen treatment performed better ( $\overline{d} = 0.72$ ) than individuals in a placebo condition. Since there were only a few antidepressant and hormone therapy studies, I decided to combine them in order to increase power. When considering the effect size in terms of distribution overlap, the results suggest that individuals receiving active treatments were 76.36% more likely to experience a positive outcome than those individuals in the placebo condition. This finding is consistent with Dennis, Ross and Herxheimer's meta-analysis (1999) that indicated a larger outcome for hormonal interventions than for the placebo condition. Given that there is no pharmacological metaanalysis, this is the first meta-analysis that supports past literature reviews that have found openlabel medication trials to be effective in treating PPD. Future trials may conduct single blind or double blind designs in order to limit subjective bias from participants and administrators. When non-randomized designs were examined, there was no difference between individuals in Nomifensine drug group to the control group. There were no non-randomized estrogen studies. In addition, pharmacological and hormone therapy also had a large effect in pre-post studies  $(\overline{d} = 4.30)$ , which is consistent with past research (Bledsoe & Grote, 2006). Within this comparison there was significantly high heterogeneity due to one influential study influencing the aggregate effect size. Akohas et al. (2001) was the only pre-post hormone patch study, and when removed accounted for half of the variance and dropped the effect size to  $\overline{d} = 1.38$ . It is important to interpret this conclusion with caution given that influential studies can distort

aggregate effect size and estimates of heterogeneity, and make it difficult to detect moderators. In the future, it would be important to separate pharmacological interventions from hormone therapy studies in order to make generalizable conclusions to a specific treatment.

Also consistent with a previous meta-analysis (e.g., Daley et al., 2009), one randomized study showed a moderate effect that favored combination of exercise and social support interventions when compared to a control condition. In non-randomized trials, one study examined the difference between a combination of therapy and medication to a control group. Results showed no difference between these conditions. With only one study in each of these experimental designs this result should be interpreted with caution until more studies are published.

#### **Treatment Compared to TAU**

Randomized studies that compared therapeutic interventions to TAU reported a smaller effect ( $\overline{d} = 0.31$ ). It is known from other studies that TAU typically results in smaller effects than those of control groups (Cuipers, Andersoon et al., 2008). In this meta-analysis there was a broad range of psychological interventions including evidenced-based protocols, counseling administered by nurses to peer, and partner support, indicating the diverse therapeutic interventions for treating PPD. Similar to the earliest meta-analysis (Ray & Hodnett, 1998), non-randomized trials that compared psychological interventions to TAU had a moderate effect favoring psychological treatments.

There were several randomized studies that examined alternative biological treatments. In the present meta-analysis, exercise fared better than TAU ( $\overline{d} = 0.44$ ), which is comparable to Daley et al. (2009) meta-analysis that reported a large effect for exercise compared to a control condition. This result shows that physical activity is a safe and inexpensive alternative to more traditional interventions like medications and therapy. In addition, this is the first meta-analysis that examined combination treatments with TAU. A moderate effect from three studies showed individuals who received two interventions fared better than those who were in a TAU group. Given that the three treatments differed greatly from each other, there was significant betweenstudy variance that could not be accounted for by these moderators.

Follow-up results after 4 to 244 weeks post treatment showed a small to moderate effect favoring either therapy and exercise interventions to TAU in randomized studies. As the literature expands, future reviews should include effect sizes at available follow-up time points in order to assess the longevity of the effects of treatment.

## **Treatment Compared to Another Condition**

Two of the comparisons comparing one PPD treatment to another showed no difference between treatments and homogeneity was accepted (e.g. alternative interventions vs. other treatments, and combination treatments vs. alternative treatment). This result is surprising given that some of these comparisons had significant variability within the comparison. For instance, the combination treatments comparison had two or more divergent interventions. Due to the great variability in some of these comparisons and so few studies it is difficult to make any conclusive statements about their effectiveness.

When non-randomized designs were examined, there were no differences between two of the comparisons (i.e. combination vs. medication, medication vs. therapy). Power was low with only a few studies which made it difficult to make meaningful comparisons and interpretations.

The fact that alternative biological treatments in a randomized trial when compared to each other or to a support group did not show significant difference contradicts past research that indicated superior effects favoring alternative interventions including exercise when compared to psychological interventions (Cuijpers, Brannmark et al., 2008). In the previous meta-analysis, there was relatively high heterogeneity because there were three vastly different interventions (pram walking, medication, systematic care) being compared; therefore, these results should be interpreted with caution. Given that there were only four studies in my randomized comparison and no non-randomized and no pre-post studies that looked at these alternative biological treatments, it is evident that this is a new area of research that needs to be explored in the future.

This meta-analysis included results from one randomized study (Sharp et al., 2010) that had a small effect favoring antidepressants when compared to individuals in a non-directive counseling group. However, there was one non-randomized study (Pearlstein et al., 2006) that observed no differences between PPD individuals that were in an antidepressant and IPT condition. These results are consistent with past studies that showed mixed findings (Appleby et al., 1997; Misri et al., 2004). There are several differences between these two studies: duration (4 weeks vs. 12 weeks) and research designs (randomized vs. non-randomized), which could account for the differences. Nevertheless, a common concern in both of these studies is the reservations women had to be in the antidepressant group given the stigma and side effects. In the non-randomized study, only two individuals chose to take antidepressants, while in the other study, individuals were given a two-arm randomized trial where mothers could switch interventions after 4 weeks if their first assigned treatment was not working. Although I only calculated the effect size prior to the switch, this additional information could have changed the attitudes and perspectives of the women. The choice to allow PPD women to experience both conditions may reflect the understanding that women continue to have reservations about taking medications when they are breastfeeding. Due to the controversial nature of

psychopharmacology after childbirth, psychological interventions continue to represent the first line of treatment for postpartum women.

#### **Moderator and Multivariate Analyses**

There was some heterogeneity in these comparisons, indicating that there were some systematic differences between studies. Although a majority of the comparisons had low to moderate heterogeneity, I conducted a moderator analysis to account for variance between studies. Moderator analyses showed that attrition, administration of treatment, and proportion of single to married females were not significant moderators in predicting effect sizes for most comparisons.

Power was also an issue in the multivariate analyses. I compared effect sizes for depression outcomes to other measures to see if these PPD treatments were more effective in dealing with the outcomes they were designed to treat. For most of the comparisons, there were no significant differences. However, when psychological treatments were compared to a control, depression measures had a larger effect than other types of measures. Finally, there was no consistent evidence that publication bias threatened the validity of these results.

### Limitations

The present meta-analysis has several limitations. First, given that PPD is a relatively new field, the number of studies included in each research design is small. Moderator analyses were likewise limited by the small number of studies included. The mixing of pharmacological and other biological studies may also be a limitation, but this was necessitated by the fact that, currently, there are a limited number of studies that use biological interventions. Therefore, it is difficult to assess which types of interventions are truly effective when power is low. As the field develops, future research is needed to establish separate effects with distinct biological treatments. Research should continue to address the safety of pharmacological treatments for PPD as well as inform mothers of these treatments in order to de-stigmatize the potential side effects. Second, future research should pay attention to sample size, statistical power, retention of patients, and differences in treatment appropriateness and outcome. Additional approaches, such as length of treatment and dosage of medication need to be tested for the substantial number of patients who enter treatment and do not recover. Third, the number of studies that included follow-up data is too small. Future research should include long-term outcomes in their research design in order to assess whether the benefits of treatment for PPD are maintained over time.

In addition to study limitations, all of these studies focused on mothers who were diagnosed with non-psychotic PPD, which limits these findings to a specific population. There are very few studies that examine PPD psychosis and even fewer treatment studies. Therefore, it is difficult to make any conclusions about which biological or non-biological interventions are effective for PPD psychosis. Lastly, most of the studies reported marital status which provides demographic information about the mother. However, there was little information given about cultural diversity, social economic status, and other relevant characteristics about the mothers. These factors should be considered and possibly incorporated in future PPD research so that treatments are targeted to certain populations.

#### Conclusion

Due to the negative effects PPD has on mothers, infants and families, it is imperative that health professionals inform women about the symptoms and treatments that are available for PPD. Given that PPD outcome treatments is a relatively new field, providing current information to the public about the various treatments, formats, and settings that are accessible and available to mothers is critical to effectively treating these symptoms quickly. This metaanalysis has shown psychological interventions, pharmacology, and exercise treatments improve PPD symptoms when compared to a control or TAU. However, there is an ongoing debate about whether pharmacological treatments should be used because of the potential side effects it has on infant development. Better understanding on this controversy needs to be explored by policy makers, researchers, clinicians, and patients before we can make any conclusions. As the literature grows, we can use meta-analysis and related techniques to gain a full view on this public health issue.

- \*Ahokas, A., Kaukoranta, J., Wahlbeck, K., & Aito, M. (2001). Estrogen deficiency in severe postpartum depression: Successful treatment with sublingual physiologic 17betaestradiol: A preliminary study. *The Journal of Clinical Psychiatry*, 62(5), 332-336.
- \*Ali, N. S., Ali, B. S., Azam, I. S., & Khuwaja, A. K. (2010). Effectiveness of counseling for anxiety and depression in mothers of children ages 0-30 months by community workers in Karachi, Pakistan: A quasi experimental study. *BMC Psychiatry*, 10(57), 1-9. doi: 10.1186/1471-244X-10-57.
- Altshuler, L. L., Cohen, L. S., Moline, M. L., Kahn, D. A., Carpenter, D., Docherty, J. & Ross,
  R. W. (2001). Treatment of Depression in Women: A summary of the expert consensus guidelines. *Journal of Psychiatric Practice*, 185-208.
- \*Appleby, L., Warner, R., Whitton, A., & Faragher, B. (1997). A controlled study of fluoxetine and cognitive-behavioural counselling in the treatment of postnatal depression. *BMJ* (*Clinical research ed.*), 314(7085), 932-936.
- American Psychiatric Association. (2000). *Diagnostic and Statistical Manual of Mental Disorders* (Revised 4<sup>th</sup> ed.). Washington, DC: Author.
- \*Armstrong, K., & Edwards, H. (2003). The effects of exercise and social support on mothers reporting depressive symptoms: A pilot randomized controlled trial. *International Journal of Mental Health Nursing*, 12, 130-138.
- Armstrong, K. L., Fraser, J. A, Dadds, M. R., & Morris, J. (1999). A randomized, controlled trial of nurse home visiting to vulnerable families with newborns. *Journal of Pediatrics and Child Health*, 35(3), 237-244.

<sup>\*</sup>Articles used in the meta-analysis have an asterisk.

- \*Armstrong, K., Phys, D., & Bed, E. (2004). The effectiveness of a pram-walking exercise programme in reducing depressive symptomatology for postnatal women. *International Journal of Nursing Practice*, 10, 177-194.
- Baldwin, S. A., & Shadish, W. R. (2011). A primer on meta-analysis in clinical psychology. Journal of Experimental Psychopathology, 2, 294-317.
- Bledsoe, S. E., & Grote, N. K. (2006). Treating depression during pregnancy and the postpartum:
  A preliminary meta-analysis. *Research on Social Work Practice*, *16*(2), 109-120. doi:
  10.1177/1049731505282202.
- \*Boath, E., Cox, J., Lewis, M., Jones, P., & Pryce, A. (1999). When the cradle falls: The treatment of postnatal depression in a psychiatric day hospital compared with routine primary care. *Journal of Affective Disorders*, *53*, 143-151.
- \*Butler, J., & Leonard, B. E. (1986). Post-partum depression and the effect of nomifensine treatment. *International Clinical Psychopharmacology*, *1*, 244-252. doi: 10.1097/00004850-198607000-00007.
- Burke, L. (2003). The impact of maternal depression on familial relationships. *International review of psychiatry (Abingdon, England)*, 15(3), 243-255. doi: 10.1080/0954026031000136866.
- \*Chabrol, H. (2002) Prevention and treatment of post-partum depression: A controlled randomized study on women at risk. *Psychological Medicine*, *32*, 1039-1047.
- \*Chen, C. H., Tseng, Y. F., Chou, F. H., & Wang, S. Y. (2000). Effects of support group intervention in postnatally distressed women: A controlled study in Taiwan. *Journal of Psychosomatic Research*, 49, 395-399.

- \*Clark, R., Tluczek, A., & Brown, R. (2008). A mother-infant therapy group model for postpartum depression. *Infant Mental Health Journal*, *29*(5), 514-536. doi: 10.1002/imhj.
- \*Clark, R., Tluczek, A., & Wenzel, A. (2003). Psychotherapy for postpartum depression: A preliminary report. *American Journal of Orthopsychiatry*, *73*(4), 441-454.
- Cizza, G., Gold, P.W. & Chrousos, G. P. (1997). High-dose transdermal estrogen, corticotrophin-releasing hormone, and postnatal depression. *Journal of Clinical Endocrinology & Metabolism*, 82, 704.
- \*Cooper, P. J., Murray, L., Wilson, A., & Romaniuk, H. (2003). Controlled trial of the short- and long-term effect of psychological treatment of post-partum depression. I. Impact on maternal mood. *The British Journal of Psychiatry*, 182, 412-419.
- \*Corral, M., Wardrop, A. A., Zhang, H., Grewal, A. K., & Patton, S. (2007). Morning light therapy for postpartum depression. *Archives of Women's Mental Health*, 10, 221-224. doi: 10.1007/s00737-007-0200-1.
- \*Craig, E., Judd, F. Hodgins, G. (2005). Therapeutic group programme for women with postnatal depression in rural Victoria: A pilot study. *Australian Psychiatry 13*,(3), 291-295. doi:10.1016/0005-7967(94)00070-Z.
- Cuijpers, P., Brannmark, J., & van Straten, A. (2008). Psychological Treatment of Postpartum Depression : A Meta-Analysis. *Journal of Clinical Psychology*, *64*(1), 103-119.
- Cuijpers, P., van Straten, A., Andersoon G. & van Oppen, P. (2008). Psychotherapy for
   Depression in Adults: A Meta-Analysis of Comparative Outcome Studies. *Journal of Consulting and Clinical Psychology*, 76(6), 909-922.
- \*Da Costa, D., Lowensteyn, I., Abrahamowicz, M., Ionescu-Ittu, R., Dritsa, M., Rippen, N., et al. (2009). A randomized clinical trial of exercise to alleviate postpartum depressed

mood. *Journal of Psychosomatic Obstetrics and Gynecology*, *30*(3), 191-200. doi: 10.1080/01674820903212136.

- Daley, A., Jolly, K., & MacArthur, C. (2009). The effectiveness of exercise in the management of post-natal depression: Systematic review and meta-analysis. *Family Practice*, 26(2), 154-162. doi: 10.1093/fampra/cmn101.
- \*Daley, A. J., Winter, H., Grimmett, C., McGuinness, M., McManus, R., & MacArthur, C. (2008). Feasibility of an exercise intervention for women with postnatal depression: A pilot randomised controlled trial. *British Journal of General Practice*, 58, 178-183. doi: 10.3399/bjgp08X277195.
- Davies, B., Howells, S., & Jenkins, M. (2003). Early detection and treatment of postnatal depression in primary care. *Journal of Advanced Nursing*, *44*, 248-255.
- Dennis, CL., Ross, L., & Herxheimer, A H. (1999). Oestrogens and progestogens for preventing and treating postnatal depression. *Cochrane Database of Systematic Reviews (Online)*, (3), CD001690.
- \*Dennis, C.L. (2003). The effect of peer support on postpartum depression: A pilot randomized controlled trial. *Canadian Journal of Psychiatry. Revue Canadienne de Psychiatrie*, 48(2), 115-124.
- Dennis, C.L. E. (2004). Preventing postpartum depression part II: A critical review of nonbiological interventions. *Canadian Journal of Psychiatry. Revue Canadienne de Psychiatrie*, 49(8), 526-538.
- Dennis, C.L. E., & Stewart, D. E. (2004). Treatment of postpartum depression, part 1: A critical review of biological interventions. *The Journal of Clinical Psychiatry*, 65(9), 1242-51.

- Dennis, C.L., & Hodnett, E. (2007). Psychosocial and psychological interventions for treating postpartum depression. *Cochrane Database of Systematic Reviews (Online)*, (4), CD006116. doi: 10.1002/14651858.CD006116.pub2.
- Dennis, C.L., & Hodnett, E. (2009). Psychosocial and psychological interventions for treating postpartum depression. *Cochrane Database of Systematic Reviews (Online)*, (1), CD006116. doi: 10.1002/14651858.CD006116.pub2.
- Doucet, S., Dennis, C.L., Letourneau, N., & Blackmore, E. R. (2009). Differentiation and clinical implications of postpartum depression and postpartum psychosis. *Journal of Obstetric, Gynecologic, and Neonatal Nursing*, *38*(3), 269-279. doi: 10.1111/j.1552-6909.2009.01019.x.
- \*Dritsa, M., Da Costa, D., Dupuis, G., Lowensteyn, I., & Khalifé, S. (2008). Effects of a homebased exercise intervention on fatigue in postpartum depressed women: Results of a randomized controlled trial. *Annals of Behavioral Medicine*, 35, 179-187. doi: 10.1007/s12160-008-9020-4.
- Field, T. (2010). Postpartum depression effects on early interactions, parenting, and safety practices: A review. *Infant Behavior & Development*, 33(1), 1-6. doi: 10.1016/j.infbeh.2009.10.005.
- \*Field, T., Grizzle, N., Scafidi, F., & Schanberg, S. (1996). Massage and relaxation therapies' effects on depressed adolescent mothers. *Adolescence*, *31*, 903 911.
- Fleming, A S., Klein, E., & Corter, C. (1992). The Effects of a Social Support Group on
   Depression, Maternal Attitudes and Behavior in New Mothers. *Journal of Child Psychology and Psychiatry*, 33(4), 685-698. doi: 10.1111/j.1469-7610.1992.tb00905.x.

- \*Freeman, M. P., Davis, M., Sinha, P., Wisner, K. L., Hibbeln, J. R., & Gelenberg, A. J. (2008). Omega-3 fatty acids and supportive psychotherapy for perinatal depression: A randomized placebo-controlled study. *Journal of Affective Disorders*, *110*, 142-148. doi: 10.1016/j.jad.2007.12.228.
- \*Garcia, K. S., Flynn, P., Pierce, K. J., & Caudle, M. (2010). Repetitive transcranial magnetic stimulation treats postpartum depression. *Brain Stimulation*, *3*, 36-41. Elsevier Inc. doi: 10.1016/j.brs.2009.06.001.
- \*Glavin, K., Smith, L., Sørum, R., & Ellefsen, B. (2010). Supportive counselling by public health nurses for women with postpartum depression. *Journal of Advanced Nursing*, 66(6), 1317-1327. doi: 10.1111/j.1365-2648.2010.05263.x.
- Gjerdingen, D. (2003). The effectiveness of various postpartum depression treatments and the impact of antidepressant drugs on nursing infants. *The Journal of the American Board of Family Practice / American Board of Family Practice*, *16*(5), 372-382.
- \*Gregoire, A., Everitt, B., Henderson, A. F., & Studd, J. W. W. (1996). Transdermal oestrogen for treatment of severe postnatal depression. *The Lancet*, *347*, 930-933.
- Hedges, L. V., & Olkin, I. (1985). Statistical methods for meta-analysis. Orlando, FL: Academic Press.
- \*Heh, S.-S., Huang, L.-H., Ho, S.-M., Fu, Y.-Y., & Wang, L.-L. (2008). Effectiveness of an exercise support program in reducing the severity of postnatal depression in Taiwanese women. *Birth*, 35(1), 60-65. doi: 10.1111/j.1523-536X.2007.00192.x.
- \*Highet, N., & Drummond, P. (2003). A comparative evaluation of community treatments for post-partum depression: Implications for treatment and management practices. *The*

*Australian and New Zealand Journal of Psychiatry*, *38*, 212-218. doi: 10.1111/j.1440-1614.2004.01342.x.

- \*Holden, J. M., Sagovsky, R., & Cox, J. L. (1989). Counselling in a general practice setting: Controlled study of health visitor intervention in treatment of postnatal depression. *British Medical Journal*, 298, 223-236.
- \*Honey, K. L., Bennett, P., & Morgan, M. (2002). A brief psycho-educational group intervention for postnatal depression. *British Journal of Clinical Psychology*, 41, 405-409. doi: 10.1348/014466502760387515.
- \*Horowitz, J. A., Bell, M., Trybulski, J., Munro, B. H., Moser, D., Hartz, S. A., McCordic, L, & Sokol, E.S. (2001). Promoting responsiveness between mothers with depressive symptoms and their infants. *Journal of Nursing Scholarship*, *33*(4), 323-329.
- Jacobs, B. (1999). Activity of serotonergic neurons in behaving animals. *Neuropsychopharmacology*, *21* (2), 9S-15S.
- Jolley, S. N., Elmore, S., Barnard, K. E., & Carr, D. B. (2007). Dysregulation of the hypothalamic-pituitary-adrenal axis in postpartum depression. *Biological Research for Nursing*, 8(3), 210-222. doi: 10.1177/1099800406294598.
- \*Kurzweil, S. (2008). Relational-developmental therapy group for postnatal depression. International Journal of Group Psychotherapy, 58(1), 17-34. doi: 10.1521/ijgp.2008.58.1.17.
- Lanza di Scalea, T. L., & Wisner, K. L. (2009). Pharmacotherapy of postpartum depression. *Expert Opinion on Pharmacotherapy*, 10(16), 2593-2607. doi:
  10.1517/14656560903277202.

- Lerch-Haner, J., Frierson, D., Crawford, L., Beck, S., & Deneris E. (2008). Serotonergic transcriptional programming determines maternal behavior and offspring survival. *Nature Neuroscience*, 11(9), 1001-1003.
- \*Logsdon, M., Wisner, K., Hanusa, B., & Phillips, A. (2003). Role functioning and symptom remission in women with postpartum depression after antidepressant treatment. *Archives* of Psychiatric Nursing, 17(6), 276-283. doi: 10.1053/j.apnu.2003.10.004.
- Lumley, J., Austin, M.-P., & Mitchell, C. (2004). Intervening to reduce depression after birth: A systematic review of the randomized trials. *International Journal of Technology Assessment in Health Care*, 128-144. doi: 10.1017/S0266462304000911.
- Maguire, J. & Mody I. (2008). GABAAR plasticity during pregnancy: Relevance to postpartum depression. *Neuron*, *59(2)*, 207-213.
- \*Meager, I., & Milgrom, J. (1996). Group treatment for postpartum depression: A pilot study. Australian and New Zealand Journal of Psychiatry, 30, 852-860. doi: 10.3109/00048679609065055.
- \*Milgrom, J., Negri, L. M., Gemmill, A. W., McNeil, M., & Martin, P. R. (2005). A randomized controlled trial of psychological interventions for postnatal depression. *The British Journal of Clinical Psychology*, 44, 529-542. doi: 10.1348/014466505X34200.
- \*Misri, S., Reebye, P., Corral, M., & Milis, L. (2004). The use of paroxetine and cognitivebehavioral therapy in postpartum depression and anxiety: A randomized controlled trial. *Journal Clinical Psychiatry*, 65(9), 1236-1241.
- \*Misri, S., Reebye, P., Milis, L., & Shah, S. (2006). The impact of treatment intervention on parenting stress in postpartum depressed mothers: A prospective study. *The American Journal of Orthopsychiatry*, 76(1), 115-119. doi: 10.1037/0002-9432.76.1.115.

- Morgan, M., Matthey, S., Barnett, B. & Richardson, C. (1997). A group programme for postnatally depressed women and their partners. *Journal of Advanced Nursing*, 26, 913-920.
- \*Moris, J. (1987). Group psychotherapy for prolonged postnatal depression. *British Journal of Medical Psychology*, 60, 279-281.
- \*Morrell, C. J., Warner, R., Slade, P., Dixon, S., Walters, S., Paley, G., et al. (2009).
  Psychological interventions for postnatal depression: Cluster randomised trial and economic evaluation. The ponder trial. *Health Technology Assessment*, *13*(30), iii-iv, xi-xiii, 1-153. doi: 10.3310/hta13300.
- \*Mulcahy, R., Reay, R. E., Wilkinson, R. B., & Owen, C. (2010). A randomised control trial for the effectiveness of group interpersonal psychotherapy for postnatal depression. *Archives* of Women's Mental Health, 13, 125-139.
- \*Murray, L., Cooper, P. J., Wilson, A., & Romaniuk, H. (2003). Controlled trial of the short- and long-term effect of psychological treatment of post-partum depression: 2. Impact on the mother-child relationship and child outcome. *The British Journal of Psychiatry*, 182, 420-427.
- \*Muzik, M., Rosenblum, K. L., D, P., & Lenz, G. (2001). Interpersonal psychotherapy adapted for the group setting in the treatment of postpartum depression. *Journal of Psychotherapy Practical Research*, 10(2), 124-131.
- \*Nonacs, R. M., Soares, C. N., Viguera, A. C., Pearson, K., Poitras, J. R., & Cohen, L. S. (2005). Bupropion SR for the treatment of postpartum depression: A pilot study. *The International Journal of Neuropsychopharmacology*, 8(3), 445-449. doi: 10.1017/S1461145705005079.

- Pearlstein, T., Howard, M., Salisbury, A., & Zlotnick, C. (2009). Postpartum depression. *American Journal of Obstetrics Gynecology*, 200(4), 357-364. doi: 10.1016/j.ajog.2008.11.033.
- \*Pearlstein, T. B., Zlotnick, C., Battle, C. L., Stuart, S., O'Hara, M. W., Price, A. B., et al.
  (2006). Patient choice of treatment for postpartum depression: A pilot study. *Archives of Women's Mental Health*, *9*, 303-308. doi: 10.1007/s00737-006-0145-9.
- \*Prendergast, J., & Austin, M.-P. (2001). Early childhood nurse-delivered cognitive behavioural counselling for post-natal depression. *Australasian Psychiatry*, *9*(3), 255-259.
- \*O'Hara, M. W., Stuart, S., Gorman, L. L., & Wenzel, A. (2000). Efficacy of interpersonal psychotherapy for postpartum depression. *Archives of General Psychiatry*, 57, 1039-1045.
- O'Hara, M. W., & Swain, A. M. (1996). Rates and risk of postpartum depression-a metaanalysis. *International Review of Psychiatry*, *8*, 37-54.
- \*O'Higgins, M., St James Roberts, I., & Glover, V. (2008). Postnatal depression and mother and infant outcomes after infant massage. *Journal of Affective Disorders*, 109, 189-192. doi: 10.1016/j.jad.2007.10.027.
- \*Onozawa, K., Glover, V., Adams, D., Modi, N., & Kumar, R. C. (2001). Infant massage improves mother-infant interaction for mothers with postnatal depression. *Journal of Affective Disorders*, *63*, 201-207.
- Oren, D. A, Wisner, K. L., Spinelli, M., Epperson, C. N., Peindl, K. S., Terman, J. S. & Terman, M. (2002). An open trial of morning light therapy for treatment of antepartum depression. *The American Journal of Psychiatry*, 159(4), 666-669.

- Ray, K. L., & Hodnett, E. (1998). Caregiver Support for the Treatment of a Postpartum Depression. *Cochrane Database of Systematic Reviews (Online)*, (3).
- \*Reay, R., Fisher, Y., Robertson, M., Adams, E., Owen, C., & Kumar, R. (2006). Group interpersonal psychotherapy for postnatal depression: A pilot study. *Archives of Women's Mental Health*, 9, 31-39. doi: 10.1007/s00737-005-0104-x.
- Roberts, S., Bushnell, J., Collings, S. & Purdie, G. (2006). Psychological health of men with partners who have post-partum depression. *Australian and New Zealand Journal of Psychiatry*, 40 (8), 704-711.
- \*Rojas, G., Fritsch, R., Solis, J., Jadresic, E., Castillo, C., González, M., et al. (2007). Treatment of postnatal depression in low-income mothers in primary-care clinics in Santiago, Chile: A randomised controlled trial. *The Lancet*, *370*(9599), 1629-1637.
- Seyfried, L. S., & Marcus, S. M. (2003). Postpartum mood disorders. *International Review of Psychiatry*, *15*(3), 231-242. doi: 10.1080/0954026031000136857.
- Shadish, W R., Robinson, L., & Lu, C. (1999). *ES: A computer program for effect size calculation*. St. Paul, MN: Assessment Systems Corporation.
- \*Sharp, D. J., Chew-graham, C. A., Tylee, A., Lewis, G., Howard, L., Anderson, I., et al. (2010).
   A pragmatic randomized controlled trial to compare antidepressants with a communitybased psychosocial intervention for the treatment of women with postnatal depression: The respond trial. *Health Technology Assessment*, *14*(43), iii - ix, 1-181.
- Sterne, J. A. C., & Harbord, R. M. (2004). Funnel plots in meta-analysis. *The Stata Journal, 4*, 127-141.

- \*Stowe, Z. N., Casarella, J., Landry, J., & Nemeroff, C. B. (1995). Sertraline in the treatment of women with postpartum major depression. *Depression*, *3*, 49-55. doi: 10.1002/depr.3050030109.
- \*Stuart, S. & O'Hara, M. (1995). Treatment of postpartum depression with interpersonal psychotherapy. *Archives of General Psychiatry*, *52*(1), 75-76.
- Studd, J., & Panay, N. (2004). Hormones and depression in women. *Climacteric*, 7(4), 338-346.doi: 10.1080/13697130400012262.
- \*Suri, R., Burt, V. K., & Altshuler, L. L. (2005). Nefazodone for the treatment of postpartum depression. Archives of Women's Mental Health, 8(1), 55-56. doi: 10.1007/s00737-005-0071-2.
- \*Suri, R., Burt, V. K., Altshuler, L. L., Zuckerbrow-Miller, J., & Fairbanks, L. (2001).
  Fluvoxamine for postpartum depression. *American Journal of Psychiatry*, *158*(10), 1739-1740. doi: 10.1176/appi.ajp.158.10.1739.
- \*Tamaki, A. (2008). Effectiveness of home visits by mental health nurses for Japanese women with post-partum depression. *International Journal of Mental Health Nursing*, 17, 419-427. doi: 10.1111/j.1447-0349.2008.00568.x.
- \*Ugarriza, D. (2004). Group therapy and its barriers for women suffering from postpartum depression. *Archives of Psychiatric Nursing*, *18*(2), 39-48.
- \*Ugarriza, D. N., & Schmidt, L. (2006). Telecare for women with postpartum depression. Journal of Psychosocial Nursing and Mental Health Services, 44(1), 37-45.
- \*Wickberg, B., & Hwang, C. P. (1996). Counselling of postnatal depression: A controlled study on a population based Swedish sample. *Journal of Affective Disorders*, *39*, 209-216.

- Yalom, I. (1995). *The theory and practice of group psychotherapy (4th ed.)*. New York, NY: Basic Books.
- \*Yonkers, K. A., Lin, H., Howell, H. B., Heath, A. C., & Cohen, L. S. (2008). Pharmacologic treatment of postpartum women with new-onset major depressive disorder: A randomized controlled trial with paroxetine. *The Journal of Clinical Psychiatry*, 69(4), 659-665.

Yozwiak, J.A. (2010). Postpartum Depression and Adolescent Mothers: A Review of Assessment and Treatment Approaches. *Journal of Pediatric and Adolescent Gynecology*, *23*(3), 172-178.

Zuehlke, J. B. (2007). *Traditional and non-Traditional techniques for women with postpartum depression: An integrative group treatment manual.* (Doctoral dissertation). Retrieved from UMI ProQuest.

Appendix A

Coding Manual

# **Postpartum Treatment Coding Manual**

## **General Instructions**

Note that each code below is numbered. When coding, please highlight empirical evidence in support of the code in the study report, and mark it with the coding reference number.
 You should guess a code when a plausible guess is possible. However, if insufficient evidence exists in the study report to make a plausible guess, or does not provide the information then fill in the coding blanks with "-.99" to indicate unknown.

Standardized Codes		
99: UNKNOWN/info not given	55: not a medication tx	
	(dosage)	
0: no comparisons for pre/post	77: for placebo (length of med	
study	tx)	

Code #	Code Description	Code
STUDY LEVEL CODES		
1	Study Identification Number	
2	Comparison Number	
3	Measure Number	
4	Year of Study	
5	<ol> <li>Study Design         <ol> <li>Two-group comparison: Clients were randomly assigned, random numbering, random allocation, alternating to treatment and comparison conditions. <i>Note</i>: The key point is whether or not the clients were randomly allocated to a condition.</li> <li>Two-group comparison: Clients were <b>not</b> randomly assigned to treatment and comparison conditions. <i>Note:</i> Clients may have self-selected into a particular kind of treatment.</li> <li>One-group comparison: Pre/post design. <i>Note:</i> only treatment group</li> </ol> </li> </ol>	Make this a drop down list
6	<ul> <li>Method of recruitment <ol> <li>Midwife</li> <li>Self</li> <li>Doctor/ health professionals /counselor (e.g. pediatricians)</li> <li>By hospital unit</li> </ol> </li> </ul>	

	5. Advertisement	
	6. Combination of referrals	
	7. Other	
	99 Unsure/Not Reported	
	Initial assessment of PPD (Note: This code is defined by the	
	number of weeks after giving birth they were assessed for PPD.	
	If the timing is before birth, code 0. If they provide age of	
7	child, then use this information, if not then include info about	
	inclusion criteria. If they give a range, calculate the average.)	
	i.e. 12 months=52 weeks	
	16 months =64 weeks (16X4)	
	PPD diagnostically defined- using a standardized inventory	
	or interview ( <i>Note:</i> This code is determined by the method in	
	which mothers were recruited for the study)	
	1. Clinical interview by researcher or physician (using a	
	diagnostic interview e.g. DISC, DSM, ICD-10)	
8	2. Self-report measures (EPDS, BDI, HAM-D, PDSS)	
	3. Both, completed a screening measure and clinical	
	interview	
	4. Screening questionnaire through phone	
	5. Other	
	Proportion of Single Mothers in Sample (including	
9	Proportion of Single Mothers in Sample (including divorced, separated, living alone)	
9	<b>Proportion of Single Mothers in Sample (including divorced, separated, living alone)</b> <i>Note:</i> This number should be a decimal (two places) of total	
9	<b>Proportion of Single Mothers in Sample (including divorced, separated, living alone)</b> <i>Note:</i> This number should be a decimal (two places) of total sample	
	<ul> <li>Proportion of Single Mothers in Sample (including divorced, separated, living alone)</li> <li>Note: This number should be a decimal (two places) of total sample</li> <li>Proportion of Married/Cohabiting Mothers in Sample</li> </ul>	
9 10	<ul> <li>Proportion of Single Mothers in Sample (including divorced, separated, living alone)</li> <li>Note: This number should be a decimal (two places) of total sample</li> <li>Proportion of Married/Cohabiting Mothers in Sample</li> <li>Note: This number should be a decimal (two places) of total</li> </ul>	
10	<ul> <li>Proportion of Single Mothers in Sample (including divorced, separated, living alone)</li> <li>Note: This number should be a decimal (two places) of total sample</li> <li>Proportion of Married/Cohabiting Mothers in Sample</li> <li>Note: This number should be a decimal (two places) of total sample</li> </ul>	
10 COMPARISON	<ul> <li>Proportion of Single Mothers in Sample (including divorced, separated, living alone)</li> <li>Note: This number should be a decimal (two places) of total sample</li> <li>Proportion of Married/Cohabiting Mothers in Sample</li> <li>Note: This number should be a decimal (two places) of total sample</li> </ul>	
10 COMPARISON LEVEL	<ul> <li>Proportion of Single Mothers in Sample (including divorced, separated, living alone)</li> <li>Note: This number should be a decimal (two places) of total sample</li> <li>Proportion of Married/Cohabiting Mothers in Sample</li> <li>Note: This number should be a decimal (two places) of total sample</li> </ul>	
10 COMPARISON	<ul> <li>Proportion of Single Mothers in Sample (including divorced, separated, living alone)</li> <li>Note: This number should be a decimal (two places) of total sample</li> <li>Proportion of Married/Cohabiting Mothers in Sample</li> <li>Note: This number should be a decimal (two places) of total sample</li> </ul>	
10 COMPARISON LEVEL	<ul> <li>Proportion of Single Mothers in Sample (including divorced, separated, living alone)</li> <li>Note: This number should be a decimal (two places) of total sample</li> <li>Proportion of Married/Cohabiting Mothers in Sample</li> <li>Note: This number should be a decimal (two places) of total sample</li> </ul>	
10 COMPARISON LEVEL	Proportion of Single Mothers in Sample (including divorced, separated, living alone)         Note: This number should be a decimal (two places) of total sample         Proportion of Married/Cohabiting Mothers in Sample         Note: This number should be a decimal (two places) of total sample         Note: This number should be a decimal (two places) of total sample         Treatment Type (Note: this code has been operationalized by the studies, not by the raters)	
10 COMPARISON LEVEL	Proportion of Single Mothers in Sample (including divorced, separated, living alone)         Note: This number should be a decimal (two places) of total sample         Proportion of Married/Cohabiting Mothers in Sample         Note: This number should be a decimal (two places) of total sample         Note: This number should be a decimal (two places) of total sample         Treatment Type (Note: this code has been operationalized by the studies, not by the raters)         1. Psychotherapy (e.g. CBT, IPT, Psychodynamic)	
10 COMPARISON LEVEL	Proportion of Single Mothers in Sample (including divorced, separated, living alone)         Note: This number should be a decimal (two places) of total sample         Proportion of Married/Cohabiting Mothers in Sample         Note: This number should be a decimal (two places) of total sample         Note: This number should be a decimal (two places) of total sample         Treatment Type (Note: this code has been operationalized by the studies, not by the raters)	
10 COMPARISON LEVEL	Proportion of Single Mothers in Sample (including divorced, separated, living alone)         Note: This number should be a decimal (two places) of total sample         Proportion of Married/Cohabiting Mothers in Sample         Note: This number should be a decimal (two places) of total sample         Note: This number should be a decimal (two places) of total sample         Treatment Type (Note: this code has been operationalized by the studies, not by the raters)         1. Psychotherapy (e.g. CBT, IPT, Psychodynamic)	
10 COMPARISON LEVEL CODES	Proportion of Single Mothers in Sample (including divorced, separated, living alone)         Note: This number should be a decimal (two places) of total sample         Proportion of Married/Cohabiting Mothers in Sample         Note: This number should be a decimal (two places) of total sample         Note: This number should be a decimal (two places) of total sample         Treatment Type (Note: this code has been operationalized by the studies, not by the raters)         1. Psychotherapy (e.g. CBT, IPT, Psychodynamic)         2. Support Group (e.g. peer, partner	
10 COMPARISON LEVEL	Proportion of Single Mothers in Sample (including divorced, separated, living alone)         Note: This number should be a decimal (two places) of total sample         Proportion of Married/Cohabiting Mothers in Sample         Note: This number should be a decimal (two places) of total sample         Note: This number should be a decimal (two places) of total sample         Treatment Type (Note: this code has been operationalized by the studies, not by the raters)         1. Psychotherapy (e.g. CBT, IPT, Psychodynamic)         2. Support Group (e.g. peer, partner         3. Non-directive counseling	
10 COMPARISON LEVEL CODES	<ul> <li>Proportion of Single Mothers in Sample (including divorced, separated, living alone) Note: This number should be a decimal (two places) of total sample</li> <li>Proportion of Married/Cohabiting Mothers in Sample Note: This number should be a decimal (two places) of total sample</li> <li>Treatment Type (Note: this code has been operationalized by the studies, not by the raters) <ol> <li>Psychotherapy (e.g. CBT, IPT, Psychodynamic)</li> <li>Support Group (e.g. peer, partner</li> <li>Non-directive counseling</li> <li>Counseling by health visitor (support health visitor,</li> </ol> </li> </ul>	
10 COMPARISON LEVEL CODES	<ul> <li>Proportion of Single Mothers in Sample (including divorced, separated, living alone) Note: This number should be a decimal (two places) of total sample</li> <li>Proportion of Married/Cohabiting Mothers in Sample Note: This number should be a decimal (two places) of total sample</li> <li>Treatment Type (Note: this code has been operationalized by the studies, not by the raters) <ol> <li>Psychotherapy (e.g. CBT, IPT, Psychodynamic)</li> <li>Support Group (e.g. peer, partner</li> <li>Non-directive counseling</li> <li>Counseling by health visitor (support health visitor, nurse, nursing student)</li> </ol> </li> </ul>	
10 COMPARISON LEVEL CODES	<ul> <li>Proportion of Single Mothers in Sample (including divorced, separated, living alone) Note: This number should be a decimal (two places) of total sample</li> <li>Proportion of Married/Cohabiting Mothers in Sample Note: This number should be a decimal (two places) of total sample</li> <li>Treatment Type (Note: this code has been operationalized by the studies, not by the raters) <ol> <li>Psychotherapy (e.g. CBT, IPT, Psychodynamic)</li> <li>Support Group (e.g. peer, partner</li> <li>Non-directive counseling</li> <li>Counseling by health visitor (support health visitor, nurse, nursing student)</li> <li>Omega-3 fatty acids</li> </ol> </li> </ul>	
10 COMPARISON LEVEL CODES	<ul> <li>Proportion of Single Mothers in Sample (including divorced, separated, living alone)</li> <li><i>Note:</i> This number should be a decimal (two places) of total sample</li> <li>Proportion of Married/Cohabiting Mothers in Sample</li> <li><i>Note:</i> This number should be a decimal (two places) of total sample</li> <li>Treatment Type (<i>Note:</i> this code has been operationalized by the studies, not by the raters)</li> <li>1. Psychotherapy (e.g. CBT, IPT, Psychodynamic)</li> <li>2. Support Group (e.g. peer, partner</li> <li>3. Non-directive counseling</li> <li>4. Counseling by health visitor (support health visitor, nurse, nursing student)</li> <li>5. Omega-3 fatty acids</li> <li>6. Hormones (e.g. 17Beta-oestradiol, Norethisterone)</li> </ul>	

	<ol> <li>Health workers</li> <li>Nursing students</li> <li>No person administered treatment</li> <li>Other</li> </ol>
13	<ul> <li>How was treatment administered</li> <li>1. Nurse/ midwife</li> <li>2. Psychologist/ therapist</li> <li>3. Psychiatrist</li> <li>4. Self</li> <li>5. Health workers</li> </ul>
12	<ul> <li>22. Combination of placebo/therapy</li> <li>Format of Treatment in treatment condition. Note: Biological treatment includes drug, hormone therapy and vitamin supplements. <ol> <li>Individual (Client is seen in a one-on-one situation with a therapist)</li> <li>Group (Client is seen in a group setting where there is more than one client per therapist)</li> <li>Home visits</li> <li>Phone therapy, telecare</li> <li>Couples therapy</li> <li>Biological Treatment Condition (e.g. medication, hormone therapy)</li> <li>Medication Placebo</li> <li>Combination Biological/ Individual Therapy</li> <li>Combination Biological/ Group Therapy</li> <li>Combined placebo/ Individual Therapy</li> <li>Exercise</li> </ol> </li> </ul>
	<ul> <li>9. Norepinephrine-dopa RIs (Nomifensine, Bupropion SR)</li> <li>10. Other antidepressant (e,g, Nefazodone)</li> <li>11. Bright light therapy</li> <li>12. Physical Therapy (e.g. pram walking, massage, yoga)</li> <li>13. Repetitive TMS</li> <li>14. Specialized psychiatric day hospital</li> <li>15. Mother-Baby Intervention (e.g. massages, M-ITG</li> <li>16. Community group services</li> <li>17. Combination of Omega/ Supportive Therapy</li> <li>18. Combination of exercise/ social support</li> <li>19. Combination of Drug/therapy</li> <li>20. Combination peer support/ TAU</li> <li>21. Combination of massage/support group</li> </ul>

	as the condition to which either manualized therapy, non- directive counseling, medication, hormonal therapy, exercise is compared. <u>Code 0 for pre/post study.</u>	
	<ol> <li>No Treatment or Wait-List or non-intervention (Client is not receiving any type of treatment, education or support)</li> <li>Control group (non-depressed mothers receiving</li> </ol>	
	<ul> <li>treatment)</li> <li>Usual Care, Routine Care, or Treatment-as-Usual (treatment is genuine therapy but not under the control or direction of researcher)</li> </ul>	
	4. Drug Treatment	
	5. Placebo (imitation of stimulus medicine)	
	<ol> <li>Alternative Therapy Treatment (CBT, interpersonal, psychoeducation, psychodynamic)</li> </ol>	
	<ol> <li>Alternative Biological Treatment (Treatment condition is compared to hormone, dim light, acupuncture, massage, omega fatty acids)</li> </ol>	
	<ol> <li>8. Alternative counseling (supportive counseling, home visits, health visitor)</li> </ol>	
	9. Combined treatment (Treatment condition is compared to a combination of therapy and medication treatment)	
	10. Combined treatment (exercise plus therapy/ social	
	support) 11. Combined treatment (placebo plus support/ therapy) 0 - pre/post	
	<b>Format of Treatment in the Comparison Condition.</b> Note:	
	Biological treatment includes drug, hormone therapy and	
	vitamin supplements. Code 0 for pre/post study.	
	1. Individual (Client is seen in a one-on-one situation with a therapist)	
	2. Group (Client is seen in a group setting where there is	
	more than one client per therapist) 3. Home visits	
	<ol> <li>Home visits</li> <li>Phone therapy, telecare</li> </ol>	
15	5. No treatment/control condition	
	6. Biological Treatment Condition (e.g. medication,	
	hormone therapy)	
	7. Medication Placebo	
	8. Combination Biological/ Individual Therapy	
	9. Combination Biological/ Group Therapy	
	<ul><li>10. Combined placebo/ Individual Therapy</li><li>11. Combined placebo/ Group Therapy</li></ul>	
	99 - Unknown	
	0 - pre/post	

	How was comparison treatment administered. Code 0 for	
	pre/post study.	
16	<ol> <li>Nurse</li> <li>Psychologist/ therapist</li> <li>Psychiatrist</li> <li>Self</li> <li>Health workers</li> <li>Nursing students</li> <li>No person administered treatment</li> <li>Other</li> <li>multiple (i.e. therapist and psychiatrist)</li> <li>99 - Unknown</li> <li>0 - pre/post</li> </ol>	
17	Number of subjects assigned to the treatment condition. Note: For a randomized experiment, count all those subjects assigned to the treatment condition even if they were later dropped, unless the dropped subject was later found to not meet inclusion criteria. For a nonrandomized study, count all those subjects assigned to start treatment.	
18	Number of subjects assigned to the comparison condition. Note: For a randomized experiment, count all those subjects assigned to the comparison condition even if they were later dropped, unless the dropped subject was later found to not meet inclusion criteria. For a nonrandomized study, count all those subjects assigned to start treatment. Note: <u>Code 0 for pre/post study.</u>	
19	<b>Duration of Treatment in Number of Weeks in Treatment</b> <b>Condition</b> <i>Note</i> : Record the length of each treatment, <b>in</b> <b>weeks</b> . If the length of each treatment was variable, record the average length of each treatment.	
20	Duration of Treatment in Number of Weeks in Comparison Condition <i>Note</i> : Record the length of each treatment, in weeks. If the length of each treatment was variable, record the average length of each treatment. Note: <u>Code 0 for pre/post</u> <u>study.</u>	
21	<b>Duration of Treatment in Number of Sessions in Treatment</b> <b>Condition</b> <i>Note</i> : Record the length of each treatment, <b>in</b> <b>sessions</b> . If the length of each treatment was variable, record the average length of each treatment.	
22	<b>Duration of Treatment in Number of Sessions in</b> <b>Comparison Condition</b> <i>Note</i> : Record the length of each treatment, <b>in sessions</b> . If the length of each treatment was variable, record the average length of each treatment. Note:	

	Code 0 for pre/post study.	
23	Length of Sessions in the Treatment Condition. <i>Note:</i> Record the length of each session, in minutes. If the length of the sessions was variable, record the average length of each session. Take an average of the range of time.	
24	Length of Sessions in the Comparison Condition. <i>Note:</i> Record the length of each session, in minutes. If the length of the sessions was variable, record the average length of each session. Take an average of the range of time. Note: <u>Code 0 for</u> <u>pre/post study.</u>	
25	<b>Dosage in the Treatment Condition</b> <i>Note</i> : Record the exact number in <i>mg</i> of the dosage prescribed to the participants in the treatment condition. If there is a range of dosages that differs for everyone, take an average. If there is the same "highest" dosage for everyone, record that number. If it's not a medication treatment, such as therapy, code55.	
26	<b>Dosage in the Comparison Condition</b> <i>Note</i> : Record the exact number in mg of the dosage prescribed to the participants in the comparison condition. If there is a range of dosages that differs for everyone, take an average. If there is the same "highest" dosage for everyone, record that number. If it's not a medication treatment, such as therapy, code55. Code 0 for pre/post study.	
27	Length of time in Days That the Participant was on the Medication in Treatment Condition <i>Note</i> : Record the length of time in exact number of days that the participant was on the medication in the Treatment Condition <u>Code55 for no medication such as therapy, code77 for</u> <u>placebo.</u> i.e. 30 days=1 month	
28	Length of time in Days That the Participant was on the Medication in Comparison Condition <i>Note</i> : Record the length of time in exact number of days that the participant was on the medication in the Comparison Condition Code55 for no medication such as therapy, code77 for placebo. Code 0 for pre/post study.	
29	Attrition Number in Treatment Condition <i>Note:</i> Record the exact number of participants who drop out prior to any conclusion of treatment (does not include follow-up) in the	

	treatment condition (Treatment attrition)	
30	Attrition Number in Comparison Condition <i>Note:</i> Record the exact number of participants who drop out prior to any conclusion of treatment (does not include follow-up) in the comparison condition (Treatment attrition). Note: <u>Code 0 for pre/post study.</u>	
MEASURE LEVEL CODES		
31	Measure Name	Drop down list of all the measures used in each study
32	Measure Rater <ol> <li>Self</li> <li>Clinician</li> <li>Partner</li> <li>Other</li> </ol>	
EFFECT SIZE LEVEL CODES		
33	<ul> <li>Timing of Assessment. (Was the assessment a pretreatment condition, post treatment or follow-up?)</li> <li>1. Pretreatment (Assessment immediately before treatment takes place)</li> <li>2. Post Treatment (Assessment immediately after the finish of therapy or the first assessment after tx ended ; i.e. within one month of treatment)</li> <li>3. Follow-up (Assessment takes place after an amount of time since treatment has passed; i.e. 6 months)</li> <li>4. Other (Assessment takes place during treatment)</li> </ul>	
34	<b>Timing of Follow-up.</b> <i>Note:</i> If the timing of the assessment <u>is pre or post then code as</u> <u>0</u> . Otherwise, indicate the follow-up timing as the number of weeks from the point of ending treatment. i.e. 4 weeks=1 month	

Appendix B

Articles to be Coded in this Meta-Analysis

## Postpartum Depression: Comparisons & Measures List

## <u>ALL Randomized Studies</u> Therapy VS Therapy

 Chen, C. H., Tseng, Y. F., Chou, F. H., & Wang, S. Y. (2000). Effects of support group intervention in postnatally distressed women A controlled study in Taiwan. *Journal of Psychosomatic Research*, 49, 395-9. Retrieved from http://www.ncbi.nlm.nih.gov/pubmed/11182431.

PPD women. RA

Comparison:

4. Support Group vs Control

Measures:

1 - BDI - Beck Depression Inventory - Pre

- 2 BDI Beck Depression Inventory Post
- 3 PSS Perceived Stress Scale Pre
- 4 PSS Perceived Stress Scale Post

5 - ISEL - Interpersonal Support Evaluation List – Pre

- 6 ISEL Interpersonal Support Evaluation List Post
- 7 SEI Self Esteem Inventory Pre
- 8 SEI Self Esteem Inventory Post

Timing of Assessment:

- 6. Pre
- 7. Post test

Note: To calculate Post test, we added baseline mean to D (difference), and used pre-test SD. e.g. 15.73 + (-6.6) = 9.13

3. Clark, R., Tluczek, A., & Wenzel, A. (2003). Psychotherapy for postpartum depression: A preliminary report. *American Journal of Orthopsychiatry*, 73(4), 441-454.

PPD women, RA

Comparison:

- 12. Interpersonal psychotherapy (IPT) vs. Mother Infant Support Group (M-ITG)
- 13. Interpersonal psychotherapy (IPT) vs. Control
- 14. Mother Infant Support Group (M-ITG) vs. Control

Measures:

- 1 BDI Beck Depression Inventory Pre
- 2 BDI Beck Depression Inventory Post
- 3 CES-D Center for Epidemiological Studies Depression Scale Pre
- 4 CES-D Center for Epidemiological Studies Depression Scale Post
- 5 PSI Child Domain Total Pre
- 6 PSI Child Domain Total Post
- 7 PSI Child Adaptability Pre
- 8 PSI Child Adaptability Post
- 9 PSI Child Acceptability Pre

- 10 PSI Child Acceptability Post
- 11 PSI Child Demandingness Pre
- 12 PSI Child Demandingness Post
- 13 PSI Child Mood Pre
- 14 PSI Child Mood Post
- 15 PSI Child Distractibility/Hyperactivity Pre
- 16 PSI Child Distractibility/Hyperactivity Post
- 17 PSI Child Reinforces Pre
- 18 PSI Child Reinforces Post
- 19 PCERA Parent Child Early Relational Assessment Factor 1 Pre
- 20 PCERA Parent Child Early Relational Assessment Factor 1 Post
- 21 PCERA- factor 2 Pre
- 22 PCERA- factor 2 Post
- 23 PCERA- factor 3 Pre
- 24 PCERA- factor 3 Post
- 25 PCERA- factor 4 Pre
- 26 PCERA- factor 4 Post
- 27 PCERA- factor 5 Pre
- 28 PCERA- factor 5 Post
- 29 PCERA- factor 6 Pre
- 30 PCERA- factor 6 Post
- 31 PCERA- factor 7 Pre
- 32 PCERA- factor 7 Post
- 33 PCERA- factor 8 Pre

34 - PCERA- factor 8 - Post

- Timing of Assessment:
  - 10. pre
  - 11. post
- Cooper, P. J., Murray, L., Wilson, A., & Romaniuk, H. (2003). Controlled trial of the shortand long-term effect of psychological treatment of post-partum depression. I. Impact on maternal mood. *The British Journal of Psychiatry*, 182, 412-9. Retrieved from http://www.ncbi.nlm.nih.gov/pubmed/12724244.

Murray, L., Cooper, P. J., Wilson, A., & Romaniuk, H. (2003). Controlled trial of the short- and long-term effect of psychological treatment of post-partum depression: 2. Impact on the mother-child relationship and child outcome. *The British Journal of Psychiatry*, *182*, 420-7. Retrieved from http://www.ncbi.nlm.nih.gov/pubmed/12724245. (parent-child interactions) PRINT OUT

#### PPD women, RA

Comparison:

- 5. Cognitive Behavior Therapy (CBT) vs. Routine Primary Care
- 6. Cognitive Behavior Therapy (CBT) vs. Non-Directive Counseling
- 7. Cognitive Behavior Therapy (CBT) vs. Psychodynamic Therapy
- 8. Psychodynamic Therapy vs. Routine Primary Care

- 9. Psychodynamic Therapy vs. Non-Directive Counseling
- 10. Non-Directive Counseling vs. Routine Primary Care

#### Measures

- 1 EPDS Edinburgh Postnatal Depression Scale Post
- 2 EPDS Edinburgh Postnatal Depression Scale FU 9 mon
- 3 EPDS Edinburgh Postnatal Depression Scale FU 18 mon
- 4 EPDS Edinburgh Postnatal Depression Scale FU 5 yr
- 5 SCID Structured Clinical Interview for DSM III Diagnosis Post
- 6 SCID Structured Clinical Interview for DSM III Diagnosis FU 9 mon
- 7 SCID Structured Clinical Interview for DSM III Diagnosis FU 18 mon
- 8 SCID Structured Clinical Interview for DSM III Diagnosis FU 5 yr
- 9 Maternal management problems checklist Post
- 10 Murray et al 1996a global rating scales using video tape Post
- 11 BSQ Behavioural Screening Questionnaire (infant emotional and behavioral problems) FU 18 mon
- 12 Ainsworth Strange situation procedure (assessed infant attachment) FU 18 mon
- 13 Mental Development Index of the Bayley Scales (assessed infant cognitive development) FU 18 mon
- 14 Rutter A<sup>2</sup> Scale (assessed child behavior problems, parent report) FU 5 yr
- 15 PBCL Pre-school Behavioral Checklist (teacher report, child behavior problems) FU 5 yr
- 16 McCarthy Scale of Children's abilities (child cognitive development) FU 5 yr

#### Timing of Assessment

- 2. Post (4 months)
- 12. FU 9 mon
  - 3. FU- 18 mon

## 3.FU- 5 years

Note: measures 5-10 and 12, use #0201 where success is # without depression and failure is total-success.

For measure 11, 13-16, use #0601 where you enter the p-values and sample sizes, for only 1, 4, 6 comparison group – all are against control group.

 Dennis, C.L. (2003). The effect of peer support on postpartum depression: A pilot randomized controlled trial. *Canadian Journal of Psychiatry. Revue Canadienne de Psychiatrie*, 48(2), 115-24. Retrieved from http://www.ncbi.nlm.nih.gov/pubmed/12655910.

## PPD women, RA

## Comparison:

1. Telephone Peer Support plus Treatment as Usual (TAU) vs Treatment as Usual (TAU) Measures:

- 1 EPDS Edinburgh Postnatal Depression Scale Post
- 2 Rosenberg Self-esteem Scale (SES) Pre
- 3 Rosenberg Self-esteem Scale (SES) Post
- 4 Child Care stress Checklist Pre
- 5 Child Care stress Checklist Post
- 6 UCLA Loneliness Scale Pre

7 - UCLA Loneliness Scale - Post

Timing of Assessment:

1. Pre

2. post tx (8 weeks)

Note: For EPDS, post, complete it using chi-sq success and failures, #0201

 Honey, K. L., Bennett, P., & Morgan, M. (2002). A brief psycho-educational group intervention for postnatal depression. *British Journal of Clinical Psychology*, *41*, 405-409. doi: 10.1348/014466502760387515.

PPD Women, RA

Comparison:

1. Psycho-educational group (PEG) vs. Routine Primary Care (RPC)

Measures:

- 1 EPDS Edinburgh Postnatal Depression Scale Pre
- 2 EPDS Edinburgh Postnatal Depression Scale Post
- 3 EPDS Edinburgh Postnatal Depression Scale FU
- 4 Duke UNC Social Support Questionnaire Pre
- 5 Duke UNC Social Support Questionnaire Post
- 6 Duke UNC Social Support Questionnaire FU
- 7 DAS Dyadic (Marital) Adjustment Scale Pre
- 8 DAS Dyadic (Marital) Adjustment Scale Post
- 9 DAS Dyadic (Marital) Adjustment Scale FU
- 10 WCCR Ways of Coping Checklist Revised Pre
- 11 WCCR Ways of Coping Checklist Revised Post
- 12 WCCR Ways of Coping Checklist Revised FU

Note: for measures 4-12 that are not significant, use #0603 with ES being 0.

Timing of Assessment:

- 1. pre
- 2. post (8 weeks)
- 3. FU (6 months)

Note: No effects of time, group, or interactions between time and group (pg. 407).

 Horowitz, J. A., Bell, M., Trybulski, J., Munro, B. H., Moser, D., Hartz, S. A., McCordix, L., Sokol E.S. (2001). Promoting responsiveness between mothers with depressive symptoms and their infants. *Journal of Nursing Scholarship*, 33(4), 323-9. Retrieved from http://www.ncbi.nlm.nih.gov/pubmed/11775301.

PPD women, RA

comparison:

1 - Nurse Intervention vs. Control Group (Treatment as usual)

Measures:

- 1 BDI Beck Depression Inventory Pre
- 2 BDI Beck Depression Inventory Post
- 3 DMC Dyadic Mutuality Code Pre
- 4 DMC Dyadic Mutuality Code Post

Timing of Assessment:

1 - pre

2 - post

8.Van Doesum, K.T.M., Riksen-Walraven, J.M., Hosman, C.M.H, & Hoefnagels, C. (2008). A randomized controlled trial of a home-visiting intervention aimed at preventing relationship problems in depressed mothers and their infants. *Child development*, 79(3), 547-61.

Kerstein-Alvarez, L.E., Hosman, C.M.H., Riksen-Walraven, J.M, Van Doesum, K.T.M., & Hoefnagels, C. (2010). Long-term effects of a home-visiting intervention for depressed mothers and their infants. *Journal of Child Psychology and Psychiatry, and Allied Disciplines, 51*(10), 1160-70.

#### **Similar Treatment Comparison**

comparison:

1 - Mother-baby Intervention vs. Telephone Support

Measures:

- 1 Emotional Availability Scales (EAS) -maternal sensitivity Pre
- 2 Emotional Availability Scales (EAS) -maternal sensitivity Post
- 3 Emotional Availability Scales (EAS) -maternal sensitivity FU 6 mon
- 4 Emotional Availability Scales (EAS) -maternal structuring Pre
- 5 Emotional Availability Scales (EAS) -maternal structuring Post
- 6 Emotional Availability Scales (EAS) -maternal structuring FU 6 mon
- 7 Emotional Availability Scales (EAS) -maternal nonintrusiveness Pre
- 8 Emotional Availability Scales (EAS) -maternal nonintrusiveness Post
- 9 Emotional Availability Scales (EAS) -maternal nonintrusiveness FU 6 mon
- 10 Emotional Availability Scales (EAS) -maternal nonhostility Pre
- 11 Emotional Availability Scales (EAS) -maternal nonhostility Post
- 12 Emotional Availability Scales (EAS) -maternal nonhostility FU 6 mon
- 13 Emotional Availability Scales (EAS) -child responsiveness Pre
- 14 Emotional Availability Scales (EAS) -child responsiveness Post
- 15 Emotional Availability Scales (EAS) -child responsiveness FU 6 mon
- 16 Emotional Availability Scales (EAS) -child involvement Pre
- 17 Emotional Availability Scales (EAS) -child involvement Post
- 18 Emotional Availability Scales (EAS) -child involvement FU 6 mon
- 19 Beck Depression Index score (BDI) Pre
- 20 Beck Depression Index score (BDI) Post
- 21 Beck Depression Index score (BDI) FU 6 mon
- 22 Attachment Q-sort (AQS) attachment security FU 6 mon
- 23 Infant Toddler Social and Emotional Assessment (ITSEA) externalizing FU 6 mon
- 24 Infant Toddler Social and Emotional Assessment (ITSEA) internalizing FU 6 mon
- 25 Infant Toddler Social and Emotional Assessment (ITSEA) dysregulation FU 6 mon
- 26 Infant Toddler Social and Emotional Assessment (ITSEA) competence FU 6 mon
- 27 Quality of Maternal Interactive behavior FU- 49 mon

28 - Attachment Story Completion Task, adapted version (attachment security to mother) - FU-49 mon

- 29 Puppet Interview (self-esteem) FU 49 mon
- 30 California Child Q-set (ego resiliency) FU 49 mon
- 31 Peabody Picture Vocabulary Test (verbal intelligence) FU 49 mon
- 32 Preschool Social Behavior Questionnaire (PSBQ) (prosocial behaviour) FU 49 mon
- 33 Stress Response Scale (school adjustment), teacher report FU 49 mon
- 34 Child Behavior Checklist (CBCL/1.5-5) mother rated, internalising problems FU 49 mon
- 35 Caregiver-Teacher Report Form (C-TRF) teacher, internalising problems FU 49 mon
- 36 Child Behavior Checklist (CBCL/1.5-5) mother rated, externalising problems FU 49 mon
- 37 Caregiver-Teacher Report Form (C-TRF) teacher, externalising problems FU 49 mon

Timing of Assessment:

- 1 pre
- 2 post test
- 3 FU: 6 month
- 4- FU- 49 months (study 75)
- 44. Meager, I., & Milgrom, J. (1996). Group treatment for postpartum depression: A pilot study. *Australian and New Zealand Journal of Psychiatry*, 30, 852-860. doi: 10.3109/00048679609065055.

RA, PPD \*\* Camile move this to RA section, after you code it.

Comparison:

- 1. Group Treatment (based on social/emotional/partner support, education, CBT,
- networking, communication, practice homework tasks) vs. Control

Measures:

- 1 BDI Beck Depression Inventory Post
- 2 EPDS Edinburgh Postnatal Depression Scale Post
- 3 POMS depression Profile of Mood States Post
- 4 POMS tension Post
- 5 POMS confusion Post
- 6 POMS fatigue Post

Timing of Assessment:

2- post (10-weeks)

Note: Use p-values on pg. 857

- 45. Milgrom, J., Negri, L. M., Gemmill, A. W., McNeil, M., & Martin, P. R. (2005). A randomized controlled trial of psychological interventions for postnatal depression. *The British Journal of Cinical Psychology*, *44*, 529-42. doi: 10.1348/014466505X34200.
- RA, PPD \*\* Camile move this to RA section, after you code it. Comparison:
  - 1. Cognitive Behavior Therapy Group vs. Group Counseling
  - 2. Cognitive Behavior Therapy Group vs. Individual Counseling
  - 3. Cognitive Behavior Therapy Group vs. Routine Primary Care
  - 4. Group Counseling vs. Individual Counseling

- 5. Group Counseling vs. Routine Primary Care
- 6. Individual Counseling vs. Routine Primary Care

Measures:

- 1 BAI Beck Anxiety Inventory Pre
- 2 SPS Social Provisions Scale Pre
- 3 BDI Beck Depression Inventory Pre
- 4 BAI Beck Anxiety Inventory Post
- 5 SPS Social Provisions Scale Post
- 6 BDI Beck Depression Inventory Post
- 7 BDI Beck Depression Inventory FU

Timing of Assessment: [hard to code since they only have graphs]

- 1. pre
- 2. post
- 3. FU

NOTE: Convert all SE into S, then use M and SD for ES.

 Morrell, C. J., Warner, R., Slade, P., Dixon, S., Walters, S., Paley, G., et al. (2009). Psychological interventions for postnatal depression: Cluster randomised trial and economic evaluation. The ponder trial. *Health Technology Assessment*, 13(30), iii-iv, xi-xiii, 1-153. doi: 10.3310/hta13300.

PPD women, RA using cluster levels Comparison:

- 1 CBA vs. PCA (person-centered)
- 2 CBA vs. Health Visitor TAU
- 3 PCA vs. Health Visitor TAU

Measures: (starts from pg. 56-66)

- 1 EPDS Edinburgh Postnatal Depression Scale FU 6 mon
- 2 SF-12 PCS, physical component summary FU 6 mon
- 3 SF-12 MCS, mental component summary FU 6 mon
- 4 SF-6D FU 6 mon
- 5 CORE-OM well-being FU 6 mon
- 6 CORE-OM risk FU 6 mon
- 7 CORE-OM symptoms FU 6 mon
- 8 CORE-OM functioning FU 6 mon
- 9 CORE-OM total score FU 6 mon
- 10 State Trait Anxiety Inventory -state FU 6 mon
- 11 State Trait Anxiety Inventory trait FU 6 mon
- 12 PSI (Parent Stress Inventory) parenting distress FU 6 mon
- 13 PSI PCDI (parent-child dysfunctional interaction) FU 6 mon
- 14 PSI difficult child FU 6 mon
- 15 PSI total stress FU 6 mon

Timing of Assessment:

1. FU - 6 month

 Mulcahy, R., Reay, R. E., Wilkinson, R. B., & Owen, C. (2010). A randomised control trial for the effectiveness of group interpersonal psychotherapy for postnatal depression. *Archives of Women's Mental Health*, 13, 125-39. Retrieved June 24, 2010, from http://www.ncbi.nlm.nih.gov/pubmed/19697094.

PPD women, RA

- Comparison:
  - 1. Interpersonal Psychotherapy (IPT) Group vs. TAU

Measures

- 1 EPDS Edinburgh Postnatal Depression Scale Pre
- 2 BDI Beck Depression Inventory Pre
- 3 HAM-D Hamilton Depression Rating Scale Pre
- 4 DAS Dyadic Adjustment Scale Pre
- 5 ISEL Interpersonal Support Evaluation List Pre
- 6 MAI Maternal Attachment Inventory Pre
- 7 EPDS Edinburgh Postnatal Depression Scale Post
- 8 BDI Beck Depression Inventory Post
- 9 HAM-D Hamilton Depression Rating Scale Post
- 10 DAS Dyadic Adjustment Scale Post
- 11 ISEL Interpersonal Support Evaluation List Post
- 12 MAI Maternal Attachment Inventory Post
- 13 EPDS Edinburgh Postnatal Depression Scale FU
- 14 BDI Beck Depression Inventory FU
- 15 DAS Dyadic Adjustment Scale FU
- 16 ISEL Interpersonal Support Evaluation List FU
- 17 MAI Maternal Attachment Inventory FU

Timing of Assessment

- 1. Pre
- 2. Post tx (8 weeks)
- 3. FU 3 mon
- O'Hara, M. W., Stuart, S., Gorman, L. L., & Wenzel, A. (2000). Efficacy of interpersonal psychotherapy for postpartum depression. *Archives of General Psychiatry*, 57, 1039-45. Retrieved from http://www.ncbi.nlm.nih.gov/pubmed/11074869.

Forman, D., O'Hara, M., Stuart, S., Gorman, L., Larsen, K., & Coy, K. (2007). Effective treatment for postpartum depression is not sufficient to improve the developing mother-child relationship. *Development and Psychopathology*, *19*, 585-602.

Note: Will not use Forman study because it splits the IPT group into two groups (recovered and not recovered)

RA, PPD [part of O'Hara 2000 study]

Comparison:

- 1 Interpersonal Psychotherapy (IPT) vs. Control
- 2 Interpersonal Psychotherapy (IPT) vs. nondepressed group (part of Forman, 2007 study) Measures:
- 1 HRSD Hamilton Rating Scale for Depression Pre
- 2 BDI Beck Depression Inventory Pre
- 3 SAS Social Adjustment Scale Pre
- 4 PostPartum Adjustment Scale Pre
- 5 DAS Dyadic Adjustment Scale Pre
- 6 HRSD Hamilton Rating Scale for Depression Post
- 7 BDI Beck Depression Inventory Post
- 8 SAS Social Adjustment Scale Post
- 9 PostPartum Adjustment Scale Post
- 10 DAS Dyadic Adjustment Scale Post
- 11 Maternal responsiveness (Ainsworth Global ratings & Kochanska's coding system) (part of Forman, 2007 study) Pre
- 12 PSI Child Domain Total (part of Forman, 2007 study) Pre
- 13 PSI Parent Domain Total (part of Forman, 2007 study) Pre
- 14 Observed infant negative emotion (part of Forman, 2007 study) Pre
- 15 Observed infant positive emotion (part of Forman, 2007 study) Pre
- 16 Infant Behavior Questionnaire: Infant Negative Emotion (part of Forman, 2007 study) Pre
- 17 Infant Behavior Questionnaire: Infant Positive Emotion(part of Forman, 2007 study) Pre
- 18 Maternal responsiveness (Ainsworth Global ratings & Kochanska's coding system) (part of Forman, 2007 study) Post
- 19 PSI Child Domain Total (part of Forman, 2007 study) Post
- 20 PSI Parent Domain Total (part of Forman, 2007 study) Post
- 21 Observed infant negative emotion (part of Forman, 2007 study) Post
- 22 Observed infant positive emotion (part of Forman, 2007 study) Post
- 23 Infant Behavior Questionnaire: Infant Negative Emotion (part of Forman, 2007 study) Post
- 24 Infant Behavior Questionnaire: Infant Positive Emotion(part of Forman, 2007 study) Post
- 25 Waters' Attachment O-set (child's attachment security)(part of Forman, 2007 study) FU
- 26 Child Behavior Checklist Internalizing Problems (part of Forman, 2007 study) FU
- 27 Child Behavior Questionnaire Extrav/surgency (child's temperament) (part of Forman, 2007 study) FU
- 28 Child Behavior Questionnaire Negative Affectivity (child's temperament) (part of Forman, 2007 study) FU

Timing of Assessment:

- 1. pre
- 2. post tx (12 weeks, 9 months part of Forman 2007 study)
- 3. FU (18 months) (part of Forman, 2007 study)
- 12. Prendergast, J., & Austin, M.-Paule. (2001). Early childhood nurse-delivered cognitive behavioural counselling for post-natal depression. *Australasian Psychiatry*, 9(3), 255-259.

## RA, PPD

Comparison:

1 - Nurses trained in Cognitive Behavior Therapy vs. Routine Primary Care

Measures:

- 1 EPDS Edinburgh Postnatal Depression Scale Pre
- 2 MADRS Montgomery-Asberg Depression Rating Scale Pre
- 3 EPDS Edinburgh Postnatal Depression Scale Post
- 4 MADRS Montgomery-Asberg Depression Rating Scale Post
- 5 EPDS Edinburgh Postnatal Depression Scale FU
- 6 MADRS Montgomery-Asberg Depression Rating Scale FU

Timing of Assessment:

- 1. pre
- 2. post
- 3. FU 6 months
- Rojas, G., Fritsch, R., Solis, J., Jadresic, E., Castillo, C., González, M., et al. (2007). Treatment of postnatal depression in low-income mothers in primary-care clinics in Santiago, Chile: A randomised controlled trial. *The Lancet*, 370(9599), 1629-1637. Retrieved from http://linkinghub.elsevier.com/retrieve/pii/S0140673607616857.

PPD women, RA

Comparison:

1 - Multicomponent intervention (drug psycho ed) vs. Treatment as Usual (TAU) Measure

- 1 EPDS Edinburgh Postnatal Depression Scale Pre
- 2 SF-36 short form- mental health Pre
- 3 SF-36 short form- emotional role Pre
- 4 SF-36 short form- social function Pre
- 5 SF-36 short form- vitality Pre
- 6 EPDS Edinburgh Postnatal Depression Scale Post
- 7 SF-36 short form- mental health Post
- 8 SF-36 short form- emotional role Post
- 9 SF-36 short form- social function Post
- 10 SF-36 short form- vitality Post
- 11 EPDS Edinburgh Postnatal Depression Scale FU
- 12 SF-36 short form- mental health FU
- 13 SF-36 short form- emotional role FU
- 14 SF-36 short form- social function -FU
- 15 SF-36 short form- vitality FU

Timing of Assessment

- 1. Pre (baseline)
- 2. post tx (3 months, 1 month after tx)
- 3. FU (@6 months, but 3 mon after tx)

Notes: \*pg. 1631, "women in this group received medical appts for weeks 2 and 4 and subsequently every month for the first 6 months." But 8 weeks of group therapy

46. Ugarriza, D. (2004). Group therapy and its barriers for women suffering from postpartum depression. *Archives of Psychiatric Nursing*, *18*(2), 39-48. Retrieved August 27, 2010, from http://linkinghub.elsevier.com/retrieve/pii/S0883941704000196.

RA, PPD \*\* Camile move this to RA section, after you code it. Comparison:

 Gruen Group Therapy vs. Control Measures:
 1 - BDI - Beck Depression Inventory – Pre
 2 - BDI - Beck Depression Inventory - Post

2 - BDI - Beck Depression Inventory - P

Timing of Assessment:

- 1. pre
- 2. post (10 weeks)

#### Meds VS Meds

12. Chun-Liu, Q., Bo, X., & X, W.-J. (2005). A controlled clinical trial of citalopram and citalopram combined with psychotherapy in the treatment of postpartum depression. Zhongguo Xin Li Wei Wheng Za Zhi (Chinese Mental Health Journal), 19(12), 847-848. PPD women, RA Not in English

 Freeman, M. P., Hibbeln, J. R., Wisner, K. L., Brumbach, B. H., Watchman, M., & Gelenberg, A. J. (2006). Randomized dose-ranging pilot trial of omega-3 fatty acids for postpartum depression. *Acta Psychiatrica Scandinavica*, 113, 31-5. doi: 10.1111/j.1600-0447.2005.00660.x.

## RA, PPD Similar Treatment Comparison

Comparison:

- 1. omega-3 fatty acid 0.5g/day vs. omega-3 fatty acid 1.4g/day
- 2. omega-3 fatty acid 0.5g/day vs. omega-3 fatty acid 2.8g/day
- 3. omega-3 fatty acid 1.4g/day vs. omega-3 fatty acid 2.8g/day

\*\* remember to convert g to mg!

Measures:

- 1 EPDS Edinburgh Postnatal Depression Scale Pre
- 2 HRSD Hamilton Rating Scale for Depression Pre
- 3 EPDS Edinburgh Postnatal Depression Scale Post
- 4 HRSD Hamilton Rating Scale for Depression Post

Timing of Assessment:

- 1. pre
- 2. post (8 weeks)

Note: All not significant (pg. 34), use #0603, to code ES.

 Gregoire, A., Everitt, B., Henderson, A. F., & Studd, J. W. W. (1996). Transdermal oestrogen for treatment of severe postnatal depression. *The Lancet*, *347*, 930-933.
 PPD women, RA Comparison: 1. 17Beta-oestradiol (transdermal oestrogen) vs placebo

Measures:

1 - EPDS - Edinburgh Postnatal Depression Scale - Pre

2 - SADS - Schedule for Affective Disorders and Schizophrenia - Pre

3 - EPDS - Edinburgh Postnatal Depression Scale - Post

4 - SADS - Schedule for Affective Disorders and Schizophrenia - Post

Timing of Assessment:

- 1. pre (baseline scores)
- 2. post (6 months)

Note: EPDS post ES were measured by ruler from chart to get M and solving for SE to get SD, SADS use p-value of .02 for #0601.

16.Lawrie, T. A., Hofmeyr, G. J., De Jager, M., Berk, M., Paiker, J., & Viljoen, E. (1998). A double-blind randomised placebo controlled trial of postnatal norethisterone enanthate: The effect on postnatal depression and serum hormones. *British Journal of Obstetrics and Gynaecology*, 105, 1082-90. Retrieved from

http://www.ncbi.nlm.nih.gov/pubmed/9800931.

Not strict PPD population, RA

Comparison:

1. Norethisterone (synthetic progestogen) vs. placebo

Measures:

- 1 MADRS Montgomery-Asberg Depression Rating Scale Pre
- 2 EPDS Edinburgh Postnatal Depression Scale Pre
- 3 MADRS Montgomery-Asberg Depression Rating Scale Post
- 4 EPDS Edinburgh Postnatal Depression Scale Post
- 5 MADRS Montgomery-Asberg Depression Rating Scale FU
- 6-EPDS-Edinburgh Postnatal Depression Scale FU

Timing of Assessment:

- 1. <del>pre</del>
- 2. <del>post tx (6 week)</del>

3. FU-3 month

Note: no length of tx, only a one-time intervention, 48 hours after delivery, not strict PPD population.

17. Su, K.-P., Huang, S.-Y., Chiu, T.-H., Huang, K.-C., Huang, C.-L., Chang, H.-C., et al. (2008). Omega-3 fatty acids for major depressive disorder during pregnancy: Results from a randomized, double-blind, placebo-controlled trial. *The Journal of Clinical Psychiatry*, 69(4), 644-51. Retrieved from http://www.ncbi.nlm.nih.gov/pubmed/18370571.

RA, pregnant mothers

Comparison:

1. Omega-3 Fatty acids vs Placebo

Measures:

1 - HAM-D - Hamilton Depression Rating Scale - Pre

2 - EPDS - Edinburgh Postnatal Depression Scale - Pre

3 - BDI - Beck Depression Inventory - Pre

4 - HAM-D - Hamilton Depression Rating Scale - Post

5 - EPDS - Edinburgh Postnatal Depression Scale - Post

6 - BDI - Beck Depression Inventory - Post

Timing of Assessment:

pre
 post (8 weeks)
 Note: pregnant mothers, not PPD mothers

## Wisner, K. L., Hanusa, B. H., Perel, J. M., Peindl, K. S., Piontek, C. M., Sit, D. K. Y., et al. (2006). Postpartum depression a randomized trial of sertraline versus nortriptyline. *Journal* of Clinical Psychopharmacology, 26, 353-60. Retrieved August 27, 2010, from <u>http://www.ncbi.nlm.nih.gov/pubmed/16855451.</u>)

Logsdon, M., Wisner, K., Hanusa, B., & Phillips, A. (2003). Role functioning and symptom remission in women with postpartum depression after antidepressant treatment. *Archives of Psychiatric Nursing*, 17(6), 276-283. doi: 10.1053/j.apnu.2003.10.004.
Note: pro/post study of one comparison group

Note: pre/post study of one comparison group

## PPD women, RA Similar Treatment Comparison

Comparison:

1. Sertraline vs Nortriptyline

Measures:

- 1 HRSD 17-item Hamilton Rating Scale for Depression Post
- 2 GAS Global Assessment Scale- Functioning Post
- 3 HRSD 17-item Hamilton Rating Scale for Depression FU
- 4 GAS Global Assessment Scale- Functioning FU

Timing of Assessment

- 2. post tx (8 weeks), pg. 358
- 3. FU (20-24 weeks)

Note: time to response, is not a primary outcome interest

 Yonkers, K. A., Lin, H., Howell, H. B., Heath, A. C., & Cohen, L. S. (2008). Pharmacologic treatment of postpartum women with new-onset major depressive disorder: A randomized controlled trial with paroxetine. *The Journal of Clinical Psychiatry*, 69(4), 659-65. Retrieved from http://www.ncbi.nlm.nih.gov/pubmed/18363420.

PPD women, RA

Comparison:

1. Paroextine vs. Placebo

Measures:

1 - IDS-SR - Inventory of Depressive Symptomatology-Self-Report - Pre

2 - HAMD - 17-item Hamilton Rating Scale for Depression - Pre

3 - CGI-S - Clinical Global Impressions- Severity of Illness - Pre

4 - IDS-SR - Inventory of Depressive Symptomatology-Self-Report - Post

5 - HAMD - 17-item Hamilton Rating Scale for Depression - Post

6 - CGI-S - Clinical Global Impressions- Severity of Illness - Post

Timing of Assessment:

- 1. pre
- 2. post

## <u>Alternative</u>

 Armstrong, K., & Edwards, H. (2003). The effects of exercise and social support on mothers reporting depressive symptoms: A pilot randomized controlled trial. *International Journal* of Mental Health Nursing, 12, 130-8. Retrieved from http://www.ncbi.nlm.nih.gov/pubmed/12956024.

PPD, women, RA

Comparison:

1. exercise and social support vs. control

Measures:

1 - EPDS - Edinburgh Postnatal Depression Score - Pre

2 - DASS - Depression Anxiety Stress Scale - Pre

3 - GHQ-12 - General Health Questionnaire - Pre

4 - SSI - Social Support Interview - Pre

5 - EPDS - Edinburgh Postnatal Depression Score - Post

6 - DASS - Depression Anxiety Stress Scale - Post

7 - GHQ-12 - General Health Questionnaire - Post

8 - SSI - Social Support Interview - Post

Timing of Assessment:

1. pre

2. post tx (12 weeks)

Note: pg. 134, just over half of the mothers were taking medication and only a limited number were receiving counseling.

21. Armstrong, K., Phys, D., & Bed, E. (2004). The effectiveness of a pram-walking exercise programme in reducing depressive symptomatology for postnatal women. *International Journal of Nursing Practice*, *10*, 177-194.

PPD women, RA

Comparison:

1. Pram-walking group vs Social Support group

Measures:

- 1 EPDS Edinburgh Postnatal Depression Scale Pre
- 2 VO2max maximum volume of oxygen consumption Pre
- 3 SSI Social Support Interview Pre
- 4 EPDS Edinburgh Postnatal Depression Scale Post
- 5 VO2max maximum volume of oxygen consumption Post

6 - SSI - Social Support Interview - Post

Timing of Assessment:

- 1. pre
- 2. post tx (12 weeks)

Note: pg. 183, half of the participants also received counseling and were taking antidepressants

22. Corral, M., Wardrop, A. A., Zhang, H., Grewal, A. K., & Patton, S. (2007). Morning light therapy for postpartum depression. *Archives of Women's Mental Health*, *10*, 221-4. doi: 10.1007/s00737-007-0200-1.

PPD women, RA

Comparison:

1. bright light vs. dim red light

Measures:

- 1 SIGH-SAD 29-item Structured Interview Guide for the Hamilton Depression Rating Scale-Seasonal Affective Disorder Version - Pre
- 2 EPDS Edinburgh Postnatal Depression Scale Pre
- 3 CGI Clinical Global Improvement Pre
- 4 CGI-S Clinical Global Impressions Severity of Illness SPAQ Seasonal Pattern Assessment Questionnaire - Pre
- 5 SIGH-SAD 29-item Structured Interview Guide for the Hamilton Depression Rating Scale-Seasonal Affective Disorder Version - Post
- 6 EPDS Edinburgh Postnatal Depression Scale Post
- 7 CGI Clinical Global Improvement Post
- 8 CGI-S Clinical Global Impressions Severity of Illness SPAQ Seasonal Pattern Assessment Questionnaire - Post

Timing of Assessment:

- 1. pre
- 2. post tx (week 6)

# 22. Demissie, Z. (2010). The Associations Between Physical Activity and Antepartum and Postpartum Depression. UMI.

Note: not treatment study

Da Costa, D., Lowensteyn, I., Abrahamowicz, M., Ionescu-Ittu, R., Dritsa, M., Rippen, N., et al. (2009). A randomized clinical trial of exercise to alleviate postpartum depressed mood. *Journal of Psychosomatic Obstetrics and Gynaecology*, 30(3), 191-200. doi: 10.1080/01674820903212136.

Dritsa, M., Da Costa, D., Dupuis, G., Lowensteyn, I., & Khalifé, S. (2008). Effects of a home-based exercise intervention on fatigue in postpartum depressed women: Results of a randomized controlled trial. *Annals of Behavioral Medicine*, *35*, 179-87. doi: 10.1007/s12160-008-9020-4.

PPD women, RA

Comparison:

- 1. Home Exercise program vs Treatment as Usual (TAU)
- Timing of Assessment:
  - 1. pre
  - 2. post tx (3 months)

## 3. FU (6 months)

Measures:

- 1 EPDS Edinburgh Postnatal Depression Scale Pre [from 2009]
- 2 HAM-D Hamilton Rating Scale for Depression Pre from 2009]
- 3 EPDS Edinburgh Postnatal Depression Scale Post
- 4 HAM-D Hamilton Depression Rating Scale Post
- 5 MFI-20 Multidimensional Fatigue inventory Physical Fatigue Pre
- 6 MFI-20 Mental Fatigue Pre
- 7 MFI-20 General Fatigue Pre
- 8 MFI-20 Reduced Motivation Pre
- 9 MFI-20 Reduced Activity Pre
- 10 MFI-20 Multidimensional Fatigue inventory Physical Fatigue Post
- 11 MFI-20 Mental Fatigue Post
- 12 MFI-20 General Fatigue Post
- 13 MFI-20 Reduced Motivation Post
- 14 MFI-20 Reduced Activity Post
- 15 MFI-20 Multidimensional Fatigue inventory Physical Fatigue FU
- 16 MFI-20 Mental Fatigue FU
- 17 MFI-20 General Fatigue FU
- 18 MFI-20 Reduced Motivation FU
- 19 MFI-20 Reduced Activity FU

Timing of Assessment:

- 1. pre
- 2. post
- 3. FU 3 months

Note: For measures 3-4, use means from graph (pg. 195), and pretest SD scores from (pg. 194) For measures 10-19, calculate SD by using CI and then use #0402 and enter change mean. On 8/25/11, I emailed Dr. DaCosta and Dritsa for SD for EPDS and HAMD post and FU measures.

24. Fleming, a. S., Klein, E., & Corter, C. (1992). The Effects of a Social Support Group on Depression, Maternal Attitudes and Behavior in New Mothers. Journal of Child Psychology and Psychiatry (Vol. 33, pp. 685-698). doi: 10.1111/j.1469-7610.1992.tb00905.x.

pg. 687, recruits PPD and nondepressed people to be in the same groups? Note: not treatment study, prevention

61. Field, T., Grizzle, N., Scafidi, F., & Schanberg, S. (1996). Massage and relaxation therapies ' effects on depressed adolescent mothers. *Adolescence*, *31*, 903 - 911.\*\*Move to RA. Comparison:

1 - Massage Therapy vs. Relaxation Therapy Measures:

- 1 POMS Profile of Mood States Post
- 2 State Anxiety Scale Post
- 3 Behavior Observation Scale state Post
- 4 Behavior Observation Scale affect Post

5 - Behavior Observation Scale - activity - Post

6 - Behavior Observation Scale - vocalization - Post

7 - Behavior Observation Scale - anxiety - Post

8 - Behavior Observation Scale - cooperation - Post

9 - Behavior Observation Scale - fidgetiness - Post

Timing of Assessment:

2 - post at 5 weeks

Note: In ES, only code for measures 3-9, using significant or non-significant #0602 or 0603.

25. Heh, S.-S., Huang, L.-H., Ho, S.-M., Fu, Y.-Y., & Wang, L.-L. (2008). Effectiveness of an exercise support program in reducing the severity of postnatal depression in Taiwanese women. *Birth*, *35*(1), 60-5. doi: 10.1111/j.1523-536X.2007.00192.x.

RA, PPD (pg. 62)

Comparison:

1. Exercise and Social Support Group vs. Treatment as Usual (TAU) Measures:

1 - EPDS - Edinburgh Postnatal Depression Scale - Pre

2 - EPDS - Edinburgh Postnatal Depression Scale - Post

Timing of Assessment:

1. pre

2. post (5 months)

26.Holden, J. M., Sagovsky, R., Cox, J. L., Bmj, S., Medical, B., Jan, N., et al. (1989). Counselling in a general practice setting : Controlled study of health visitor intervention in treatment of postnatal depression. *British Medical Journal*, 298, 223-6.

PPD Women, RA

Comparison:

1. Counseling by health visitor vs. Control

Measures:

1 - Goldberg's standardized psychiatric interview (total score) - Pre

- 2 EPDS Edinburgh Postnatal Depression Scale Pre
- 3 Goldberg's standardized psychiatric interview (observed depression) Pre
- 4 Goldberg's standardized psychiatric interview Post
- 5 EPDS Edinburgh Postnatal Depression Scale Post
- 6 Goldberg's standardized psychiatric interview (observed depression) Post

7 - DSM depressive criteria - Post

Timing of Assessment:

1. pre (time 1)

2. post (time 2)

Note: will use p-values to calculate ES, #0601

27. Manber, R., Schnyer, R. N., Allen, J. J., Rush, A. J., & Blasey, C. M. (2004). Acupuncture: a promising treatment for depression during pregnancy. Journal of affective disorders, 83(1), 89-95. doi: 10.1016/j.jad.2004.05.009. Note: Not a PPD population

27. Misri, S., Kostaras, X., Fox, D., et al. (2000). The impact of partner support in the treatment of postpartum depression. Canadian Journal of Psychiatry, 45, 554-8.

PPD women, RA

Similar Treatment ComparisonComparison:

1. Partner Support Group vs. Control (All therapy sessions alone) Measures:

- 1 EPDS Edinburgh Postnatal Depression Scale Pre
- 2 Kellner Symptom Questionnaire- Pre
- 3 DAS Dyadic Adjustment Scale Pre
- 4 PBI Parental Bonding Instrument Pre
- 5 DAS Dyadic Adjustment Scale, partner report Pre
- 6- GHQ-12- General Health Questionnaire, partner report- Pre
- 7 PBI Parental Bonding Instrument, partner report- Pre
- 8 EPDS Edinburgh Postnatal Depression Scale Post
- 9-Kellner Symptom Questionnaire-Post
- 10 DAS Dyadic Adjustment Scale Post
- 11-PBI-Parental Bonding Instrument-Post
- 12 DAS -Dyadic Adjustment Scale, partner report Post
- 13 GHQ-12- General Health Questionnaire, partner report- Post
- 14 PBI Parental Bonding Instrument, partner report- Post
- 15 GHQ-12- General Health Questionnaire, partner report- Post

Timing of Assessment:

- 1. Pre
- 2. Post tx (visit 6)
- 3. FU (visit 7, 1 month)
- O'Higgins, M., St James Roberts, I., & Glover, V. (2008). Postnatal depression and mother and infant outcomes after infant massage. *Journal of Affective Disorders*, 109, 189-92. doi: 10.1016/j.jad.2007.10.027.
- RA, PPD women

EDIT:

Comparison 1: RA, but Comp 2 &3: NON RA

comparison:

- 1 baby massage vs. support group
- 2 baby massage vs. control group (non depressed women)
- 3 support group vs. control group

Measures:

- 1 EPDS Edinburgh Postnatal Depression Scale Pre
- 2 SSAI Spielberger State Anxiety Inventory Pre

- 3 ICQ Infant Characteristics Questionnaire Pre
- 4 ICQ Maternal Sensitivity in Interaction Pre
- 5 ICQ Infant Performance in Interaction Pre
- 6 ICQ Overall Interaction Pre
- 7 EPDS Edinburgh Postnatal Depression Scale Post
- 8 SSAI Spielberger State Anxiety Inventory Post
- 9 ICQ Infant Characteristics Questionnaire Post
- 10 ICQ Maternal Sensitivity in Interaction Post
- 11 ICQ Infant Performance in Interaction Post
- 12 ICQ Overall Interaction Post
- 13 EPDS Edinburgh Postnatal Depression Scale FU
- 14 SSAI Spielberger State Anxiety Inventory FU
- 15 ICQ Infant Characteristics Questionnaire FU
- 16 ICQ Maternal Sensitivity in Interaction FU
- 17 ICQ Infant Performance in Interaction FU
- 18 ICQ Overall Interaction FU

Timing of Assessment:

- 1 pre
- 2 post
- 3 FU one year
- 29. Onozawa, K., Glover, V., Adams, D., Modi, N., & Kumar, R. C. (2001). Infant massage improves mother-infant interaction for mothers with postnatal depression. *Journal of Affective Disorders*, *63*, 201-7. Retrieved from

http://www.ncbi.nlm.nih.gov/pubmed/11246096.

PPD women, RA

comparison:

1 - Infant Massage plus support group vs. Support Group

Measures:

1 - EPDS - Edinburgh Postnatal Depression Scale - Post

Timing of Assessment:

2 - post

Note: Emailed V. Glover for M and SD for study on 8/25/11. Calculate post tx, using p-value from pg. 204.

29. Small, R., Lumley, J., Donohue, L., Potter, A., Waldenström, U., & Waldenstr, U. (2000).Randomised Controlled Trial Of Midwife Led Debriefing To Reduce Maternal Depression After Operative Childbirth Papers Randomised reduce controlled depression trial of midwife after led debriefing childbirth to maternal operative. *Group*, *321*(7268), 1043-1047. women, RA (prevention study, reduce PPD sx)

 Tamaki, A. (2008). Effectiveness of home visits by mental health nurses for Japanese women with post-partum depression. *International Journal of Mental Health Nursing*, 17, 419-27. doi: 10.1111/j.1447-0349.2008.00568.x.

RA, PPD

Comparison:

- 1. Home Visits by Nurses vs. Treatment as Usual (TAU) Measures:
- 1 EPDS Edinburgh Postnatal Depression Scale Post
- 2 Quality of Life physical Post
- 3 Quality of Life psychological Post
- 4 Quality of Life social Post
- 5 Quality of Life environmental Post
- 6 Quality of Life global Post

Timing of Assessment:

- 1. pre (time 1)
- 2. post (time 3)

Note: Tried to email Dr. Tamaki on 8/25/11, however it is an incorrect email error. Because of this, only used post measurements.

 Wickberg, B., & Hwang, C. P. (1996). Counseling of postnatal depression: A controlled study on a population based Swedish sample. *Journal of Affective Disorders*, 39, 209-16. Retrieved from http://www.ncbi.nlm.nih.gov/pubmed/8856425. PRINT OUT

PPD women, RA

Comparison:

1. Non-directive Counseling (Nurse) vs. Treatment as Usual (TAU) Measures:

- 1 MADRS Montgomery-Asberg Depression Rating Scale Pre
- 2 DSM 3 Criteria for Depressive Symptoms Pre
- 3 MADRS Montgomery-Asberg Depression Rating Scale Post
- 4 DSM 3 Criteria for Depressive Symptoms Post

Timing of Assessment:

- 1. pre (time 1)
- 2. post (time 2)

Note: use 0201, for measure 2 and 4 using info on pg. 212. For measures 1 & 3, use SD: 11.1.

## **Therapy VS Meds**

32. Appleby, L., Warner, R., Whitton, A., & Faragher, B. (1997). A controlled study of fluoxetine and cognitive-behavioural counselling in the treatment of postnatal depression. *British Medical Journal*, 314(7085), 932-6. Retrieved from http://www.pubmedcentral.nih.gov/articlerender.fcgi?artid=2126383&tool=pmcentrez&ren dertype=abstract.

## PPD women, RA

Comparison:

- 1. Fluoxetine plus 1 session CBT vs. Fluoxetine plus 6 session CBT
- 2. Fluoxetine plus 1 session CBT vs. Placebo plus 1 session CBT
- 3. Fluoxetine plus 1 session CBT vs. Placebo plus 6 sessions CBT
- 4. Fluoxetine plus 6 session CBT vs. Placebo plus 1 session CBT
- 5. Fluoxetine plus 6 session CBT vs. Placebo plus 6 sessions CBT

6. Placebo plus 1 session CBT vs. Placebo plus 6 sessions CBT Measures:

- 1 CIS Clinical Interview Schedule (for antidepressant trials) Pre
- 2 EPDS Edinburgh Postnatal Depression Scale Pre
- 3 HAM-D Hamilton Depression Rating Scale Pre
- 4 CIS Clinical Interview Schedule (for antidepressant trials) Post
- 5 EPDS Edinburgh Postnatal Depression Scale Post
- 6 HAM-D Hamilton Depression Rating Scale Post

Timing of Assessment:

- 1. pre
- 2. post tx (12 weeks)

Note: Does not include mg amount for fluoxetine and placebo. Sent an email to Louis Appleby on 8/25/11 to ask about dosage. For ES, use intent to treat analysis in [].

- Misri, S., Reebye, P., Corral, M., & Milis, L. (2004). The use of paroxetine and cognitivebehavioral therapy in postpartum depression and anxiety: A randomized controlled trial. *Journal Clinical Psychiatry*, 65(9), 1236-41.
  - Misri, S., Reebye, P., Milis, L., & Shah, S. (2006). The impact of treatment intervention on parenting stress in postpartum depressed mothers: A prospective study. *The American Journal of Orthopsychiatry*, 76(1), 115-9. doi: 10.1037/0002-9432.76.1.115.

PPD women, RA

Comparison:

1. Paroxetine vs. Paroxetine and Cognitive Behavior Therapy Measures:

1 - HAM-D - Hamilton Depression Rating Scale - Pre

- 2 HAM-A Hamilton Rating Scale for Anxiety Pre
- 3 EPDS Edinburgh Postnatal Depression Scale Pre
- 4 YBOCS Yale-Brown Obsessive Compulsive Scale Pre
- 5 CGI-S Clinical Global Impressions- Severity of Illness Pre
- 6 HAM-D Hamilton Depression Rating Scale Post
- 7 HAM-A Hamilton Rating Scale for Anxiety Post
- 8 EPDS Edinburgh Postnatal Depression Scale Post
- 9 YBOCS Yale-Brown Obsessive Compulsive Scale Post
- 10 CGI-S Clinical Global Impressions- Severity of Illness Post
- 11 PSI Parenting Stress Index total stress scores [from Misri, 2006] Pre
- 12 PSI Parenting Stress Index total stress scores [from Misri, 2006] Post
- 13 PSI Parenting Stress Index Parent Domain scores [from Misri, 2006] Pre
- 14 PSI Parenting Stress Index Parent Domain scores [from Misri, 2006] Post
- 15 PSI Parenting Stress Index Child Domain scores [from Misri, 2006] Pre
- 16 PSI Parenting Stress Index Child Domain scores [from Misri, 2006] Post
- Note: For measures 11-16, for pretest, use Means from graphs, and SD from table 1. For post test, not significant, #0603.

Timing of Assessment:

- 1. pre (baseline)
- 2. post (final)

PPD women with anxiety, RA

Comparison:

1. Paroxetine vs. Paroxetine plus Cognitive Behavior Therapy Measures:

1 - HAM-D - Hamilton Rating Scale for Depression - Pre

2 - HAM-A - Hamilton Rating Scale for Anxiety - Pre

- 3 EPDS Edinburgh Postnatal Depression Scale Pre
- 4 YBOCS Yale-Brown Obsessive Compulsive Scale Pre
- 5 CGI Severity of Illness Pre
- 6 HAM-D Hamilton Rating Scale for Depression Post
- 7 HAM-A Hamilton Rating Scale for Anxiety Post
- 8 EPDS Edinburgh Postnatal Depression Scale Post
- 9 YBOCS Yale-Brown Obsessive Compulsive Scale Post
- 10 CGI CGI Severity of Illness Post

Timing of Assessment:

- 3. pre (baseline)
- 4. post (final)
- 34. Daley, A. J., Winter, H., Grimmett, C., McGuinness, M., McManus, R., & MacArthur, C. (2008). Feasibility of an exercise intervention for women with postnatal depression: A pilot randomised controlled trial. *British Journal of General Practice*, 58, 178-183. doi: 10.3399/bjgp08X277195.
- PPD women, RA

Comparison:

1. Exercise vs. Treatment as Usual (TAU)

Measures:

1 - Godin Leisure-Time Exercise Questionnaire - mild intensity exercise - Pre

- 2 Godin Leisure-Time Exercise Questionnaire moderate intensity exercise Pre
- 3 Godin Leisure-Time Exercise Questionnaire vigorous intensity exercise Pre
- 4- Self-efficacy for Exercise Questionnaire Pre
- 5 EPDS Edinburgh Postnatal Depression Scale Pre
- 6 Godin Leisure-Time Exercise Questionnaire mild intensity exercise Post
- 7 Godin Leisure-Time Exercise Questionnaire moderate intensity exercise Post
- 8 Godin Leisure-Time Exercise Questionnaire vigorous intensity exercise Post
- 9 Self-efficacy for Exercise Questionnaire Post
- 10 EPDS Edinburgh Postnatal Depression Scale Post

Timing of Assessment:

1. pre

2. post

Note: About 57% of women were taking antidepressants, and 39% were receiving psychological support.

35. Freeman, M. P., Davis, M., Sinha, P., Wisner, K. L., Hibbeln, J. R., & Gelenberg, A. J. (2008). Omega-3 fatty acids and supportive psychotherapy for perinatal depression: A randomized placebo-controlled study. *Journal of Affective Disorders*, *110*, 142-8. doi: 10.1016/j.jad.2007.12.228.

37. Freeman, M. P., & Davis, M. F. (2010). Supportive psychotherapy for perinatal depression: preliminary data for adherence and response. Depression and anxiety, 27(1). 39-45. doi:10.1002/da.205.

Note: Not a psychotherapy study, drug portion of study was reported in a 2008 study. Note: Results are reported, however unsure if the groups were randomly assigned by status or not.

## Comparisons

1 - Omega plus Supportive therapy vs. Placebo plus Supportive Therapy Measures

- 1 HAM-D Hamilton Rating Scale for Depression Pre
- 2 EPDS Edinburgh Postnatal Depression Scale Pre
- 3 HAM-D Hamilton Rating Scale for Depression Post
- 4 EPDS Edinburgh Postnatal Depression Scale Post
- Timing of Assessment
  - 1 Pre
  - 2 Post

Note: For attrition, used stats from g. 146 to calculate.

37. Sharp, D. J., Chew-graham, C. A., Tylee, A., Lewis, G., Howard, L., Anderson, I., et al. (2010). A pragmatic randomized controlled trial to compare antidepressants with a community-based psychosocial intervention for the treatment of women with postnatal depression: The respond trial. *Health Technology Assessment*, 14(43), iii - ix, 1-181.

## RA

comparison:

1 - SSRI vs. Non-Directive Counseling [clients who felt that nondirective was not working, was allowed to try SSRI]

measures:

- 1 EPDS Edinburgh Postnatal Depression Scale Pre
- 2 CIS- R Pre
- 3 Short Form Health Survey -12 mental component Pre
- 4 Short Form Health Survey -12 physical component Pre
- 5 EuroQol-5D (EQ-5D, measures health outcome, utility) Pre
- 6 EuroQol-5D (EQ-5D, measures health outcome, VAS) Pre
- 7 Maternal adjustment and maternal attitudes (MAMA) Pre
- 8 GRIMS The Golombok Rust Inventory of Marital State (marital discord) Pre
- 9 EPDS Edinburgh Postnatal Depression Scale Post
- 10 Short Form Health Survey -12 mental component- Post
- 11 Short Form Health Survey -12 physical component Post
- 12 EuroQol-5D (EQ-5D, measures health outcome, utility) Post
- 13 EuroQol-5D (EQ-5D, measures health outcome, VAS) Post
- 14 Maternal adjustment and maternal attitudes (MAMA) Post
- 15 GRIMS The Golombok Rust Inventory of Marital State (marital discord) Post

- 4 EPDS Edinburgh Postnatal Depression Scale FU
- 6 Short Form Health Survey -12 mental component- FU
- 8 Short Form Health Survey -12 physical component FU
- 10 EuroQol-5D (EQ-5D, measures health outcome, utility) FU
- 12 EuroQol-5D (EQ-5D, measures health outcome, VAS) FU
- 14 Maternal adjustment and maternal attitudes (MAMA) FU
- 16 GRIMS The Golombok Rust Inventory of Marital State (marital discord) FU

timing of assessment:

1 - pre

2 - post: 4 weeks

3 - FU: 18 weeks

NOTE; Only used data up to 4 weeks because it was a two-arm randomized trial.

## ALL Not Randomized Studies

## **Therapy VS Therapy**

38. Alder, E., & Truman, J. (2002). Counseling for postnatal depression in the voluntary sector. *Psychology and Psychotherapy*, 75, 207-20. Retrieved from <u>http://www.ncbi.nlm.nih.gov/pubmed/12396765</u>.

## **Treatment vs Treatment**

Comparison:

1. Individual Therapy (psychodynamic principles) vs. Group Therapy (gestalt, psychodynamic principles, or art therapy) - found on pg 210

Measures:

- 1 EPDS Edinburgh Postnatal Depression Scale Pre
- 2 GRIMS The Golombok Rust Inventory of Marital State- Pre
- 3 PSE Parenting self-efficacy Pre
- 4 PSI Parenting Stress Index Pre
- 5 EPDS Edinburgh Postnatal Depression Scale Post
- 6 GRIMS The Golombok Rust Inventory of Marital State Post
- 7 PSE Parenting self-efficacy Post
- 8 PSI Parenting Stress Index Post

Timing of Assessment:

- 1. pre
- 2. FU (6 months)

Note: median scores, use Mann-Whitney U-test as p-values. Also 19 patient were also taking anti depressants (pg. 217)

 Ali, N. S., Ali, B. S., Azam, I. S., & Khuwaja, A. K. (2010). Effectiveness of counseling for anxiety and depression in mothers of children ages 0-30 months by community workers in Karachi, Pakistan: A quasi experimental study. *BMC Psychiatry*, 10(57), 1-9. doi: 10.1186/1471-244X-10-57.

Comparison:

1. Counseling vs. Control

Measures:

1 - AKUADS - Aga Khan University Anxiety and Depression Scale – Pre 2 - AKUADS - Aga Khan University Anxiety and Depression Scale - Post Timing of Assessment:

- 1. pre (when identified)
- 2. post (after 8th week)
- 40. Boath, E., Cox, J., Lewis, M., Jones, P., & Pryce, A. (1999). When the cradle falls: The treatment of postnatal depression in a psychiatric day hospital compared with routine primary care. *Journal of Affective Disorders*, *53*, 143-51. Retrieved from http://www.ncbi.nlm.nih.gov/pubmed/10360409.

Comparison:

1. Specialized psychiatric day hospital vs. Routine Primary Care

Measures:

- 1 EPDS Edinburgh Postnatal Depression Scale Pre
- 2 CIS Clinical Interview Schedule Pre
- 3 Anxiety Subscale of the Hospital Anxiety and Depression Scale Pre
- 4 DAS Dyadic Adjustment Scale Pre
- 5 WLFLQ-M Work Leisure and Family Life Questionnaire-Modified Pre
- 6 EPDS Edinburgh Postnatal Depression Scale Post
- 7 CIS Clinical Interview Schedule Post
- 8 Anxiety Subscale of the Hospital Anxiety and Depression Scale Post
- 9 DAS Dyadic Adjustment Scale Post
- 10 WLFLQ-M Work Leisure and Family Life Questionnaire-Modified Post

Timing of Assessment:

- 1. pre
- 2. post (6 months)

Note: make a note of meds use for both groups, pg. 146

 Butler, J., & Leonard, B. E. (1986). Post-partum depression and the effect of nomifensine treatment. *International Clinical Psychopharmacology*, 1, 244-252. doi: 10.1097/00004850-198607000-00007.

PPD women, not RA

Comparison:

1. Nomifensine vs. Control (Nondepressed)

Measures:

1 - HRSD - Hamilton Rating Scale for Depression - Post

Assessment:

- 1. Pre
- 2. Post

2. Chabrol, H. (2002) Prevention and treatment of post-partum depression: A controlled randomized study on women at risk. *Psychological Medicine*, *32*, 1039-47.

PPD, NONRA [use second part of study] b/c the prevention part is RA, but the PPD intervention is selected from the given groups and is NONR. Comparison:

**23**. Home visit Intervention vs. Control Measures:

1 - BDI - Beck Depression Inventory - Pre

2 - BDI - Beck Depression Inventory - Post

3 - HRSD - 17-item Hamilton Rating Scale for Depression - Pre

4 - HRSD - 17-item Hamilton Rating Scale for Depression - Post

5 - EPDS - Edinburgh Postnatal Depression Scale - Pre

6 - EPDS - Edinburgh Postnatal Depression Scale - Post

Timing of assessment:

9. pre

10. post

Note: received a prevention intervention before coming to this study

42. Clark, R., Tluczek, A., & Brown, R. (2008). A mother-infant therapy group model for postpartum depression. *Infant Mental Health Journal*, *29*(5), 514-536. doi: 10.1002/imhj.

nonRA, PPD

Comparison:

1. Mother-infant therapy group (similar to IPT) vs. Control (wait list group)

Measures:

- 1 BDI Beck Depression Inventory Post
- 2 PSI Child Adaptability Post
- 3 PSI Child Acceptability Post
- 4 PSI Child Demandingness Post
- 5 PSI Child Mood Post
- 6 PSI Child Distractibility/Hyperactivity Post
- 7 PSI Child Reinforces Post
- 8 PSI Child Domain Total Post
- 9 PSI Parent Depression Post
- 10 PSI Parent Attachment Post
- 11 PSI Parent Restriced Role Post
- 12 PSI Parent Sense of Competence Post
- 13 PSI Parent Social Isolation Post
- 14 PSI Spousal Relationship Post
- 15 PSI Parent Health Post
- 16 PSI Parent Life Stress Post
- 17 PSI Parent Domain Total Post
- 18 PSI Total Stress Post
- 19 PCERA Parent-Child Early Relational Assessment Factor 1 Post
- 20 PCERA- factor 2 Post
- 21 PCERA- factor 3 Post
- 22 PCERA- factor 4 Post
- 23 PCERA- factor 5 Post
- 24 PCERA- factor 6 Post

- 25 PCERA- factor 7 Post
- 26 PCERA- factor 8 Post
- 27 Mental Development Index of the Bayley Scales (assessed infant cognitive development) -Post

Timing of Assessment:

- 1. post (pg. 529, using p, since M/SD is marginal)
- Glavin, K., Smith, L., Sørum, R., & Ellefsen, B. (2010). Supportive counselling by public health nurses for women with postpartum depression. *Journal of Advanced Nursing*, 66(6), 1317-27. doi: 10.1111/j.1365-2648.2010.05263.x.

Non RA, PPD women

comparison:

1 - Nurse Counseling vs. Treatment as Usual

Measures:

- 1 EPDS Edinburgh Postnatal Depression Scale Pre
- 2 EPDS Edinburgh Postnatal Depression Scale Post
- 3 EPDS Edinburgh Postnatal Depression Scale FU 6 mon
- 4 EPDS Edinburgh Postnatal Depression Scale FU 12 mon
- 5 PSI Child Adaptability FU 12 mon
- 6 PSI Child Acceptability FU 12 mon
- 7 PSI Child Demandingness FU 12 mon
- 8 PSI Child Mood FU 12 mon
- 9 PSI Child Distractibility/Hyperactivity FU 12 mon
- 10 PSI Reinforces Child FU 12 mon
- 11 PSI Child Domain Total FU 12 mon
- 12 PSI Parent Depression FU 12 mon
- 13 PSI Parent Attachment FU 12 mon
- 14 PSI Parent Restriced Role FU 12 mon
- 15 PSI Parent Sense of Competence FU 12 mon
- 16 PSI Parent Social Isolation FU 12 mon
- 17 PSI Spousal Relationship FU 12 mon
- 18 PSI Parent Health FU 12 mon
- 19 PSI Total Stress FU 12 mon
- 20 PSI Parent Life Stress FU 12 mon
- 21- PSI Parent Domain Total FU 12 mon

Timing of Assessment:

- 1 Pre : baseline
- 2 Post: 3 months
- 3 FU: 6 months
- 3 FU: 12 months

Note: for measures 1-3 use CI to calculate SD with excel sheet. For measure 4, use p-value. For remaining measure, use table 3.

## Therapy VS Meds

47. Highet, N., & Drummond, P. (2003). A comparative evaluation of community treatments for post-partum depression: Implications for treatment and management practices. *The Australian and New Zealand Journal of Psychiatry*, 38, 212-8. doi: 10.1111/j.1440-1614.2004.01342.x.

Non RA, PPD

1 - Treatment (CBT, support counseling, medications) vs. wait-list control

Measures:

1 - EPDS - Edinburgh Postnatal Depression Scale - Post

- 2 State Trait Anxiety Inventory Post
- 3 GHQ General Health Questionnaire Post

Timing of Assessment:

2 - post

Note: pg. 214, "half of subjects were already taking antidepressants medication". Results did not specify how many clients were in each specific condition without overlapping it with other conditions. Since results are confusing, was only able to product post-test results comparing any-type of tx to wait list. Use p-values on pg. 214.

 Pearlstein, T. B., Zlotnick, C., Battle, C. L., Stuart, S., O'Hara, M. W., Price, A. B., et al. (2006). Patient choice of treatment for postpartum depression: A pilot study. *Archives of Women's Mental Health*, *9*, 303-8. doi: 10.1007/s00737-006-0145-9.

## Comparison:

- 1. Interpersonal Psychotherapy (IPT) vs. Sertaline (12 weeks)
- 2. Interpersonal Psychotherapy (IPT) vs. Interpersonal Psychotherapy (IPT) plus Sertraline
- 3. Sertaline vs. Interpersonal Psychotherapy (IPT) plus Sertraline

## Measures:

- 1 HRSD Hamilton Rating Scale for Depression Pre
- 2 BDI Beck Depression Inventory Pre
- 3 EPDS Edinburgh Postnatal Depression Scale Pre
- 4 HRSD Hamilton Rating Scale for Depression Post
- 5 BDI Beck Depression Inventory Post
- 6 EPDS Edinburgh Postnatal Depression Scale Post

Timing of Assessment:

- 1. pre
- 2. post

98

# ALL Pre and Post Studies

\*\*make a separate ES file for pre/post ES i.e. "Sarah 2 pre-post" When calculating FU ES, you compare FU with pre M and SD.

**Therapy VS Therapy** 

49. Ahokas, A., Kaukoranta, J., Wahlbeck, K., & Aito, M. (2001). Estrogen deficiency in severe postpartum depression: successful treatment with sublingual physiologic 17beta-estradiol: A preliminary study. *The Journal of Clinical Psychiatry*, 62(5), 332-6. Retrieved from http://www.ncbi.nlm.nih.gov/pubmed/11411813.

Treatment:

1 - 17beta-estradiol

Measures:

1 - MADRS - Montgomery-Asberg Depression Rating Scale - Post

Timing of Assessment:

1. pre & post (8 weeks)

- 50. Ammerman, R. T., Putnam, F. W., Stevens, J., Holleb, L. J., Novak, A. L., & Ginkel, J. B. V. (2005). In-home cognitive-behavior therapy for depression : An adapted treatment for firsttime mothers in home visitation. *Best Practices in Mental Health*, 1(1), 1-15.
- Treatment: In-Home Cognitive-Behavior Therapy

Measures:

- 1 PRIME-MD Primary Care Evaluation of Mental Disorders Post
- 2 BDI Beck Depression Inventory Post
- 3 MAQ Maternal Attitudes Questionnaire Post

Timing of Assessment:

1. pre & post (calculate: post-pre)

Note. Pg. 8, there are 2 pregnant mothers in the study.

51. Craig, E., Judd, F. Hodgins, G. (2005). Therapeutic group programme for women with postnatal depression in rural Victoria: A pilot study. *Austrialian Psychiatry 13*,(3), 291-295. doi:10.1016/0005-7967(94)00070-Z.
PPD Women, pre-post
Treatment:

9-week cognitive-behavioral group

Measures

- 1 EPDS Edinburgh Postnatal Depression Scale Post
- 2 HADS-A Post
- 3 HADS-D Post
- 4 EPDS Edinburgh Postnatal Depression Scale FU 6 wk
- 5 HADS-A FU 6 wk
- 6 HADS-D FU 6 wk
- 7 EPDS Edinburgh Postnatal Depression Scale FU 3 mon
- 8 HADS-A FU 3 mon
- 9 HADS-D FU 3 mon

Timing of Assessment

- 1. pre & post
- **2.**FU 6 week
  - 2. FU- 3 mon

 Kurzweil, S. (2008). Relational-developmental therapy group for postnatal depression. *International Journal of Group Psychotherapy*, 58(1), 17-34. doi: 10.1521/ijgp.2008.58.1.17.

Treatment:

1 - relational developmental therapy group (psychodynamic therapy)

Measures:

1 - GAS - Global Assessment Scale- Functioning - Post

Timing of Assessment:

- 1. pre & post (calculate: post-pre)
- 53. Moris, J. (1987). Group psychotherapy for prolonged postnatal depression. *British Journal of Medical Psychology*, 60, 279-81.

Treatment:

1 - group therapy

Measures:

1 - BDI - Beck Depression Inventory - Post

Timing of Assessment:

- 1. Pre & Post (calculate: post-pre)
- 54. Muzik, M., Rosenblum, K. L., D, P., & Lenz, G. (2001). Interpersonal psychotherapy adapted for the group setting in the treatment of postpartum depression. *Journal of Psychotherapy Practical Research*, *10*(2), 124 31.
- Treatment:
  - 1 IPT group

Measures:

- 1 EPDS Edinburgh Postnatal Depression Scale Post
- 2 HRSD 21-item Hamilton Rating Scale for Depression Post
- 3 DAS Dyadic Adjustment Scale Post
- 4 IIP Inventory of Interpersonal Problems Post
- 5 EPDS Edinburgh Postnatal Depression Scale FU
- 6 HRSD 21-item Hamilton Rating Scale for Depression FU
- 7 DAS Dyadic Adjustment Scale FU
- 8 IIP Inventory of Interpersonal Problems FU

Timing of Assessment:

- 1. Pre & post
- 2. FU 6 months (pg. 127, figure FU from baseline using p-value)
- 55. Reay, R., Fisher, Y., Robertson, M., Adams, E., Owen, C., & Kumar, R. (2006). Group interpersonal psychotherapy for postnatal depression: A pilot study. *Archives of Women's Mental Health*, 9, 31-9. doi: 10.1007/s00737-005-0104-x.

Treatment:

1 - IPT group Measures:

- 1 BDI Beck Depression Inventory Post
- 2 EPDS Edinburgh Postnatal Depression Scale Post
- 3 SAS Social Adjustment Scale Post
- 4 BDI Beck Depression Inventory FU
- 5 EPDS Edinburgh Postnatal Depression Scale FU
- 6 SAS Social Adjustment Scale FU

Timing of Assessment:

- 1. Pre & post (8 weeks)
- 2. FU (3 months)

Note: 66.6% were on medications, pg. 35

56.Stuart, S. & O'Hara, M. (1995). Treatment of postpartum depression with interpersonal psychotherapy. *Archives of General Psychiatry*, *52*(1), 75-6.

Treatment:

1 - modified IPT

Measures:

- 1 HRSD Hamilton Rating Scale for Depression Post
- 2 BDI Beck Depression Inventory Post
- 3 EPDS Edinburgh Postnatal Depression Scale Post
- 4 SAS- Social Adjustment Scale total Post
- 5 SAS- Social Adjustment Scale marital Post

Timing of Assessment:

1. pre (intake) & post (termination, 12 weeks)

## Meds VS Meds

57. Nonacs, R. M., Soares, C. N., Viguera, A. C., Pearson, K., Poitras, J. R., & Cohen, L. S. (2005). Bupropion SR for the treatment of postpartum depression: A pilot study. *The International Journal of Neuropsychopharmacology*, 8(3), 445-9. doi: 10.1017/S1461145705005079.

Treatment:

1 - Bupropion SR

Measures:

1 - HAM-D - Hamilton Depression Rating Scale - Post

2 - CGI - Clinical Global Improvement - Post

3 - Kellner Symptom Questionnaire Depression - Post

Timing of Assessment: 1. pre & post

Note: use p-values

 Stowe, Z. N., Casarella, J., Landry, J., & Nemeroff, C. B. (1995). Sertraline in the treatment of women with postpartum major depression. *Depression*, *3*, 49-55. doi: 10.1002/depr.3050030109.

Treatment:

1 - sertraline

Measures:

1 - SIGH-D - Structured interview guide for the Hamilton Depression Rating Scale for Depression - Post

Timing of Assessment:

pre & post

 Suri, R., Burt, V. K., Altshuler, L. L., Zuckerbrow-Miller, J., & Fairbanks, L. (2001). Fluvoxamine for postpartum depression. *American Journal of Psychiatry*, 158(10), 1739-1740. doi: 10.1176/appi.ajp.158.10.1739.

Treatment:

1 - Fluvoxamine

Measures:

1 - HRSD - 21-item Hamilton Rating Scale for Depression - Post

Timing of Assessment:

1. Pre & post (use p-values)

60. Suri, R., Burt, V. K., & Altshuler, L. L. (2005). Nefazodone for the treatment of postpartum depression. *Archives of Women's Mental Health*, 8(1), 55-6. doi: 10.1007/s00737-005-0071-2.

Treatment:

1 - Nefazodone

Measures:

- 1 HAM-A Hamilton Anxiety Rating Scale Post
- 2 HAM-D Hamilton Depression Rating Scale Post

Timing of Assessment:

1. pre & post (use p-values)

#### **Alternative**

 Garcia, K. S., Flynn, P., Pierce, K. J., & Caudle, M. (2010). Repetitive transcranial magnetic stimulation treats postpartum depression. *Brain Stimulation*, *3*, 36-41. Elsevier Inc. doi: 10.1016/j.brs.2009.06.001.

Treatment:

1 - Repetitive TMS

Measures:

- 1 HRSD 24-item Hamilton Rating Scale for Depression Post
- 2 EPDS Edinburgh Postnatal Depression Scale Post
- 3 IDS-SR Inventory of Depressive Symptomatology-Self-Report Post
- 4 CGI-S Clinical Global Impressions- Severity of Illness Post
- 5 HRSD 24-item Hamilton Rating Scale for Depression FU
- 6 EPDS Edinburgh Postnatal Depression Scale FU
- 7 IDS-SR Inventory of Depressive Symptomatology-Self-Report FU
- 8 CGI-S Clinical Global Impressions- Severity of Illness FU

Timing of Assessment:

1. pre & post (4 week)

2. FU (6 months)

Note: only study, will compute ES, but nothing to compare it with

63. Ugarriza, D. N., & Schmidt, L. (2006). Telecare for women with postpartum depression. *Journal of Psychosocial Nursing and Mental Health Services*, 44(1), 37-45. Retrieved from http://www.ncbi.nlm.nih.gov/pubmed/16475443.

Treatment:

1 - telecare by nursing students

Measures:

1 - BDI - Beck Depression Inventory - Post

Timing of Assessment:

1. Pre & post (after 10 weeks)

Appendix C

Measure Level Codes

## **Overall Measure ID #**

## 1. Depression

BDI - Beck Depression Inventory -7 CES-D - Center for Epidemiological Studies Depression Scale -19 CIS - Clinical Interview Schedule of Mental Health -24 DSM - 3 Criteria for Depressive Symptoms -39 EPDS - Edinburgh Postnatal Depression Scale -47 HADS-D-58 HAM-D - Hamilton Depression Rating Scale -60 HRSD - 17-item Hamilton Rating Scale for Depression -61 HRSD - 21-item Hamilton Rating Scale for Depression -62 HRSD - 24-item Hamilton Rating Scale for Depression -63 HRSD - Hamilton Rating Scale for Depression -64 IDS-SR - Inventory of Depressive Symptomatology-Self-Report -71 Kellner Symptom Questionnaire Depression -84 MADRS - Montgomery-Asberg Depression Rating Scale -85 PostPartum Adjustment Scale -117 POMS Depression (profile mood of states) -114 PRIME-MD Primary Care Evaluation of Mental Disorders -119 SIGH-D - Structured interview guide for the Hamilton Depression Rating Scale for Depression -155 SIGH-SAD - 29-item Structured Interview Guide for the Hamilton Depression Rating Scale-Seasonal Affective Disorder Version -156 148 - SCID - Structured Clinical Interview for DSM III Diagnosis

## 2. Anxiety

BAI - Beck Anxiety Inventory -6 HADS-A -57 HAM-A - Hamilton Rating Scale for Anxiety -59 Kellner Symptom Questionnaire Anxiety -83 SSAI - Spielberger State Anxiety Inventory - 169 State Trait Anxiety Inventory -175 State Trait Anxiety Inventory – State -190 State Trait Anxiety Inventory – Trait -191 State Anxiety Scale -172 WCCR - Ways of Coping Checklist Revised (cope w/ stress/anxiety) -178 YBOCS - Yale-Brown Obsessive Compulsive Scale -180/ 181 WLFLQ-M - Work Leisure and Family Life Questionnaire-Modified (adjustment to the baby) -179

## 3. Depression and Anxiety/ Mood

AKUADS - Aga Khan University Anxiety and Depression Scale -2 Anxiety Subscale of the Hospital Anxiety and Depression Scale -3 DASS - Depression Anxiety Stress Scale -27 Goldberg's standardized psychiatric interview (measures anxiety, depression, irritability, etc) -54 Kellner Symptom Questionnaire -82 POMS - Profile of Mood State -112 POMS confusion (profile of mood states) -113 POMS fatigue -115 POMS tension - Profile of Mood States -116 Rosenberg Self-esteem Scale (SES) -196 SEI - Self - Esteem Inventory -149 CORE-OM - well-being (similar to SCL-90, measures sx distress) -185 CORE-OM – risk -186 CORE-OM – symptoms -187 CORE-OM - functioning -188 Quality of Life psychological -206 146 - SADS - Schedule for Affective Disorders and Schizophrenia

## <u> 4. Physiological / Health</u>

EQ-5D Utility -202 EQ-5D VAS -203 GHO - General Health Questionnaire, partner report -49 GHQ-12 - General Health Questionnaire -50 Godin Leisure-Time Exercise Questionnaire - mild intensity exercise -51 Godin Leisure-Time Exercise Questionnaire - moderate intensity exercise -52 Godin Leisure-Time Exercise Questionnaire - vigorous intensity exercise -53 MFI-20 - Multidimensional Fatigue inventory - Physical Fatigue -91 MFI-20 General Fatigue -92 MFI-20 Mental Fatigue -93 MFI-20 Reduced Activity -94 MFI-20 Reduced Motivation -95 PSS - Perceived Stress Scale -140 Self-efficacy for Exercise Questionnaire -150 SF-6D -184 /201 SF-12 – PCS, Physical Component Summary -182 /199 SF-12 – MCS, Mental Component Summary -183 / 200 SF-36 short form- emotional role -151 SF-36 short form- mental health -152 SF-36 short form- social function -153

SF-36 short form- vitality -154 VO2max - maximum volume of oxygen consumption -177 Quality of Life physical -205

#### 5. Parent-Child/ Maternal

Ainsworth Strange situation procedure (assessed infant attachment) -1 Attachment Story Completion Task, adapted version (attachment security to mother) -5 Attachment Q-sort (AQS) attachment security -4 Child Care Stress Checklist -197 DASS - Depression Anxiety Stress Scale -27 DMC - Dyadic Mutuality Code -38 Emotional Availability Scales (EAS) -maternal sensitivity -45 Emotional Availability Scales (EAS) -maternal structuring -46 Emotional Availability Scales (EAS) -maternal nonintrusiveness -44 Emotional Availability Scales (EAS) -maternal nonhostility -43 Emotional Availability Scales (EAS) -child responsiveness -42 Emotional Availability Scales (EAS) -child involvement -41 ICQ - Infant Characteristics Questionnaire -65 ICQ - Maternal Sensitivity in Interaction -68 ICO - Infant Performance in Interaction -67 ICQ - Overall Interaction -69 MAI - Maternal Attachment Inventory -86 Maternal Adjustment and Maternal Attitudes (MAMA) -204 MAQ - Maternal Attitudes Questionnaire -87 Maternal management problems checklist -88 PBI - Parental Bonding Instrument -101 PCERA - Parent Child Early Relational Assessment - Factor 1 -102 PCERA- factor 2 -103 PCERA- factor 3 -104 PCERA- factor 4 -105 PCERA- factor 5 -106 PCERA- factor 6 -107 PCERA- factor 7 -108 PCERA- factor 8 -109 PSE - Parenting self-efficacy -120 PSI - Parent Attachment -128 PSI - Parent Depression-129 PSI - Parent Domain Total -130 PSI - Parent Health -131 PSI - Parent Life Stress -132 PSI - Parent Restricted Role -133 PSI - Parent Sense of Competence -134 PSI - Parent Social Isolation -135 PSI – Parenting Distress -192

PSI - Parenting Stress Index -136 PSI-PCDI (Parent-Child Dysfunctional Interaction) -193 PSI - Child Acceptability-121 PSI - Child Adaptability -122 PSI - Child Demandingness-123 PSI - Child Distractibility/Hyperactivity -124 PSI - Child Domain Total -125 PSI - Child Mood -126 PSI - Child Reinforces-127 PSI - Difficult Child-194 PSI - Total Stress-195, 139 PSI - Parenting Stress Index - Total child score -137 Quality of Maternal Interactive behavior -142

#### <u>6. Marital</u>

DAS - Dyadic (Marital) Adjustment Scale -25 DAS - Dyadic (Marital) Adjustment Scale , partner report -26 GRIMS - The Golombok Rust Inventory of Marital State -56 PSI - Spousal Relationship -138 SAS- Social Adjustment Scale (Marital) -147 /210 SPQ Marriage -165

#### 7. Infant Development

Behavior Observation Scale - state -13 Behavior Observation Scale - affect -9 Behavior Observation Scale – activity -8 Behavior Observation Scale - vocalization -14 Behavior Observation Scale - anxiety -10 Behavior Observation Scale - cooperation -11 Behavior Observation Scale – fidgetiness -12 BSO - Behavioural Screening Ouestionnaire (infant emotional and behavioral problems) California Child Q-set (ego resiliency) -16 Caregiver-Teacher Report Form (C-TRF) teacher, internalising problem -18 Caregiver-Teacher Report Form (C-TRF) teacher, externalising problems -17 Child Behavior Checklist (CBCL/1.5-5)- mother rated, internalising problems-22 Child Behavior Checklist (CBCL/1.5-5)- mother rated, externalising problems-23 Infant Toddler Social and Emotional Assessment (ITSEA) externalizing-79 Infant Toddler Social and Emotional Assessment (ITSEA) internalizing-80 Infant Toddler Social and Emotional Assessment (ITSEA) dysregulation-78 Infant Toddler Social and Emotional Assessment (ITSEA) competence-77 McCarthy Scale of Children's abilities (child cognitive development)-88 /89 Mental Development Index of the Bayley Scales (assessed infant cognitive development) PBCL - Pre-school Behavioral Checklist (teacher report, child behavior problems)-100

Peabody Picture Vocabulary Test (verbal intelligence)-111 Preschool Social Behavior Questionnaire (PSBQ) (prosocial behaviour)-118 Puppet Interview (self-esteem)-141 Rutter A^2 Scale (assessed child behavior problems, parent report)-145 Stress Response Scale (school adjustment), teacher report-176

#### 8. Social/Adjustment

Duke– UNC Social Support Questionnaire-40 ISEL - Interpersonal Support Evaluation List-81 Post-partum Adjustment Scale -117 SAS - Social Adjustment Scale-147 SPS - Social Provisions Scale-168 SSI - Social Support Interview-171 UCLA Loneliness Scale-198 IIP - Inventory of Interpersonal Problems -72 Quality of Life social -207 Quality of Life environmental -208

#### 9. Global Scales

CGI - Clinical Global Improvement -20 CGI-S - Clinical Global Impressions - Severity of Illness -21 GAS - Global Assessment Scale- Functioning -48 Murray et al 1996a global rating scales using video tape -98 CORE-OM - total score -189 Quality of Life global -209